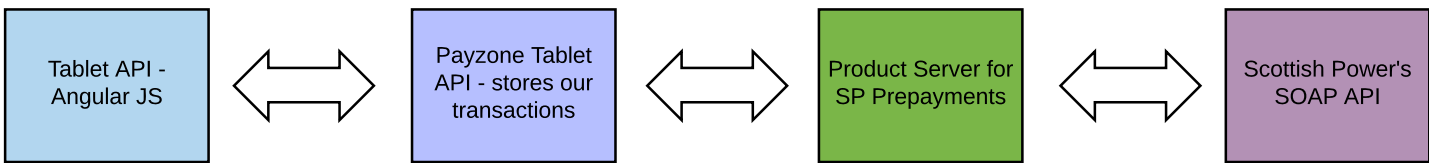


A plan for Payzone's testing and development of Scottish Power Prepayments and reversals

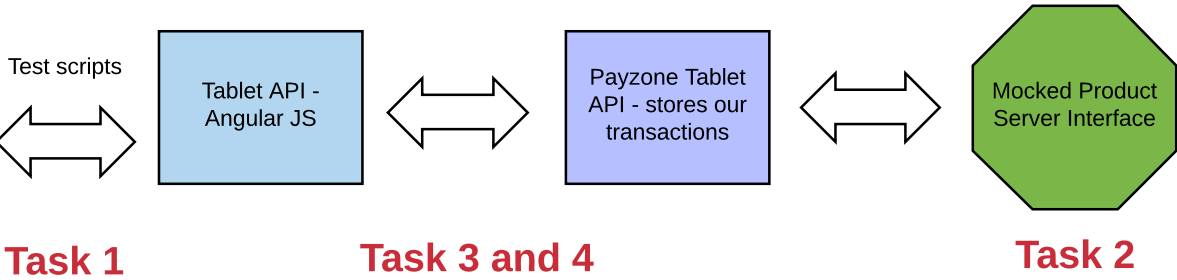
The task numbers in red show roughly where the work fits in

The four black boxes



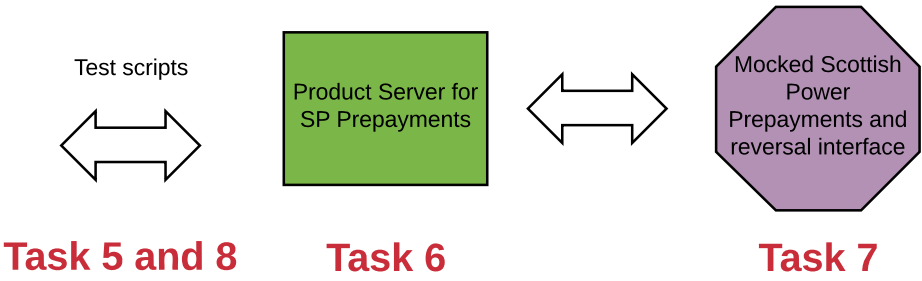
1. Test the Tablet and Tablet API against a mocked Product Server

After this step we can show how the merchant's user interface will look and behave



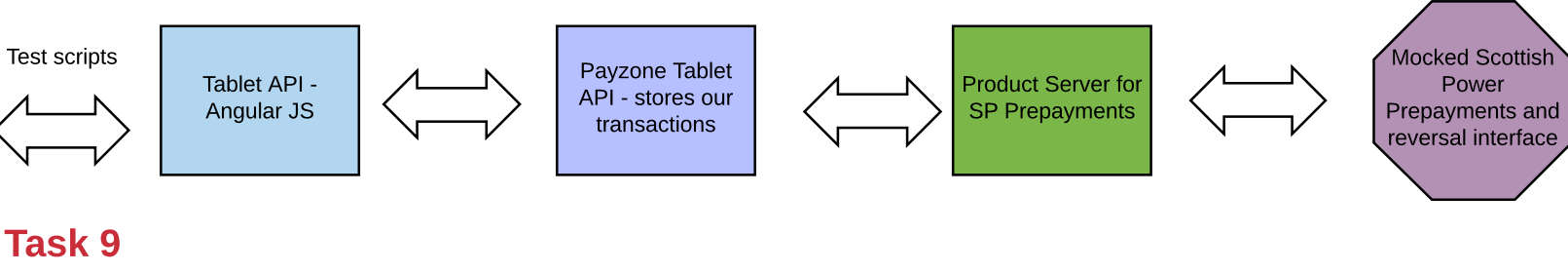
2. Test the product server with a mocked Scottish Power interface

The emphasis here is to be able to call and receive SOAP requests



3. Test the Tablet, Tablet API and Product Server with a mocked Scottish Power interface

After this step we will be ready to send and receive messages with the actual API



4. Test all with a real, test, Scottish Power interface

This stage will highlight any remaining incorrect assumptions and inconsistencies

