

Cucumber Report

Oct 30, 2023 1:05:35 AM

Start : Oct 30, 1:05:20.633 AM

End : Oct 30, 1:05:33.533 AM

Duration : 12.900 s

Features

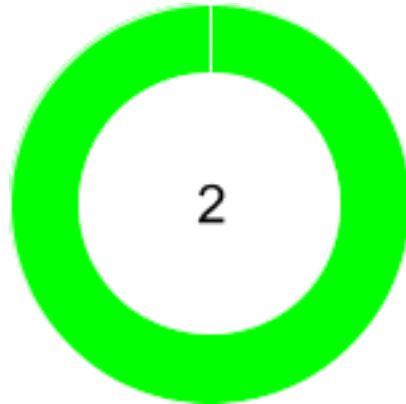
Scenarios

Steps

PASSED - 1
FAILED - 0
SKIPPED - 0

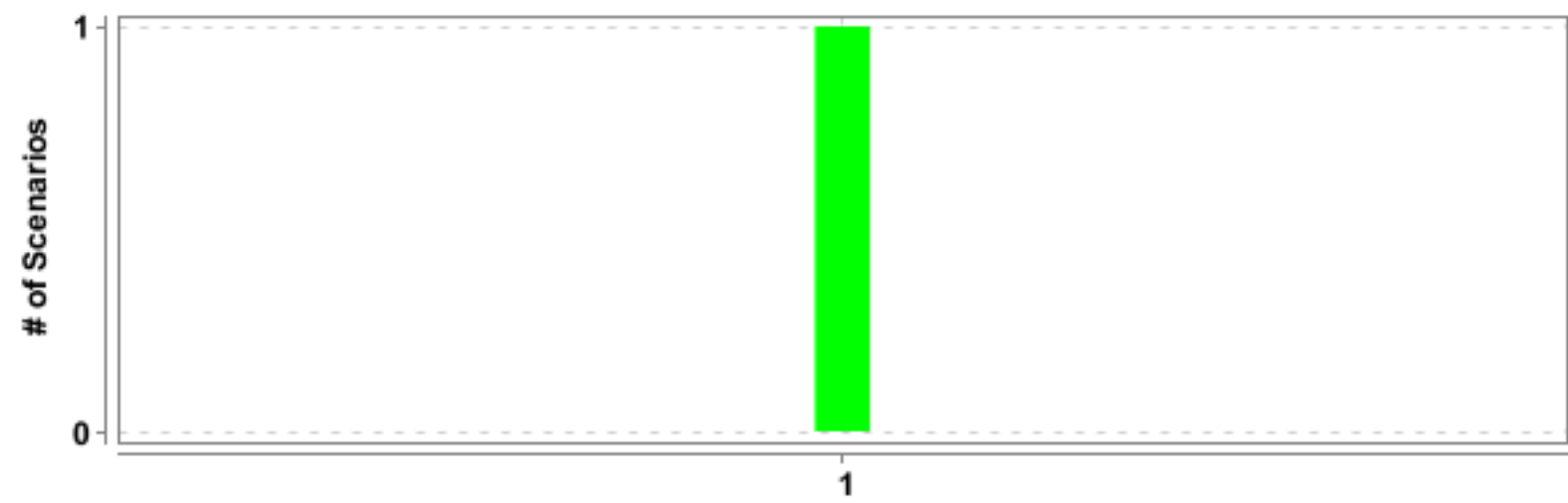
PASSED - 1
FAILED - 0
SKIPPED - 0

PASSED - 2
FAILED - 0
SKIPPED - 0

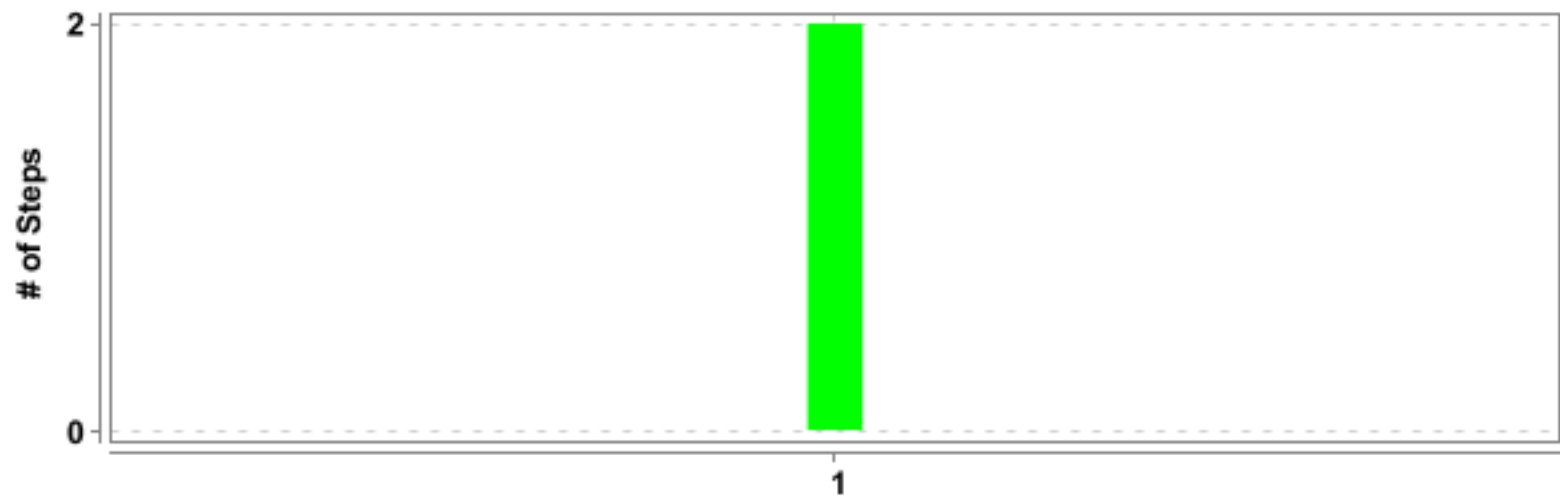


Feature		Scenario				Step			
Name	Duration	T	P	F	S	T	P	F	S
<u>Login</u>	12.900 s	1	1	0	0	2	2	0	0

Tag	Scenario				Feature			
Name	<i>T</i>	<i>P</i>	<i>F</i>	<i>S</i>	<i>T</i>	<i>P</i>	<i>F</i>	<i>S</i>
@Smoke	1	1	0	0	1	1	0	0
@Regression	1	1	0	0	1	1	0	0
@Login	1	1	0	0	1	1	0	0





#	Feature Name	T	P	F	S	Duration
1	Login	1	1	0	0	12.900 s

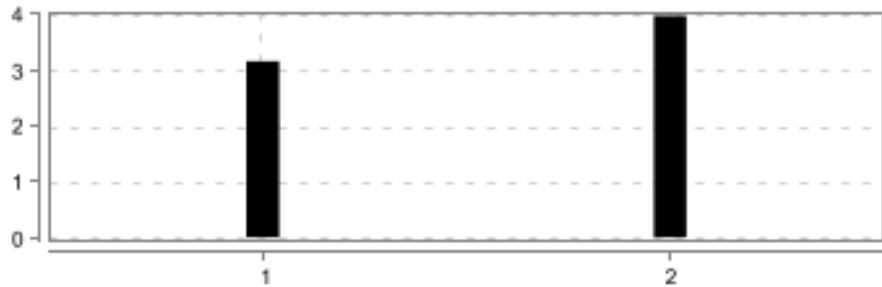



#	Feature Name	Scenario Name	T	P	F	S	Duration
1	Login	User attempts negative and positive login	2	2	0	0	12.897 s

Login

PASSED	DURATION - 12.900 s	Scenarios		Steps	
/ 1:05:20.633 AM // 1:05:33.533 AM /		Total - 1		Total - 2	
		Pass - 1		Pass - 2	
		Fail - 0		Fail - 0	
		Skip - 0		Skip - 0	

User attempts negative and positive login

<div>PASSED</div>	<div>DURATION - 12.897 s</div>	<div><table><thead><tr><th>Step</th><th>Duration (s)</th></tr></thead><tbody><tr><td>1</td><td>3.2</td></tr><tr><td>2</td><td>4.0</td></tr></tbody></table></div>	Step	Duration (s)	1	3.2	2	4.0	<div>Steps</div> <div>Total - 2</div> <div>Pass - 2</div> <div>Fail - 0</div> <div>Skip - 0</div>	<div></div>
Step	Duration (s)									
1	3.2									
2	4.0									
<div>/ 1:05:20.636 AM // 1:05:33.533 AM /</div>										
<div>Login</div>										
<div>@Smoke @Regression @Login</div>										

#	Step / Hook Details	Status	Duration
1	Given The user navigate to website	PASSED	3.158 s
2	When The user logs in with the data received from Excel	PASSED	3.968 s
	loginTest 4		