

HR

DASHBOARD

 Home

 Details



1470

Total Employees



882

60%

Total Male



588

40%

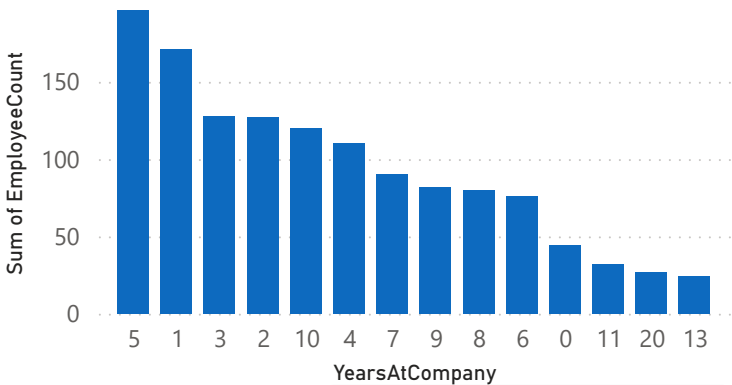
Total Female

72

4.9%

Due For Promotion

Service Years



Active Workers

1353

Retrenchment

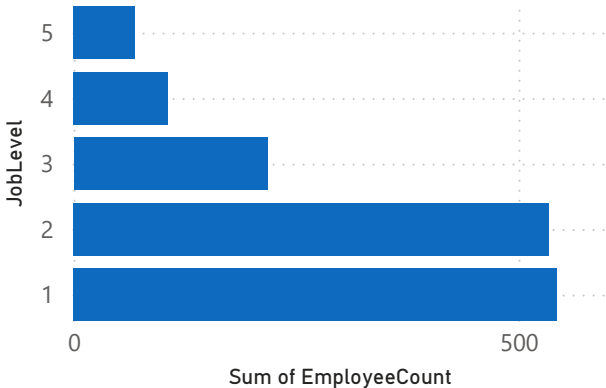
117

1398

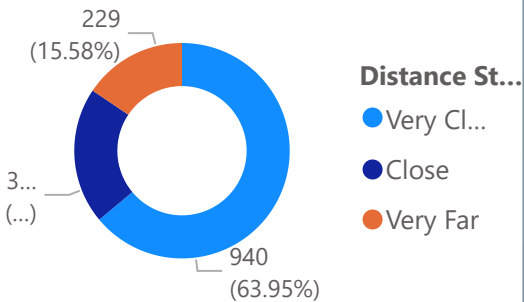
95%

Not Due For Promotion

Job Levels View



Distance



HR

DASHBOARD

Home

Details



Total Employees



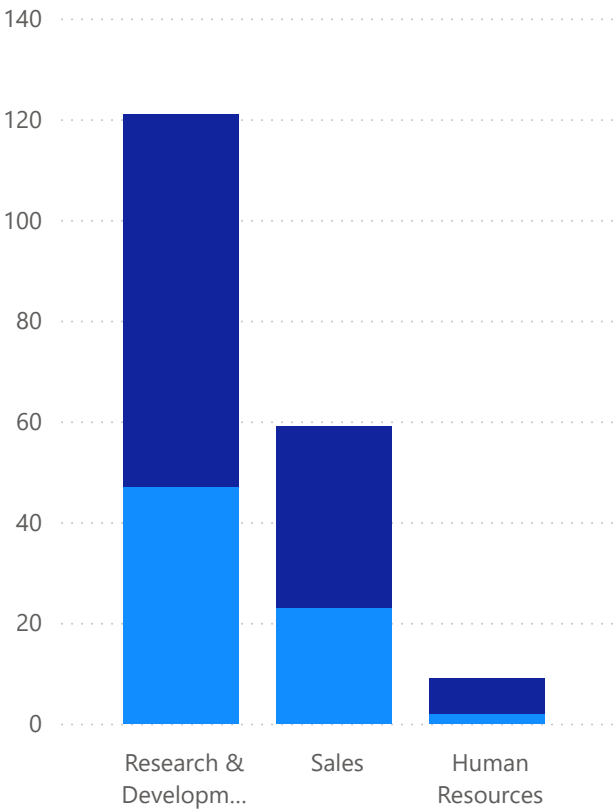
Total Male



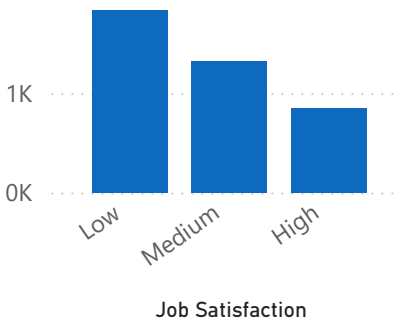
Total Female

Count of Due Promotions and Count of Due Retirements by Department

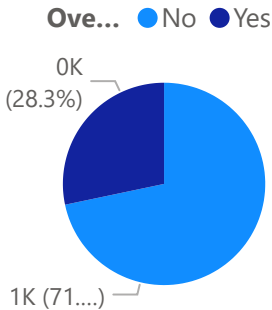
Count of Due Promotions    Count of Due Retirements



Job Satisfaction



Overtime



High Rating

84.6%

Low Rating

15.4%

JobRole	Sum of EmployeeCount	Count of Due Promotions	Count of Due Retirements
Healthcare Representative	131	16	13
Human Resources	52	1	1
Laboratory Technician	259	3	5
Manager	102	22	44
Manufacturing Director	145	4	9
Research Director	80	8	20
Research Scientist	292	3	5
Sales Executive	326	16	20
Sales Representative	83		
Total	1470	72	117