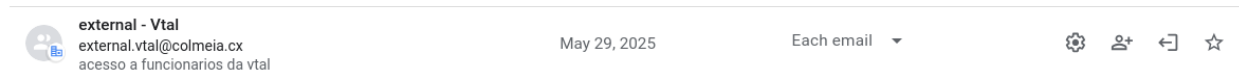


1 - Acesse o link

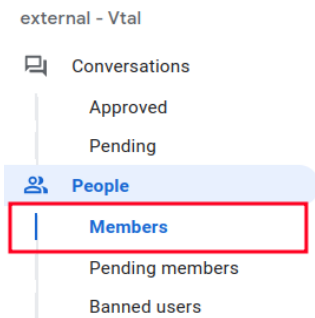
<https://groups.google.com/my-groups>

2- Seleccione o grupo


[external.vtal@colmeia.cx](mailto:external.vtal@colmeia.cx)










3- no menu a esquerda seleccione MEMBERS



4- Depois seleccione add members

☆ external - Vtal 8 members [Add members](#)  1 of 1 <

<input type="checkbox"/> Member	↑	Email/ID	Role	Join Date	Subscription	Posting ⓘ
	fabrici...@vtal.com External	fabricao.silva@vtal.com	Member ▾	May 22, 2025	Each em... ▾	Allowed ▾
	maverick.f...@vtal.c... External	maverick.ferreira.ext@vtal.com	Member ▾	May 22, 2025	Each em... ▾	Allowed ▾
	rafael...@vtal.com External	rafael.galvao@vtal.com	Owner ▾	May 22, 2025	Each em... ▾	Allowed ▾
	adriana...@vtal.com External	adriana.notini@vtal.com	Owner ▾	May 26, 2025	Each em... ▾	Allowed ▾
	jean.ro...@vtal.com External	jean.rotondaro@vtal.com	Owner ▾	May 22, 2025	Each em... ▾	Allowed ▾
	vanders...@vtal.com External	vanderson.silva@vtal.com	Member ▾	May 22, 2025	Each em... ▾	Allowed ▾
	ramon...@vtal.com External	ramon.pinho@vtal.com	Owner ▾	May 22, 2025	Each em... ▾	Allowed ▾

Obs: apenas

jean.rotondaro@vtal.com

rafael.galvao@vtal.com

ramon.pinho@vtal.com

[adriana.notini@vtal.com](mailto:adriana.notini@vtal.com)

Podem adicionar pessoas