

Retail Sales Performance Dashboard

Total Sales

\$2.30M

Total Sales

Total Profit

12.47%

Profit Margin

Total Profit

\$286.40K

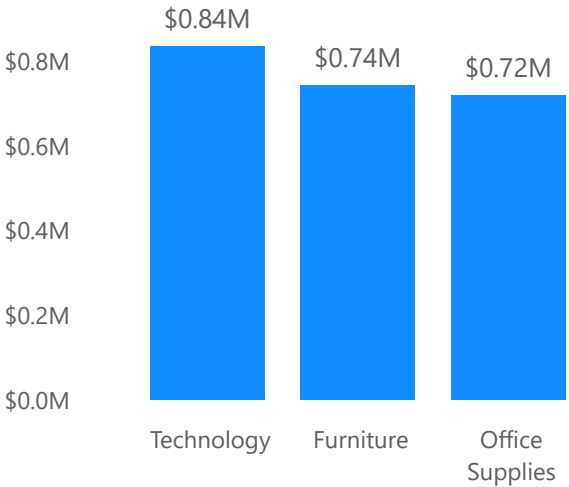
Total Profit

Average Shipping Days

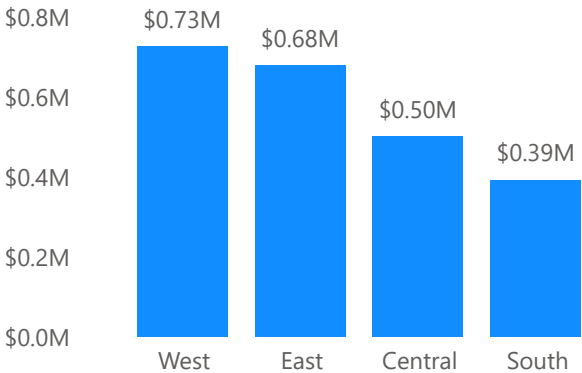
4

Average Shipping Days

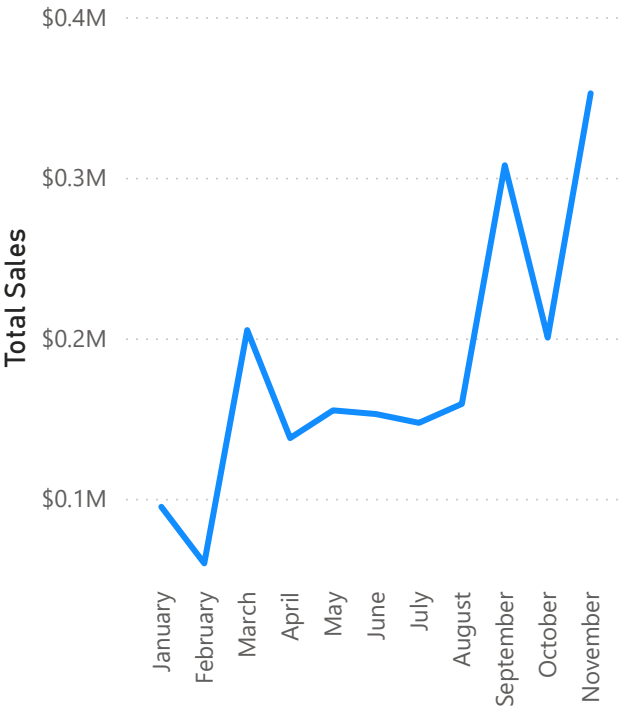
Sales by Category



Total Sales by Region



Sales Over Time



Filter by Region

- Region
- ☐ Central
 - ☐ East
 - ☐ South
 - ☐ West

Filter by Category

- Category
- ☐ Furniture
 - ☐ Office Supplies
 - ☐ Technology