



## Covid 19 : Analysis of the pandemic in India 2020

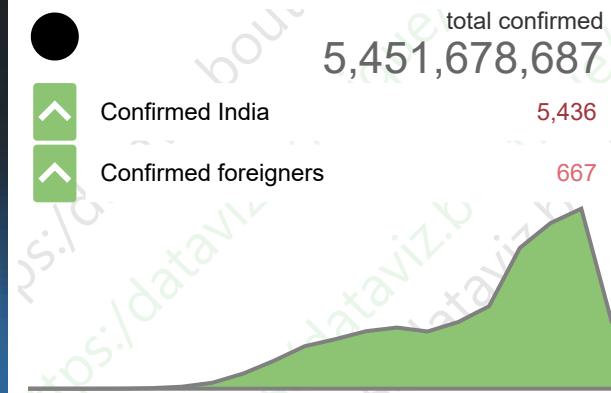
### Maharashtra

State with the highest confirmed cases

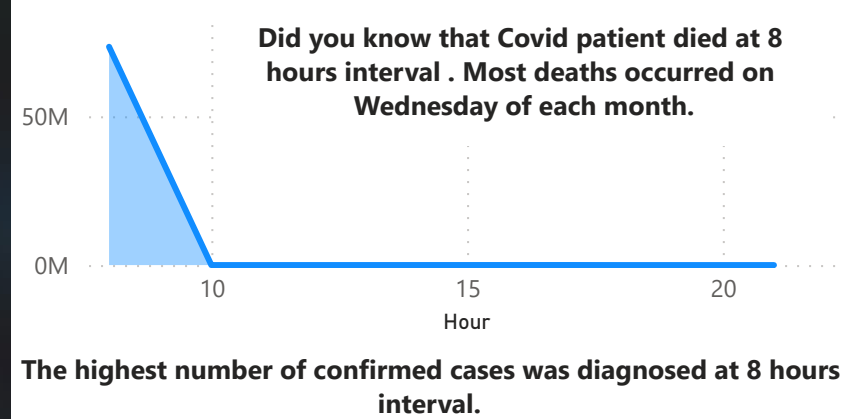
### Haryana

State with the highest confirmed foreigners

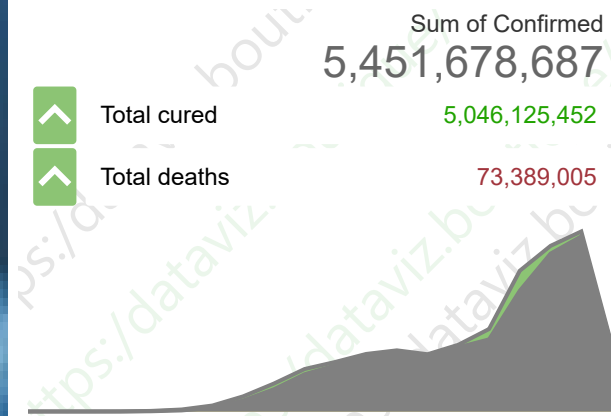
#### Total confirmed by month



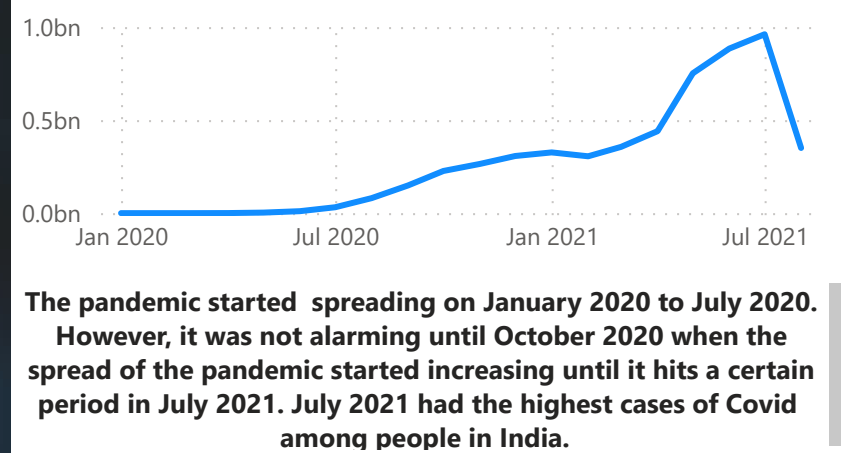
#### Occurrence of deaths by hour



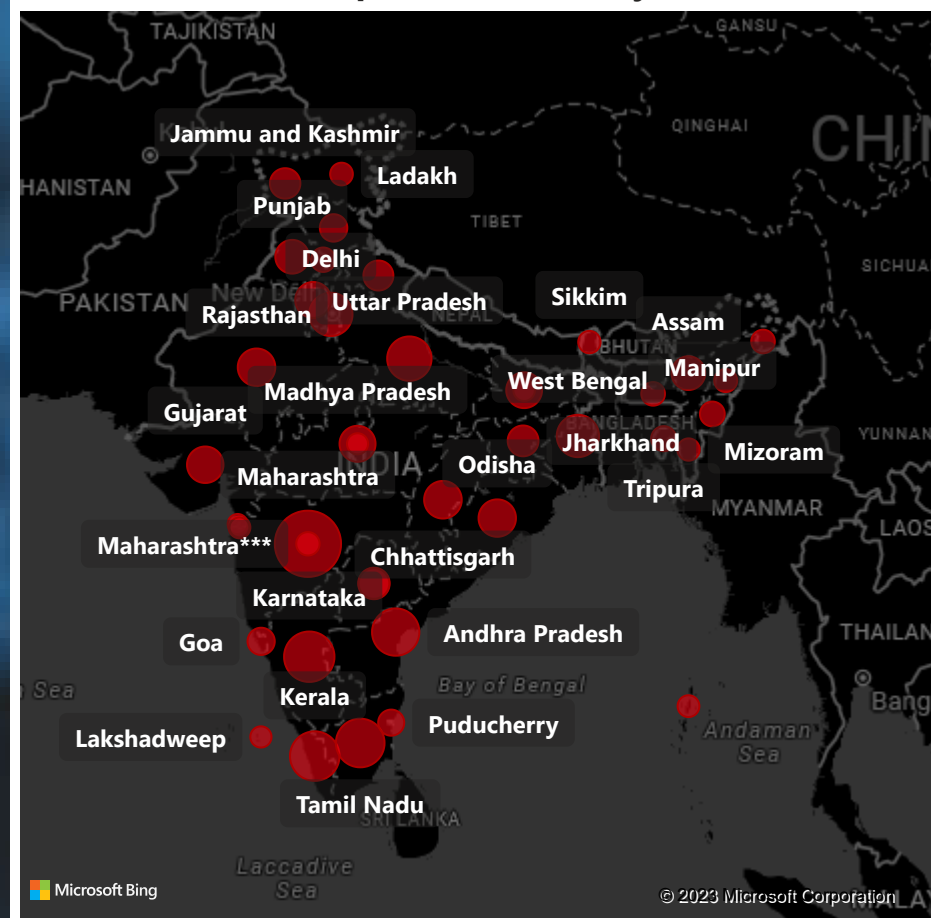
#### Total cured and deaths by month



#### Total Confirmed by months



#### Geospatial Covid Analysis



Majority of foreigners contracted the Covid disease from state of Haryana, in the month of March. 2021 had the highest confirmed and deaths recorded. 83m suffering from Covid were cured and majority is from Maharashtra territory.

Some Covid cases were not recorded in a particular state like Lakshadweep. Only two cases were seen at Dman&Dlu

## Covid Vaccine VS Testing details in all states

112bn

Doses Administered

89bn

First Dose Administered

23bn

Second Dose Administered

88bn

Samples taken

10M

Sites used for Vaccines doses

This is the result of doses administered by age group. Three types of vaccines were distributed to each state. Meanwhile, it is required that the doses should be received at two intervals. the first and second dose were administered to both male, female and transgender.

20M

Transgender

52bn

Female

60bn

Male

This is the result of the Covid test across all state. Before the test attempt, samples were taken to the lab.

#### Samples taken VS Outcome

State	Samples	Negative	Positive
Maharashtra	7334573816	383680847	96901583
Kerala	4269005575	3219804	79723175
Jharkhand	2053512277	1975274423	51696495
Tamil Nadu	6711188664	32180448	12772604
Tripura	246733344	233419859	12630766
Madhya Pradesh	2298457773	1211881437	9584080
Gujarat	4623914093	41432659	8009517
Delhi	4310596458	443105	6848173
Puducherry	238398612	197436005	6287323
Karnataka	6773247936	35609721	4701197
Andhra Pradesh	4967773349	3991599843	3859260
Telangana	3422977368	2475974	3855373
West Bengal	3051636203	568	3487431
Total	87829949447	13022365332	320053246

#### Vaccines and doses administered

State	Covaxin	CoviShield	Sputnik V
Andaman and Nicobar Islands	0	33955575	0
Andhra Pradesh	413934801	2187134142	3965460
Arunachal Pradesh	0	102562572	0
Assam	191094009	1067693052	112026
Bihar	301888254	2566100574	183288
Chandigarh	341712	94608912	0
Chhattisgarh	136192710	1224641892	324882
Dadra and Nagar Haveli and Daman and Diu	3000	75222180	0
Delhi	311692692	955689441	3030621
Goa	3220074	156821490	0
Gujarat	459502149	3668592780	788511
Total	13583311944	97939672839	8255861

#### General results

States	Confirmed	Deaths	Cured	Year
Maharashtra	898590835	17552494	831730769	2021
Kerala	407051905	1694801	377222801	2021
Karnataka	386633288	4644831	355145840	2021
Tamil Nadu	331406394	4362143	312594092	2021
Andhra Pradesh	288298687	2068189	275331762	2021
Uttar Pradesh	249737133	3207094	236000065	2021
Delhi	227256715	3786850	219619632	2021
West Bengal	213012667	2905511	203006615	2021
Maharashtra	222900632	6184938	187034270	2020
Chhattisgarh	141874287	1823703	133083094	2021
Rajasthan	134872705	1185111	126197909	2021
Odisha	125563991	622671	119287101	2021
Gujarat	117475786	1551620	110111149	2021
Madhya Pradesh	113011693	1362702	106907880	2021
Haryana	110642873	1246324	105353210	2021
Bihar	102932242	941788	98169382	2021
Total	5451678687	73389005	5046125452	

#### Confirmed

State	Foreigners	Indians	Month
Haryana	266	111	March
Rajasthan	135	296	March
Telangana	97	246	March
Kerala	69	1003	March
Maharashtra	36	1111	March
Tamil Nadu	26	138	March
Uttar Pradesh	17	462	March
Delhi	11	352	March
Gujarat	5	256	March
Uttarakhand	5	35	March
Andaman and Nicobar Islands	0	8	March
Andhra Pradesh	0	81	March
Bihar	0	32	March
Chandigarh	0	50	March
Chhattisgarh	0	25	March
Goa	0	9	March
Total	667	5436	

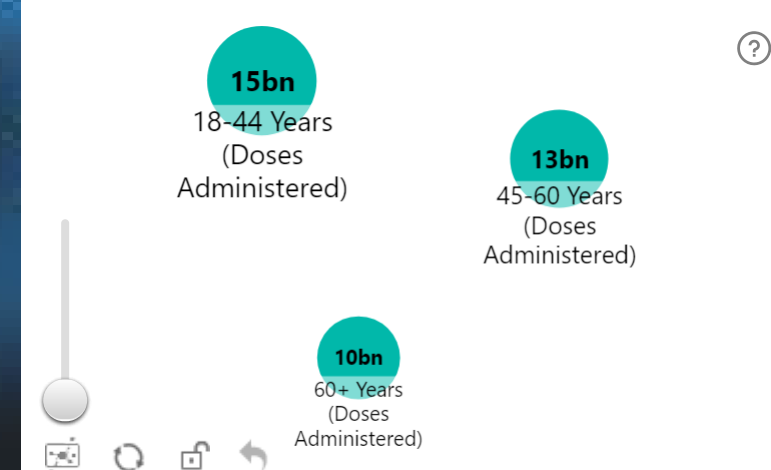
#### Area of focus

Click to learn more about the state of Haryana Covid cases in India

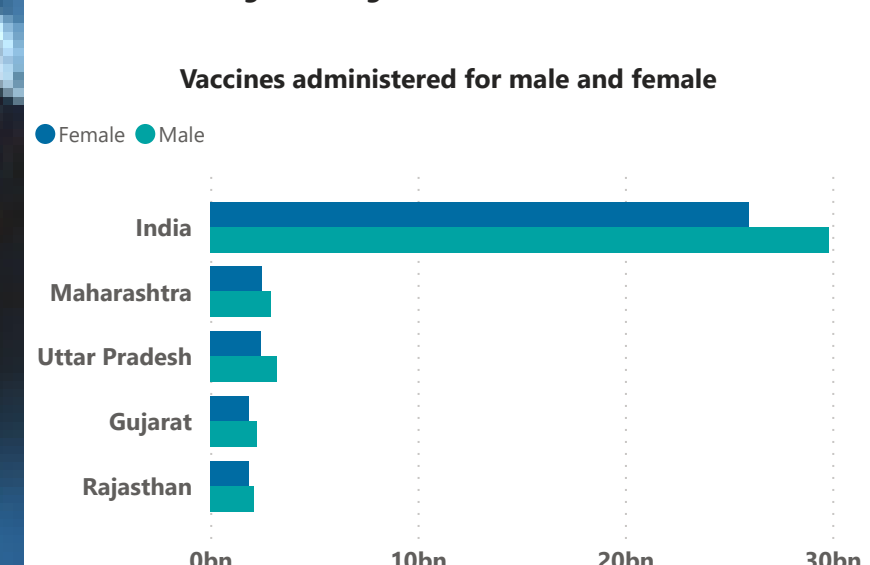
Click the icon to learn more about the state of Maharashtra Covid cases

Covid Vaccines, both first and second doses, were given to different age groups. The age category who took the vaccine falls between 18-44 years old .

#### Doses Administered by Age groups



Which gender has the highest dose of vaccines ? The male gender got the highest dose of vaccines



First and Second doses administered by states.

