



899.90M

Total Sales

6

Product

2M

Total Units Sold

332.13M

Total Operating Profit

4.08K

Total Operating Margin

436.25K

Sum of Price per Unit

Year 2020-21

Product

All

City

All

State

All

Region

All

Sales Method

All

Invoice Date

All


Kohl's had the highest Retailers at 4.  
Amazon had the lowest Retailers at 1.

Sales (288.71% increase) and  
Operating Profit (324.80% increase)  
both trended up between  
January 2020 and October 2021.

## Sales and Operating Profit

by Year and Quarter

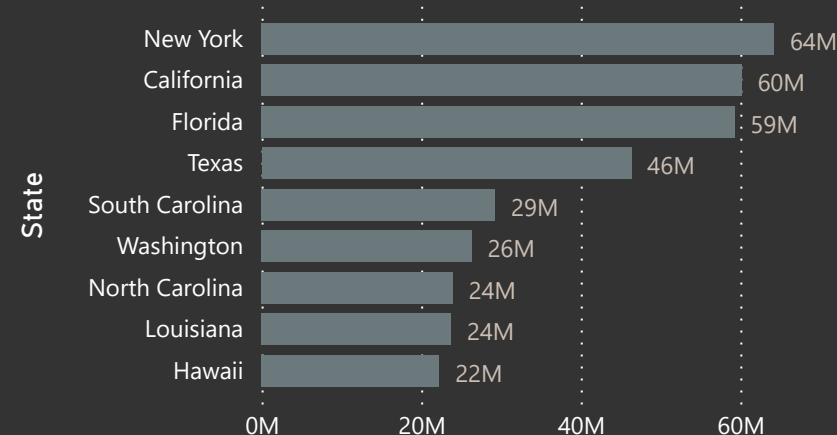
● Sales ● Operating Profit



Sales and Operating Profit

## Sales

by State

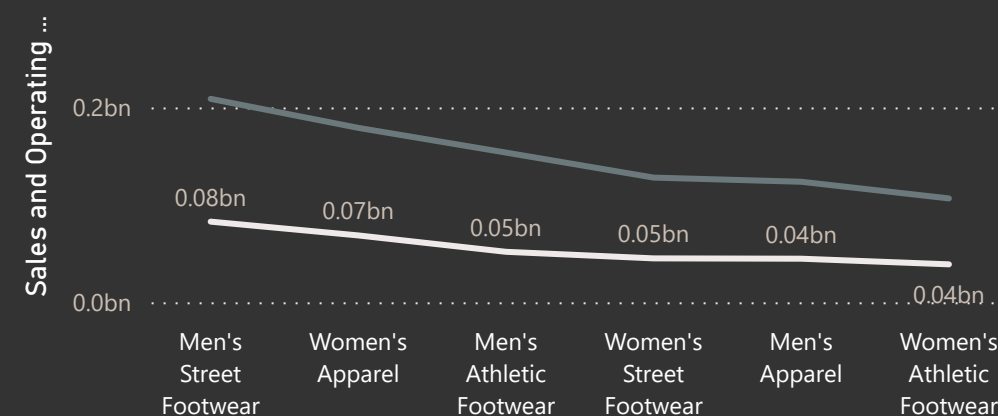


Sales

## Sales and Operating Profit

by Product

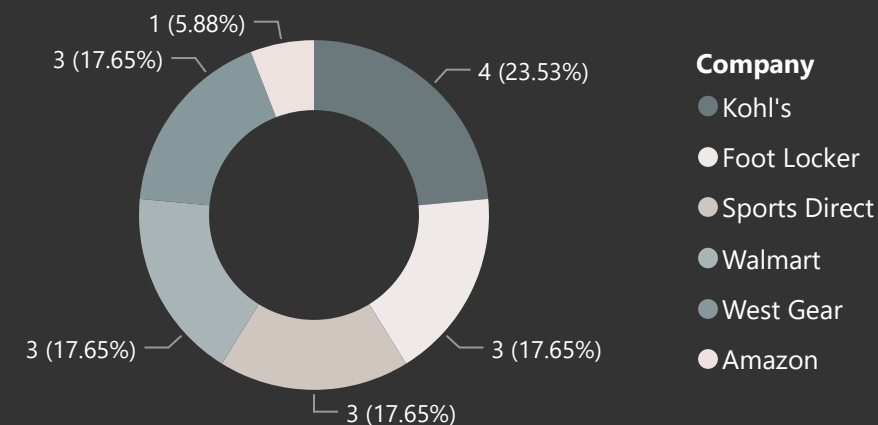
● Sales ● Operating Profit



Product

## Retailers

by Company



Company