

# SHENZHEN BAOTROL BUILDING MATERIAL CO., LTD









ADD: 3F, 1Bldg, Yuejun Zhenxing Ind.Park, Bulong Rd Longgang District, Shenzhen, China














Factory Add: Zheng Long Street Dawang Industrial Zhaoqiang Guangdong, China

TELE: 86 755 28305732 MOB: +86 13652380751 EMAIL: baotrol3@szbaotrol.com

## 2015 Basin/Sinks All Products List

### 5. WASHROOM BASIN

PRODUCT NO.	PICTURE	SIZE(mm)	DES.	PACKING SIZE(mm)	WEIGHT(kg)	UNIT PRICE
BWB001		550*370*150	under mount; with over flow	580*400*190	11	US\$48.00
BWB002		450*350*135	under mount; no over flow	480*380*165	6.5	US\$36.50
BWB003		550*405*195	under mount; with over flow	590*445*235	9	US\$38.50
BWB004		442*360*170	under mount; with over flow	470*390*200	6.5	US\$30.50
BWB005		480*395*160	under mount; with over flow	510*425*190	7.5	US\$35.00
BWB006		438*438*160	under mount; with over flow	480*480*190	7.5	US\$35.00
BWB007		460*460*180	under mount; with over flow	490*490*210	7.5	US\$35.00
BWB008		500*500*155	under mount; with over flow	530*530*185	10.5	US\$45.50
BWB009		703*327*144	under mount; no over flow	735*360*175	9	US\$41.00
BWB010		550*390*155	under mount; with over flow	580*420*185	6.6	US\$31.00
BWB011		600*420*145	above mount; no over flow	630*450*175	13	US\$56.50
BWB012		670*380*90	above mount; no over flow	710*420*130	6	US\$35.50

BWB013		690*410*115	above mount; no over flow	730*450*145	9	US\$46.00
BWB014		540*345*115	above mount; no over flow	580*385*155	9	US\$46.00
<b>BWB015</b>		415*415*125	above mount; no over flow	455*455*165	7	US\$37.50
<b>BWB016</b>		780*445*155	above mount; no over flow	820*480*195	13	US\$56.00
BWB017		570*400*165	above mount; no over flow	610*440*205	23	US\$88.00
BWB018		800*360*145	above mount; no over flow	840*400*185	9	US\$46.00
<b>BWB019</b>		550*400*180	above mount; no over flow	590*440*220	24	US\$97.00
BWB020		410*410*160	above mount; no over flow	450*450*200	8	US\$42.50
BWB021		450*345*155	above mount; no over flow	490*385*195	7.5	US\$42.00
<b>BWB022</b>		350*350*100	above mount; no over flow	390*390*140	7	US\$40.50
BWB023		540*440*190	under mount; with over flow	580*480*230	9	US\$40.50
SA0710		470*330*150	under mount; with over flow	510*370*210	5	US\$28.00
<b>SA0624</b>		800*400*150	above mount; no over flow	840*440*190	14.5	US\$81.00