



# Supermarket Dashboard

Month\_Name



Branch



All



All



322.97K

Total Sales



\$15.38K

Total Profit



307.59K

Total COGS



1000

Transactions



3.81%

Total Profit MoM%

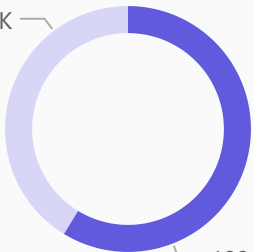


6.97

AVG Rating

Total Sales by Customer type

133.27K



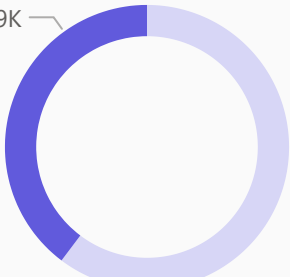
Customer type

Member

Normal

Total Sales by Gender

128.29K



Gender

Female

Male

Total Sales by Month\_Name

87K

Jan

63K

Feb

73K

Mar

8K

Apr

13K

May

10K

Jun

12K

Jul

14K

Aug

14K

Sep

10K

Oct

10K

Nov

12K

Dec

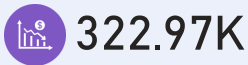


# Supermarket Dashboard

Month\_Name  
All

Branch  
All

Customer type  
All



322.97K

Total Sales



\$15.38K

Total Profit



307.59K

Total COGS



1000

Transactions



3.81%

Total Profit MoM%



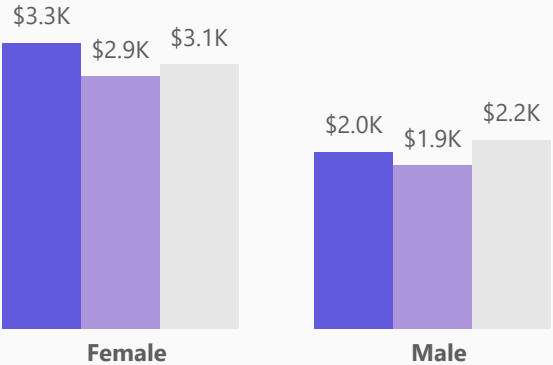
6.97

AVG Rating

City	Branch	Total Profit	Total Sales	Total QTY	Customer type	AVG Rating
Mandalay	Cairo	\$2,848.77	59,824.17	1002	Member	6.72
Mandalay	Cairo	\$2,208.262	46,373.50	818	Normal	6.94
Naypyitaw	Giza	\$3,189.277	66,974.82	1073	Member	7.01
Naypyitaw	Giza	\$2,075.8995	43,593.89	758	Normal	7.16
Yangon	Alex	\$2,995.037	62,895.78	1106	Member	7.01
Yangon	Alex	\$2,062.1235	43,304.59	753	Normal	7.05

Total Profit by Gender and Payment

Payment Cash Credit card Ewallet



Total Profit by Product line and Customer type

Customer type Member Normal

