

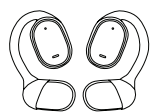


OPEN FREE ZN-S05

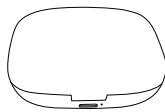
## QUICK START GUIDE

Please read this Quick Start Guide carefully and keep it for future use.

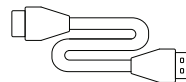
## Product Overview




open earphones x2 (L & R)



Charging case x1



Type-C cable x1



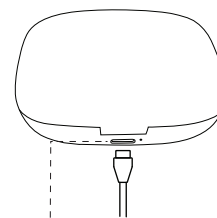
Quick start guide



Warranty card

## Charging

Before using the **ZIHNIC Open Free ZN-S05**, please connect the Type-C cable to a power adapter to begin charging. Fully charge the earphones and the charging case before the first use.



Type-C Port

## Power On/Off

When taken out of the charging case, the earphones will turn on and pair with each other automatically. To turn off the earphones, put them in the charging case, then the earphones will be turned off and start charging.

## Pairing

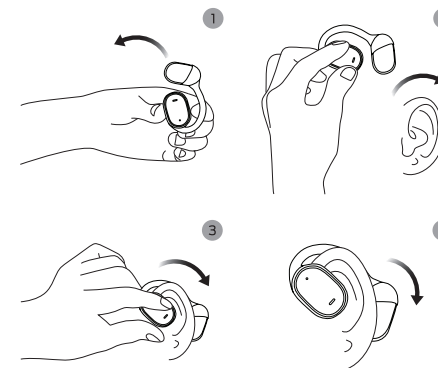
The earphones will turn on and pair with each other automatically when taken out of the charging case. A "Bluetooth mode" voice prompt will be heard after they pair successfully.

For new device connection, turn on the Bluetooth in your device and choose "**ZN-S05**" from the Bluetooth list to connect. You will hear "connected" after the earphones are paired to the device.

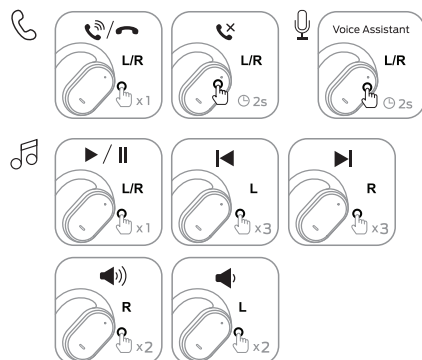
If the earphones have been paired before, they will connect to the last paired device automatically after being turned on.

## Wearing

Put the **ZIHNIC Open Free ZN-S05** onto your ears and rotate to fit comfortably to get the best wearing and sound quality experience.



## MFB Operation



## Reset

When the power on state, hit the touch keys of the headset 6 times (both left and right earphones), and the headset will automatically shut down and restore the factory settings.

## Additional Operation

Answer call	Press L or R once
End call	Press L or R once
Reject call	Press MFB 2seconds
LED indicator (earphone)	
Pairing	Red -White flash
Standby	LED off
Charging	White on
Fully charged	LED off
Low battery	The red light flashes every 5 seconds.
LED indicator (charging case)	
Charging	White breathes flash
Fully charged	White on
Low battery	Red flashes

## Attention

\*Private replacement of batteries without permission is not recommended.

\*Batteries [battery packs or battery combinations] should not be exposed to lighting, baking or similar overheating environments.

\*The input voltage and current standard  $\leq 5V/1A$  when charging the headset charging compartment from an external power source;

## OPEN FREE EARPHONES

Model:ZN-S05

Brand:ZIHNIC

Manufacturer:Shenzhen Shi HuaDaHengYu Dianzi Youxian Gongs  
Address:CN,518100,guangdong,shenzhen,longgang qu,longcheng jiedao,wulian qixinlu 10hao 3lou



Product Ident GmbH  
Hoferstasse 9B,71636 Ludwigsburg,Germany



EVATOST CONSULTING LTD  
Suite 11,First Floor,Moy Road Business Centre,Taffs Well,Cardiff, Wales,CF15 7QR  
contact@evatmaster.com



FR  
Cet appareil,  
ses accessoires,  
cordons et batteries  
se recyclent



Points de collecte sur [www.quefairedemesdechets.fr](http://www.quefairedemesdechets.fr)  
Privilégiez la réparation ou le don de votre appareil !



Made in China

70X95MM 105G双胶 +风琴折

2023-12-03