



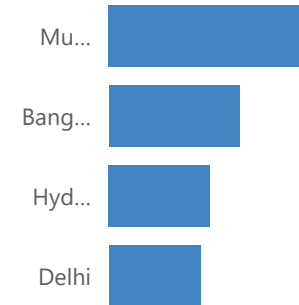
Revenue  
1.71bn

Occupancy %  
0.58

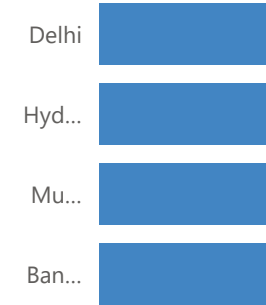
Avg Rating  
3.62

### SPLIT BY CITY

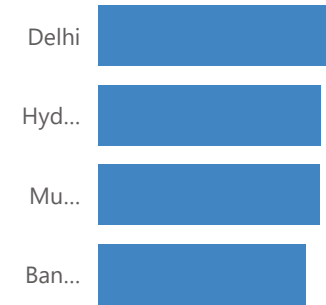
#### REVENUE



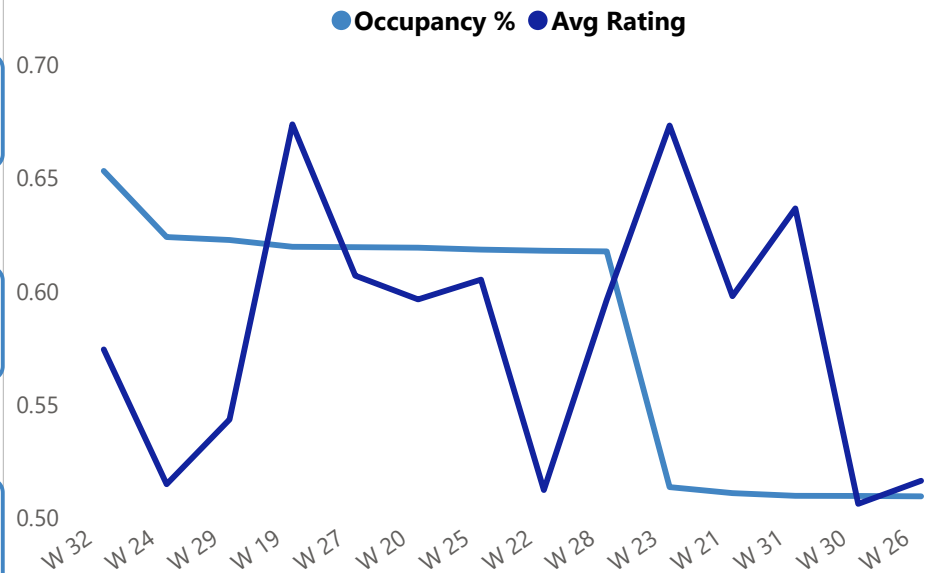
#### OCCUPANCY %



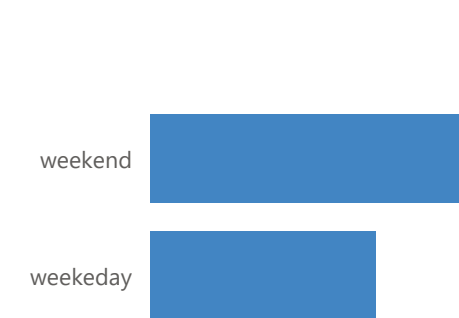
#### AVG RATING



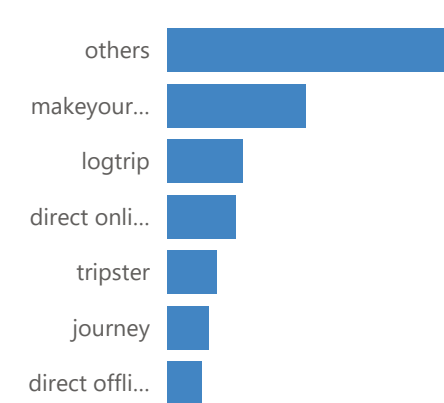
### Trends by week



#### OCCUPANCY BY DAYTYPE



#### BOOKING % BY PLATFORM



### Overall Tabular Analysis

property_name	city	Revenue	Occupancy %	Avg Rating	Cancellation %	Booking % by Room Class	Sum of capacity	Sum of successful_bookings	No Show rate %
Atliq Bay	Bangalore	82443540	0.66	4.28	0.24	100.00	8832	5812	0.05
Atliq Blu	Bangalore	72963360	0.53	3.08	0.25	100.00	10764	5736	0.06
Atliq City	Bangalore	81876345	0.66	4.28	0.26	100.00	9108	5979	0.04
Atliq Exotica	Bangalore	60023460	0.54	3.05	0.24	100.00	8740	4705	0.05
Atliq Grands	Bangalore	54494340	0.44	2.36	0.25	100.00	9844	4371	0.05
Atliq Palace	Bangalore	68596005	0.53	3.02	0.25	100.00	10120	5413	0.05
Atliq Bay	Delhi	56437570	0.53	3.07	0.25	100.00	9016	4820	0.05
Total		1708771229	0.58	3.62	0.25	100.00	232576	134590	0.05