



Home

Delivery Status

Achieved
Delivery



Home

Delivery Status

Achieved
Delivery

INFULL %

65.96



76.51

On Time %

71.12



86.09

OTIF %

47.95



65.91

CITY

All

Customer

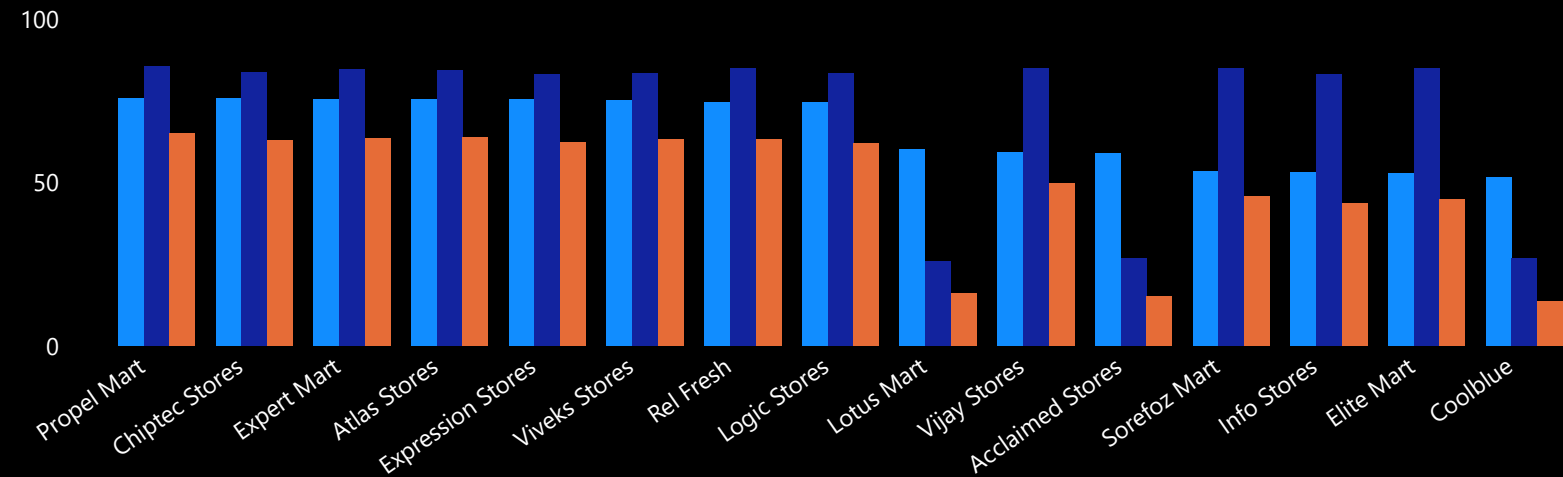
All

date	INFULL %	On Time %	OTIF %
01-03-2022	59.34	69.58	42.77
02-03-2022	67.31	73.72	49.36
03-03-2022	60.80	71.43	46.18
04-03-2022	63.58	77.16	47.53
05-03-2022	67.40	73.35	51.10
06-03-2022	69.06	70.31	50.31
07-03-2022	62.38	66.88	43.41
08-03-2022	68.69	71.88	50.80
09-03-2022	67.21	67.53	45.78
10-03-2022	66.88	71.34	47.45
11-03-2022	70.59	67.65	48.24
12-03-2022	65.08	71.11	46.67
13-03-2022	64.72	71.17	46.01
14-03-2022	66.87	70.59	49.85
15-03-2022	66.87	72.59	50.30
16-03-2022	66.34	76.14	52.61
17-03-2022	67.10	70.03	48.53
18-03-2022	62.58	70.86	45.70
19-03-2022	67.49	70.90	50.77
20-03-2022	64.10	69.87	44.23
21-03-2022	68.01	75.76	50.17
22-03-2022	64.58	72.73	47.34
23-03-2022	61.17	71.84	44.66
24-03-2022	65.48	70.00	46.45
25-03-2022	70.03	72.39	51.85
26-03-2022	67.43	70.03	47.88
27-03-2022	65.50	69.97	45.69
28-03-2022	66.27	74.40	50.90
29-03-2022	67.87	68.20	48.20
30-03-2022	64.35	70.98	47.00
31-03-2022	64.40	74.76	50.16
01-04-2022	67.56	69.90	47.83
02-04-2022	66.56	71.38	48.87
03-04-2022	66.67	69.55	45.91
Total	65.96	71.12	47.95

SPLIT BY CUSTOMER

Delivery Status by Customer

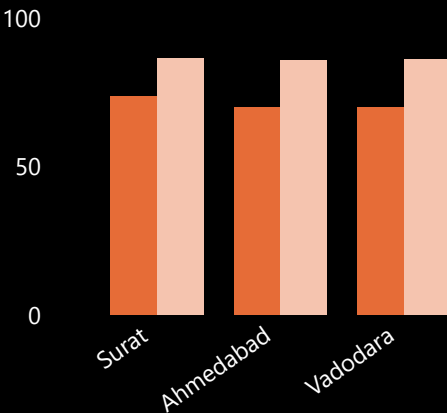
● INFULL % ● On Time % ● OTIF %



SPLIT BY CITY

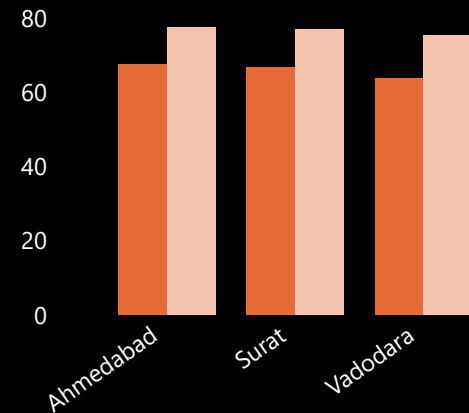
On Time Percentage

● On Time % ● Average of ontime_target



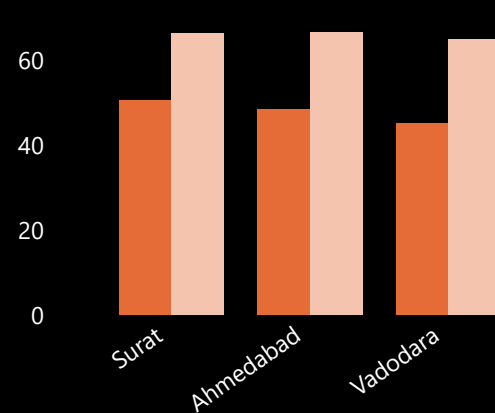
INFULL Percentage

● INFULL % ● Average of infull_target



OTIF Percentage

● OTIF % ● Average of otif_target





Home

Delivery Status

Achieved Delivery

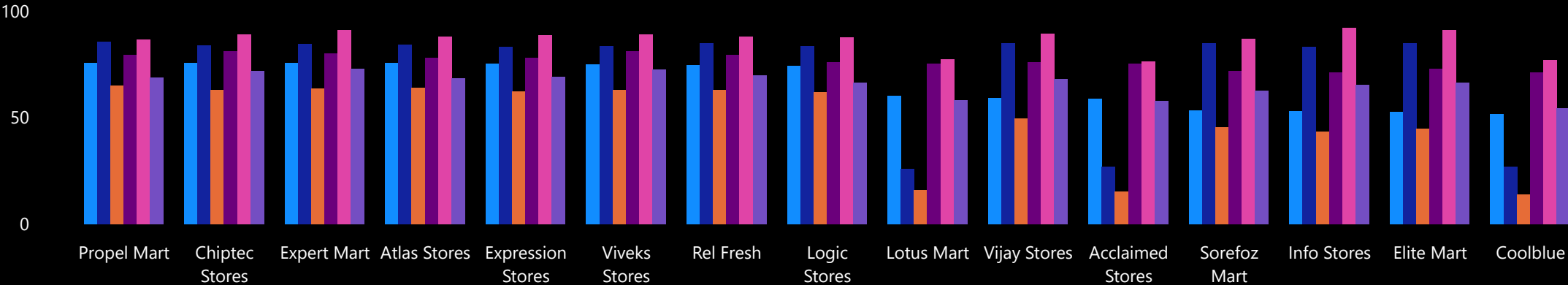
Total Orders
57K

LIFR %
55.57

VOFR%
96.59

Delivery Status by Customer

INFULL % On Time % OTIF % Average of infull_target Average of ontime_target Average of otif_target



OTIF%

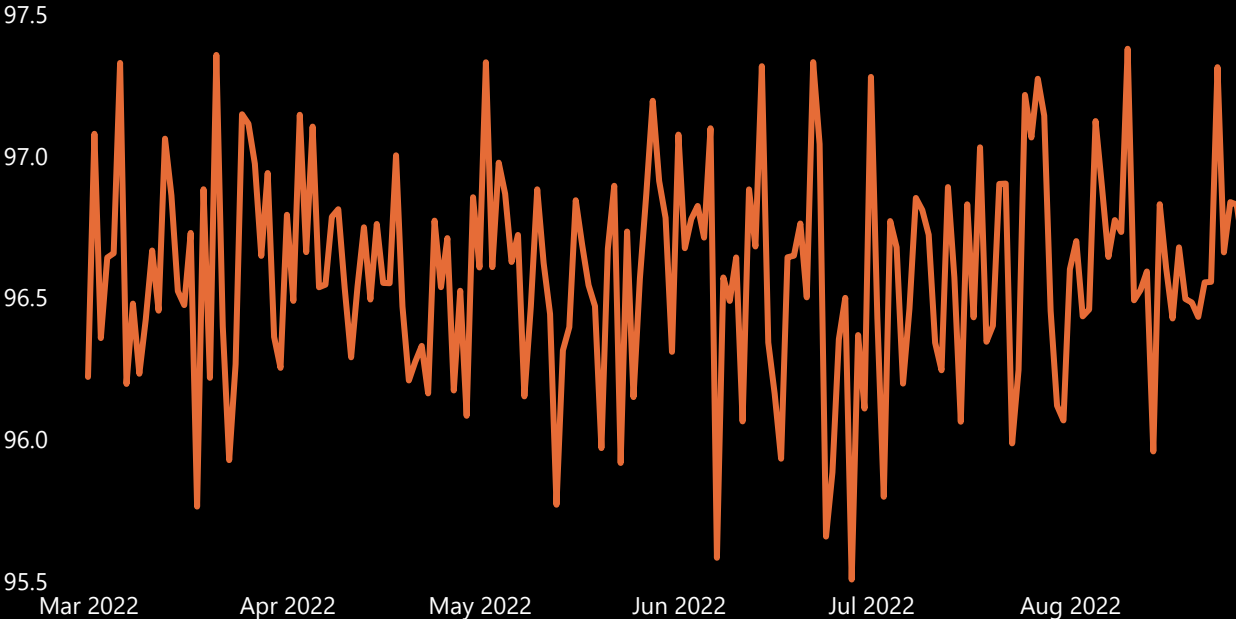
OT

IF

LIFR

VOFR

VOFR % by Daily



customer_name	INFULL %	On Time %	OTIF %	LIFR %	VOFR%
Acclaimed Stores	58.93	26.89	15.24	73.17	95.85
Atlas Stores	75.48	84.20	63.80	50.71	97.58
Chiptec Stores	75.61	83.76	62.97	50.88	97.58
Coolblue	51.53	26.81	13.75	73.01	95.08
Elite Mart	52.74	84.74	44.88	49.85	95.29
Expert Mart	75.48	84.62	63.61	49.79	97.44
Expression Stores	75.28	83.13	62.31	50.35	97.54
Info Stores	53.05	83.14	43.48	51.72	95.24
Logic Stores	74.39	83.39	61.96	51.46	97.45
Lotus Mart	60.08	25.73	16.06	72.90	96.01
Propel Mart	75.62	85.62	65.05	49.95	97.70
Rel Fresh	74.54	84.84	63.84	50.48	97.48
Sorefoz Mart	54.54	44.54	14.54	74.54	96.54
Vijay Stores	58.93	84.84	63.84	50.48	97.48
Total	65.96	71.12	47.95	55.57	96.59