

PIZZA SALES DASHBOARD

Total Sale

817,860.05

Avg Orders in a day

59.64

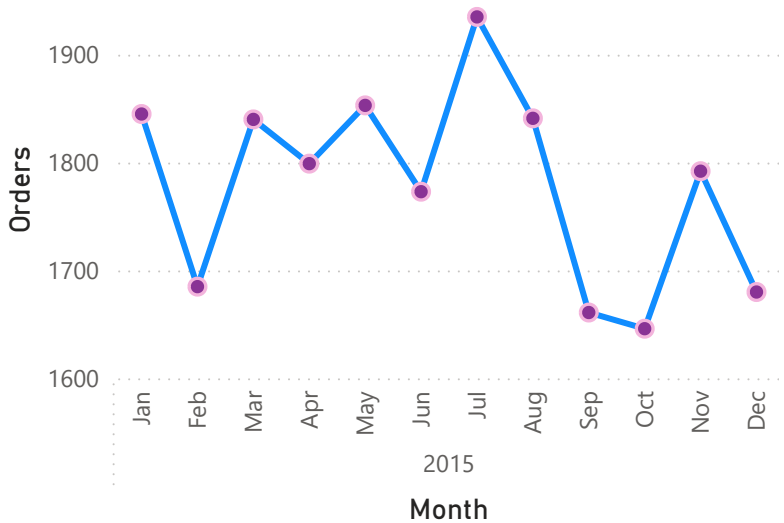
Avg Pizzas in an Order

2.28

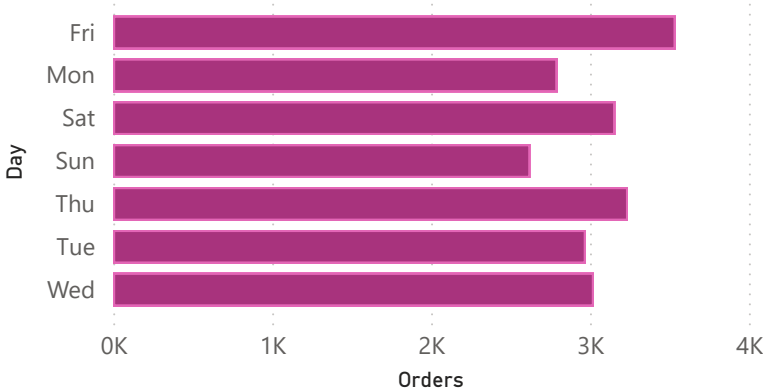
Orders

21350

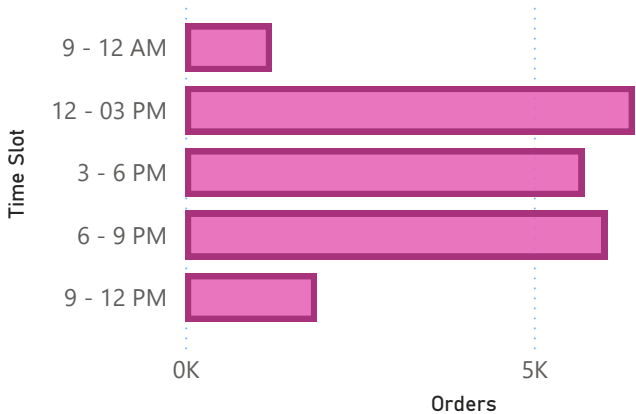
SALES BY MONTH



MOST BUSY DAYS



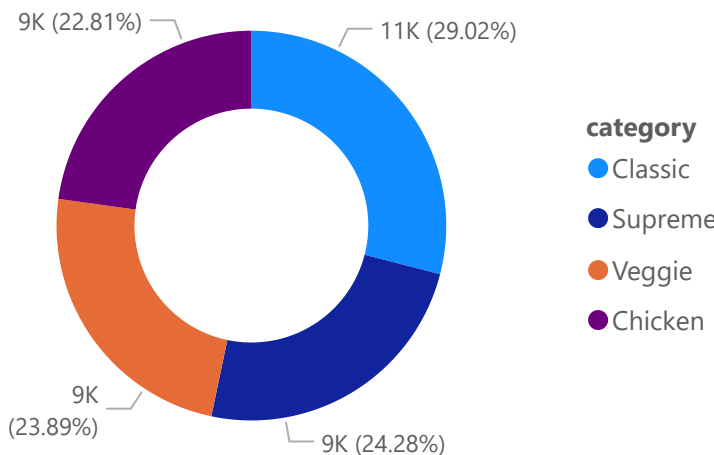
PEAK HOURS



TOP 10 PIZZAS

category	name	Total Sale
Chicken	The Thai Chicken Pizza	43,434.25
Supreme	The Spicy Italian Pizza	34,831.25
Chicken	The Southwest Chicken Pizza	34,705.75
Supreme	The Sicilian Pizza	30,940.50
Supreme	The Italian Supreme Pizza	33,476.75
Classic	The Hawaiian Pizza	32,273.25
Veggie	The Four Cheese Pizza	32,265.70
Total		364,285.45

PREFERRED CATEGORY



PREFERRED SIZE

