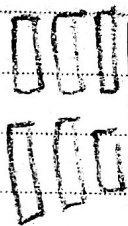



Link PLC's




Connection Errors



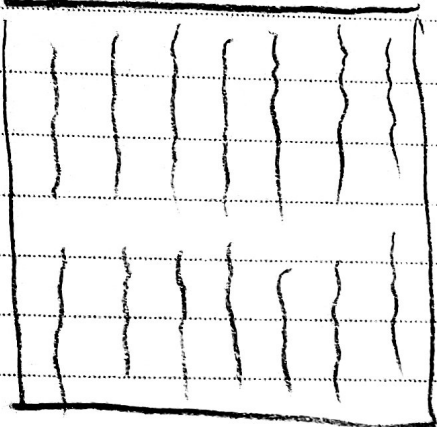
Received Events



Sent Commands

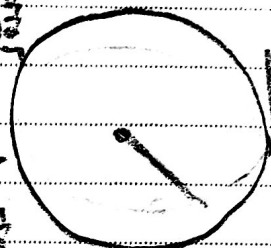


Error Logs




PLC


Pressure



Temp



PLC Controls



Error



Feedforward



Error



Control



Control



Control



Control



Control



Error



Log



Connection Status



Connected

PLC

PLC

PLC