

Filter by City

All

Filter by Room\_type

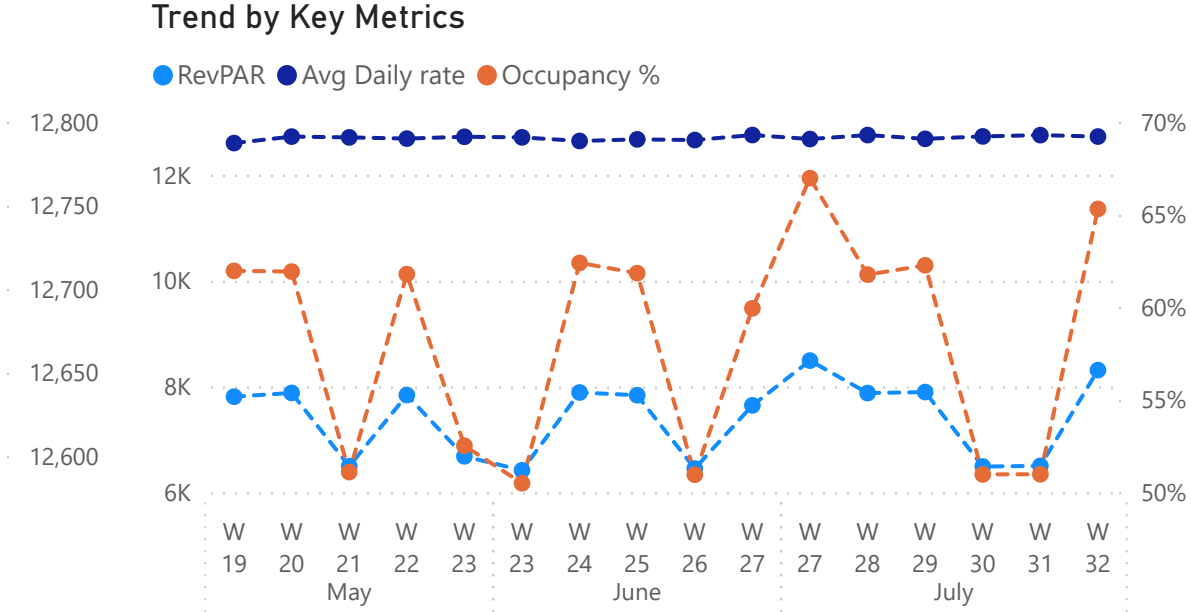
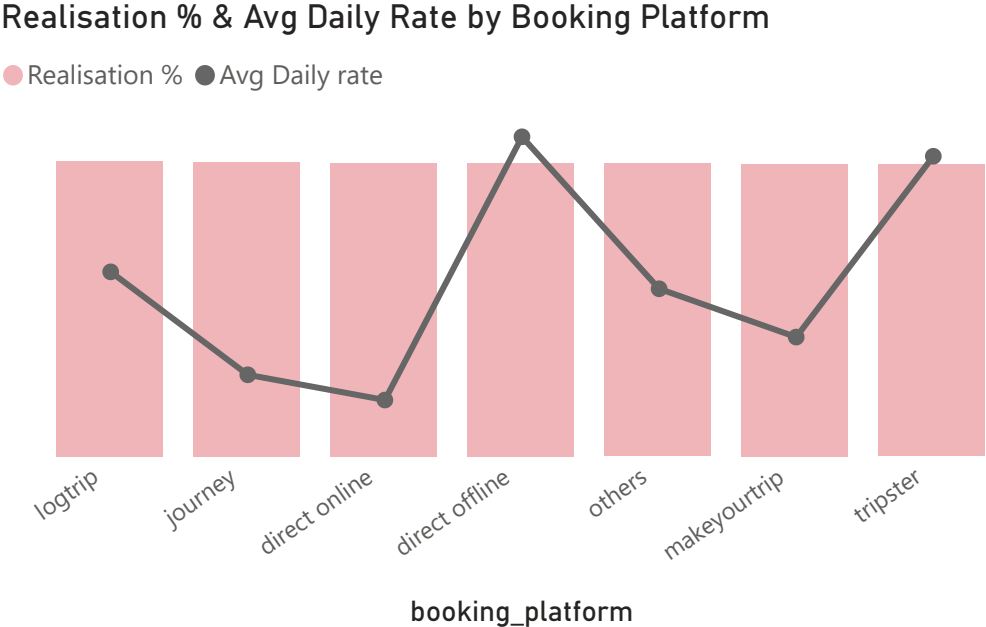
All

Filter by Month

All

Filter by Week

All



Revenue

1.71bn

↓ -81.74%

Avg. Daily Rate

12.70K

↓ -0.21%

RevPAR

7,347

↑ 27.84%

DSRN

2528

→ 0.00%

Realisation %

70.15%

↑ 0.64%

Occupancy %

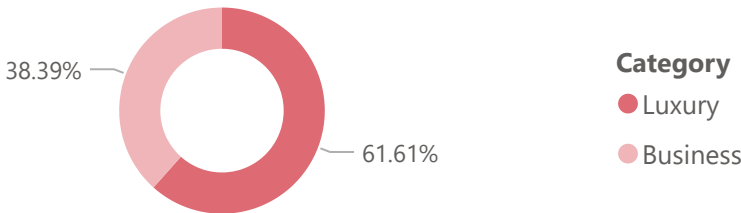
57.87%

↑ 28.11%

% values in bottom are Week on Week change

Day Type	RevPAR	Occupancy %	Avg Daily rate	Realisation %
Weekday	7,101	55.99%	12,683.18	69.95%
Weekend	7,972	62.64%	12,725.49	70.59%
Total	7,347	57.87%	12,696.12	70.15%

Revenue by Category



Property_ID	Property_name	City	Revenue	RevPAR	Occupancy %	Avg Daily rate	DSRN	DBRN	DURN	Realisation %	City
16559	Atliq Exotica	Mumbai	117M	10,629	65.85%	16,141	121	80	56	70.39%	
17558	Atliq Grands	Mumbai	74M	7,953	53.60%	14,839	102	55	38	69.91%	
17559	Atliq Exotica	Mumbai	93M	10,107	66.09%	15,293	101	67	47	70.81%	
17560	Atliq City	Mumbai	87M	7,763	53.07%	14,629	123	65	45	69.51%	
17561	Atliq Blu	Mumbai	73M	9,447	66.19%	14,271	85	56	39	70.14%	
17562	Atliq Bay	Mumbai	51M	6,803	44.86%	15,167	83	37	26	69.60%	
17563	Atliq Palace	Mumbai	100M	10,592	66.13%	16,016	104	69	49	70.67%	
17564	Atliq Seasons	Mumbai	65M	7,397	44.57%	16,597	97	43	31	70.59%	
18558	Atliq Grands	Hyderabad	46M	5,514	53.38%	10,331	91	49	34	69.73%	
18559	Atliq Exotica	Hyderabad	47M	4,061	44.57%	9,111	128	57	40	70.57%	
18560	Atliq City	Hyderabad	60M	6,068	66.07%	9,185	109	72	51	70.91%	
18561	Atliq Blu	Hyderabad	55M	5,679	65.46%	8,676	107	70	49	70.36%	
18562	Atliq Bay	Hyderabad	68M	6,216	65.81%	9,446	121	80	56	70.20%	
18563	Atliq Palace	Hyderabad	44M	5,014	52.89%	9,480	97	51	36	69.57%	
16558	Atliq Grands	Delhi	36M	7,525	65.81%	11,436	52	34	24	70.01%	
16560	Atliq City	Delhi	54M	6,281	53.61%	11,714	95	51	36	71.20%	
16561	Atliq Blu	Delhi	57M	8,612	65.66%	13,115	73	48	33	69.85%	
16562	Atliq Bay	Delhi	56M	6,254	53.40%	11,712	98	52	36	69.34%	
16563	Atliq Palace	Delhi	88M	8,269	66.25%	12,480	117	78	54	70.02%	
19558	Atliq Grands	Bangalore	54M	5,527	44.33%	12,468	107	47	33	70.06%	
19559	Atliq Exotica	Bangalore	59M	6,851	53.73%	12,751	95	51	36	70.76%	
19560	Atliq City	Bangalore	81M	8,965	65.53%	13,680	99	65	45	69.00%	
19561	Atliq Blu	Bangalore	72M	6,774	53.25%	12,722	117	62	43	69.80%	
Total			1688M	7,337	57.79%	12,696	2528	1,461	1,025	70.14%	

# Revenue by Week & Category

Category ● Business ● Luxury

