



Maji Ndogo Water

National water survey results

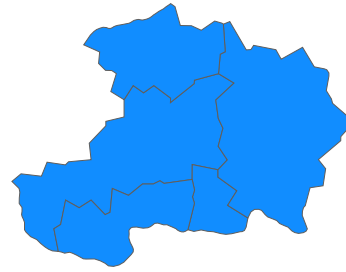
Akatsi

Amanzi

Hawas...

Kilimani

Sokoto



% Pop Access to...

34%

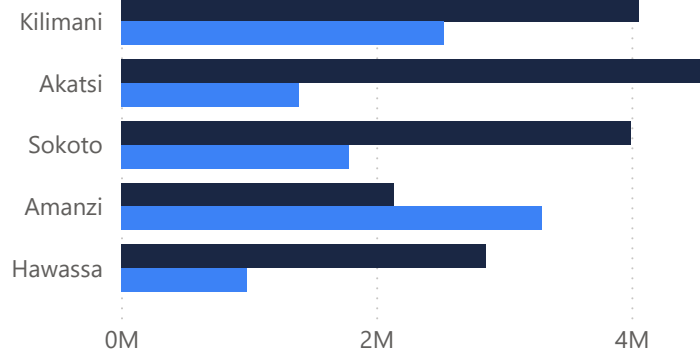
Total Budget

\$147..

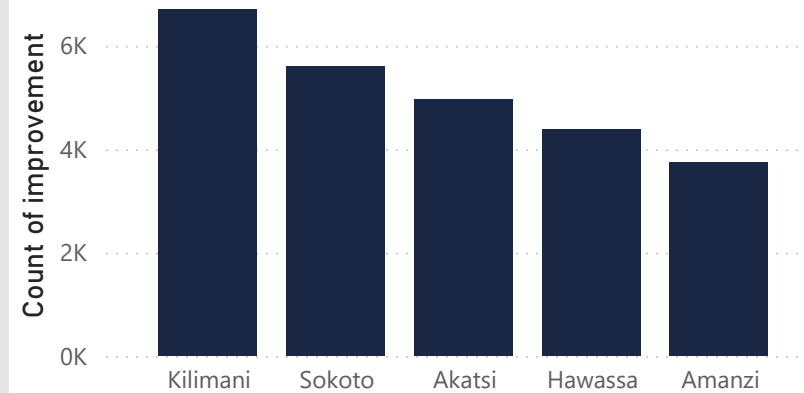
Improvements

66%

● Rural ● Urban

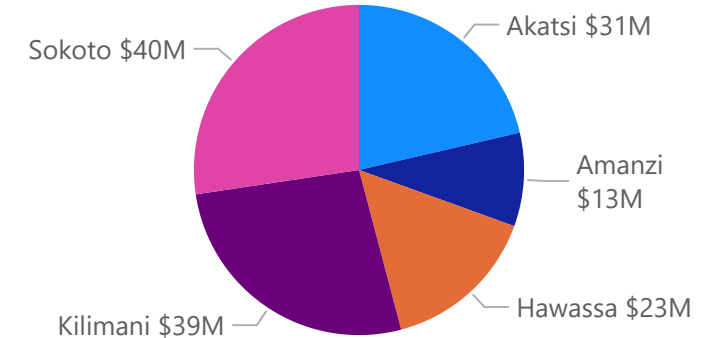
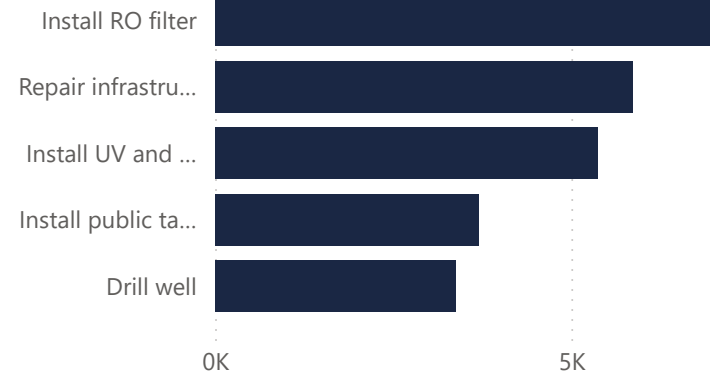
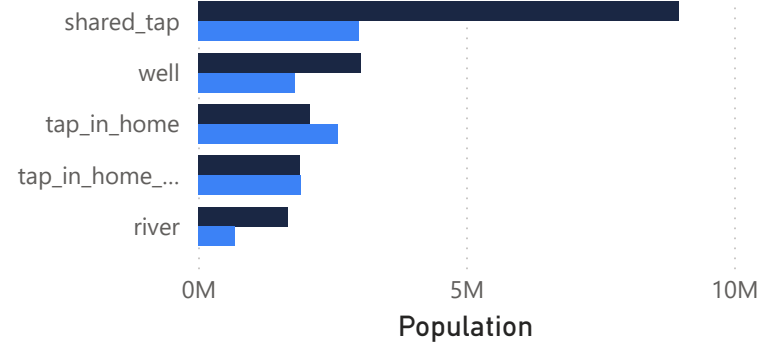


Number of Improvements



| Province | Pop | Qty | Budget |
|----------|----------|-------|---------------|
| Akatsi | 5993306 | 4963 | \$31,355,075 |
| Amanzi | 5431826 | 3748 | \$13,428,275 |
| Hawassa | 3843810 | 4384 | \$22,553,325 |
| Kilimani | 6584764 | 6700 | \$39,249,225 |
| Sokoto | 5774434 | 5603 | \$40,151,475 |
| Total | 27628140 | 25398 | \$146,737,375 |

● Rural ● Urban





Maji Ndogo Water

National water survey results

Akatsi

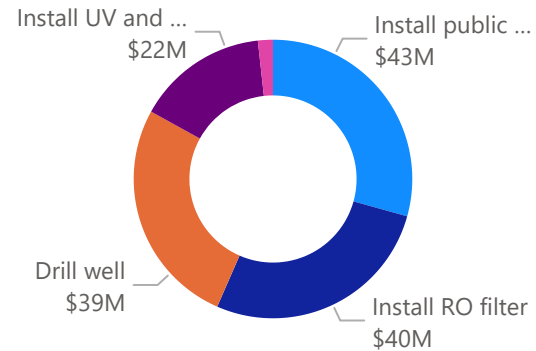
Amanzi

Hawassa

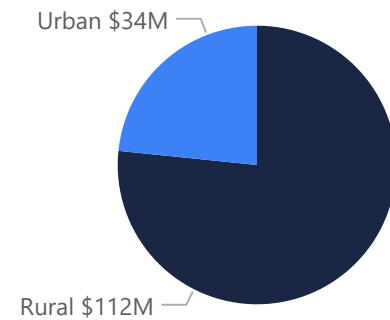
Kilimani

Sokoto

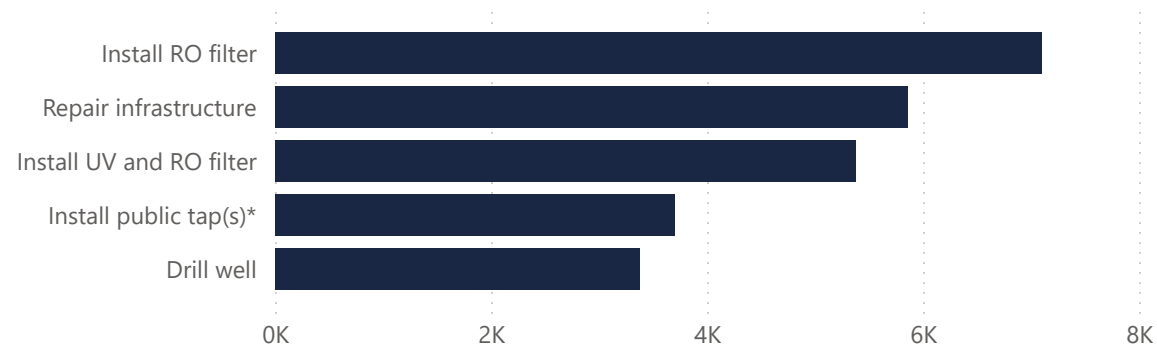
Budget Allocation



Rural/Urban Spending



Improvements

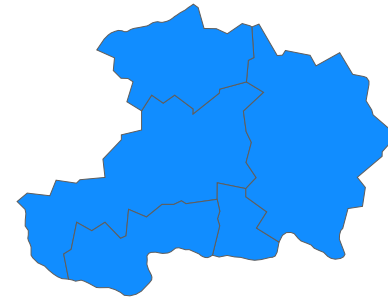


Total Budget

\$147M

Cost/Citizen

\$5.31



| Improvements | Qty | Budget |
|--------------------------|-------|---------------|
| Repair infrastructure | 5856 | \$2,554,475 |
| Install UV and RO filter | 5374 | \$22,332,800 |
| Install RO filter | 7093 | \$39,965,100 |
| Install public tap(s)* | 3696 | \$43,023,000 |
| Drill well | 3379 | \$38,862,000 |
| Total | 25398 | \$146,737,375 |

| Town | Population | Count of improvements | Budget | Cost/Citizen |
|----------|------------|-----------------------|---------------|--------------|
| Zuri | 702562 | 540 | \$3,357,400 | \$4.78 |
| Zanzibar | 96890 | 235 | \$773,700 | \$7.99 |
| Yaounde | 89054 | 217 | \$750,350 | \$8.43 |
| Serowe | 102668 | 129 | \$329,350 | \$3.21 |
| Rural | 12274380 | 16060 | \$112,430,625 | \$9.16 |
| Pwani | 300544 | 296 | \$905,500 | \$3.01 |
| Mrembo | 318786 | 655 | \$2,332,650 | \$7.32 |
| Marang | 143292 | 265 | \$1,183,900 | \$8.26 |
| Majengo | 183736 | 332 | \$1,555,550 | \$8.47 |
| Total | 27628140 | 25398 | \$146,737,375 | \$5.31 |