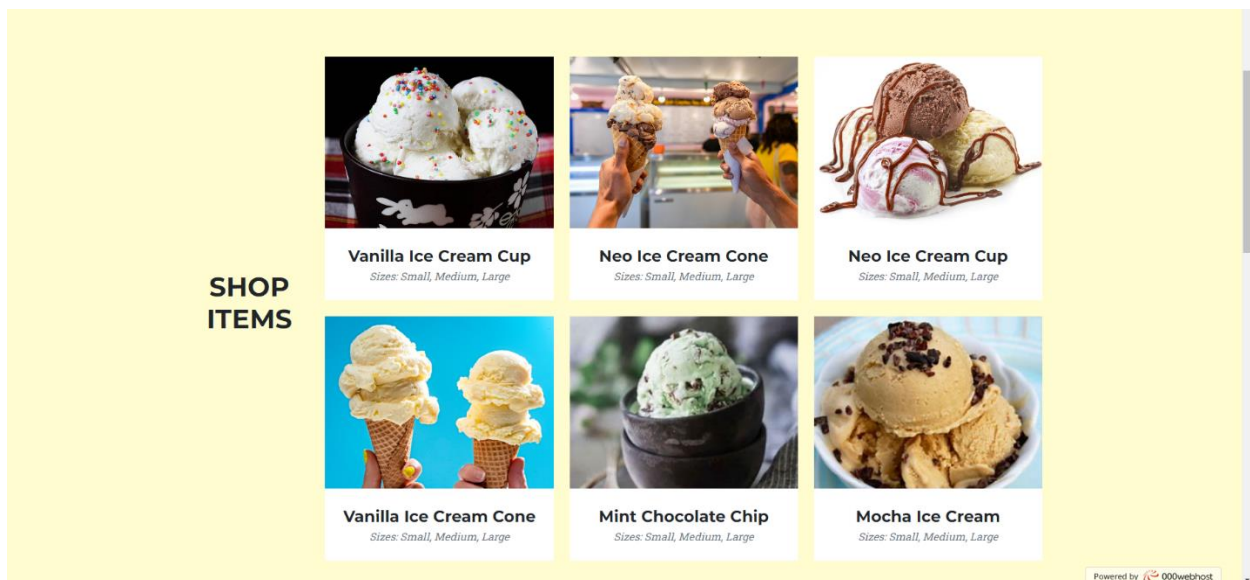
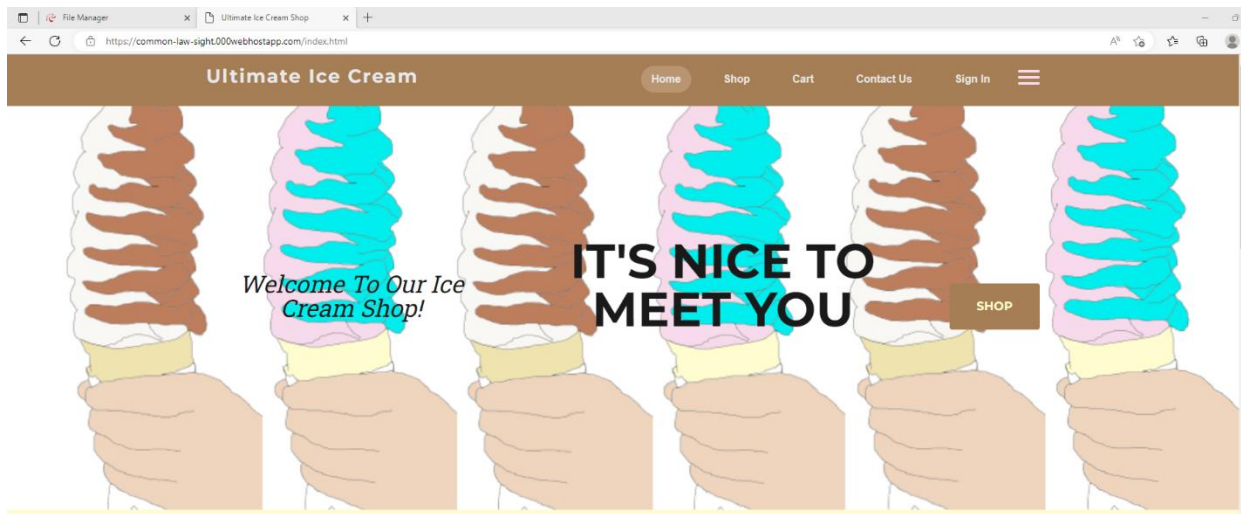


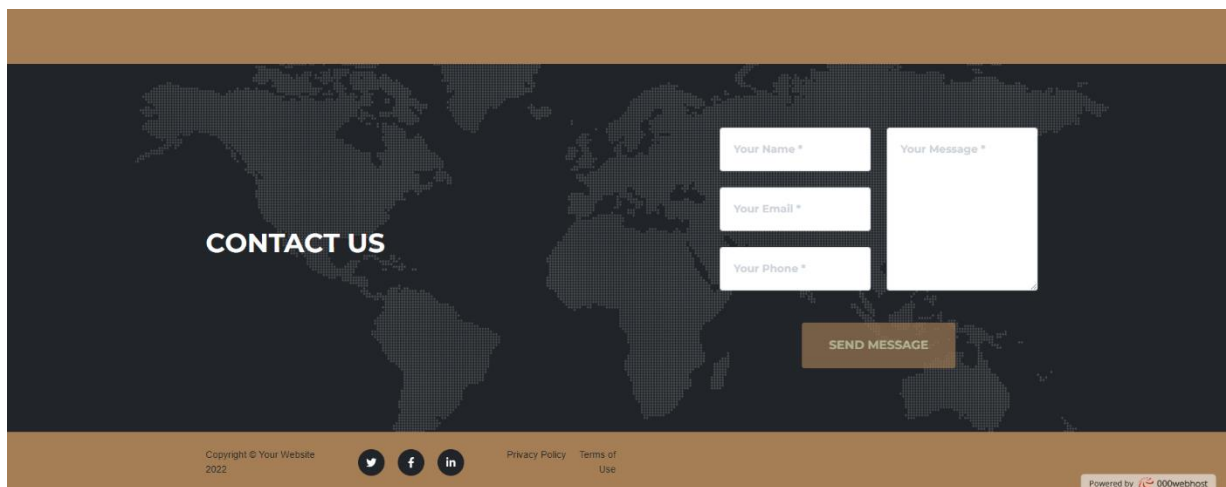
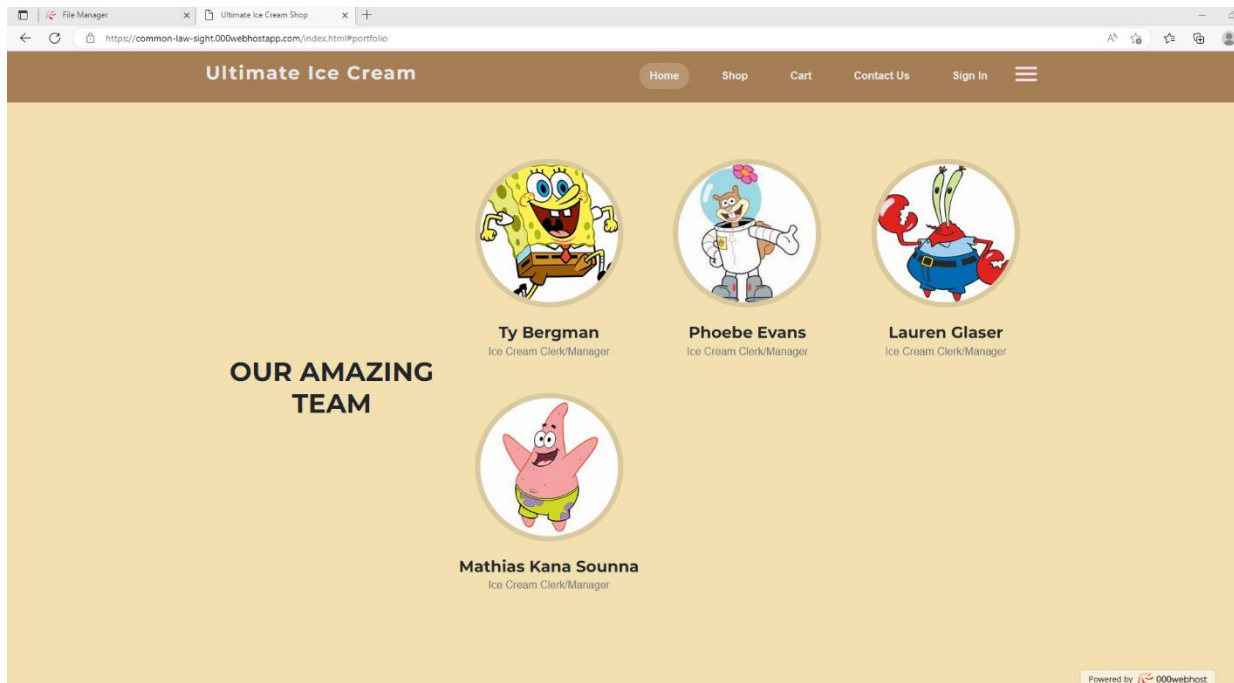
Stage 2 Project Screenshots

Members: Ty Bergman, Phoebe Evans, Lauren Glaser, Mathias Kana Sounna

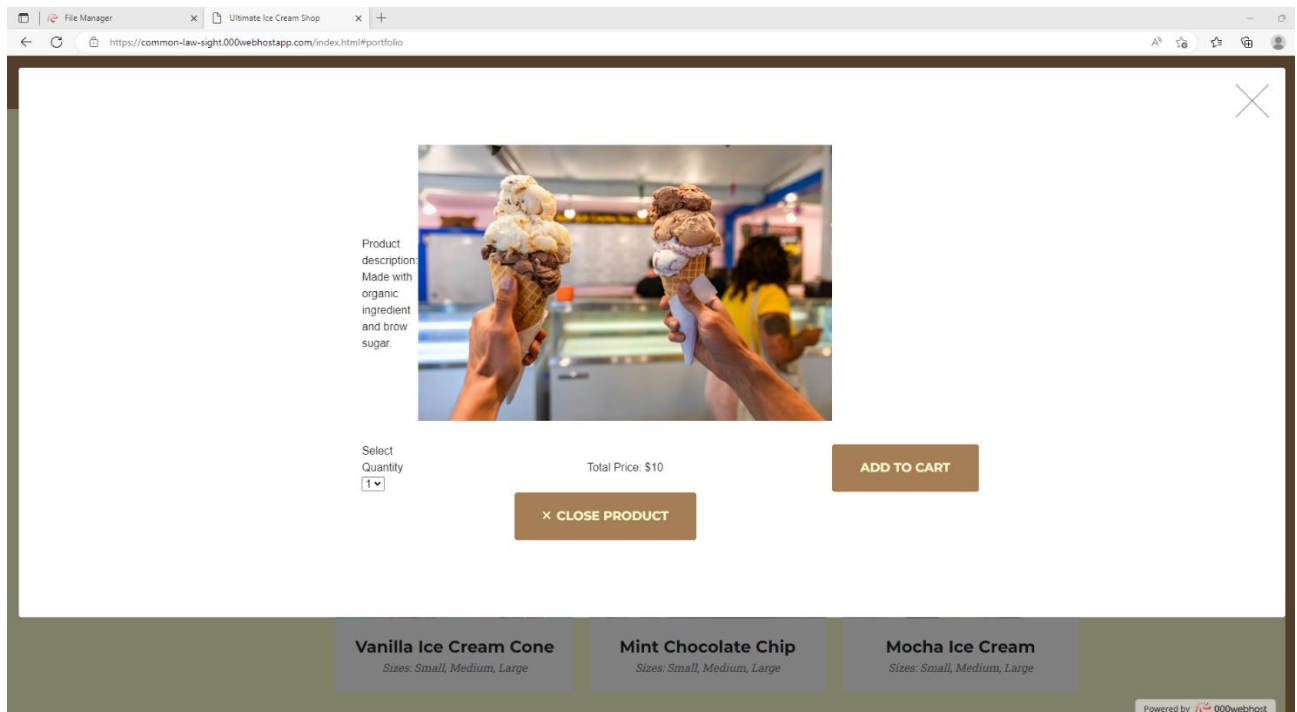
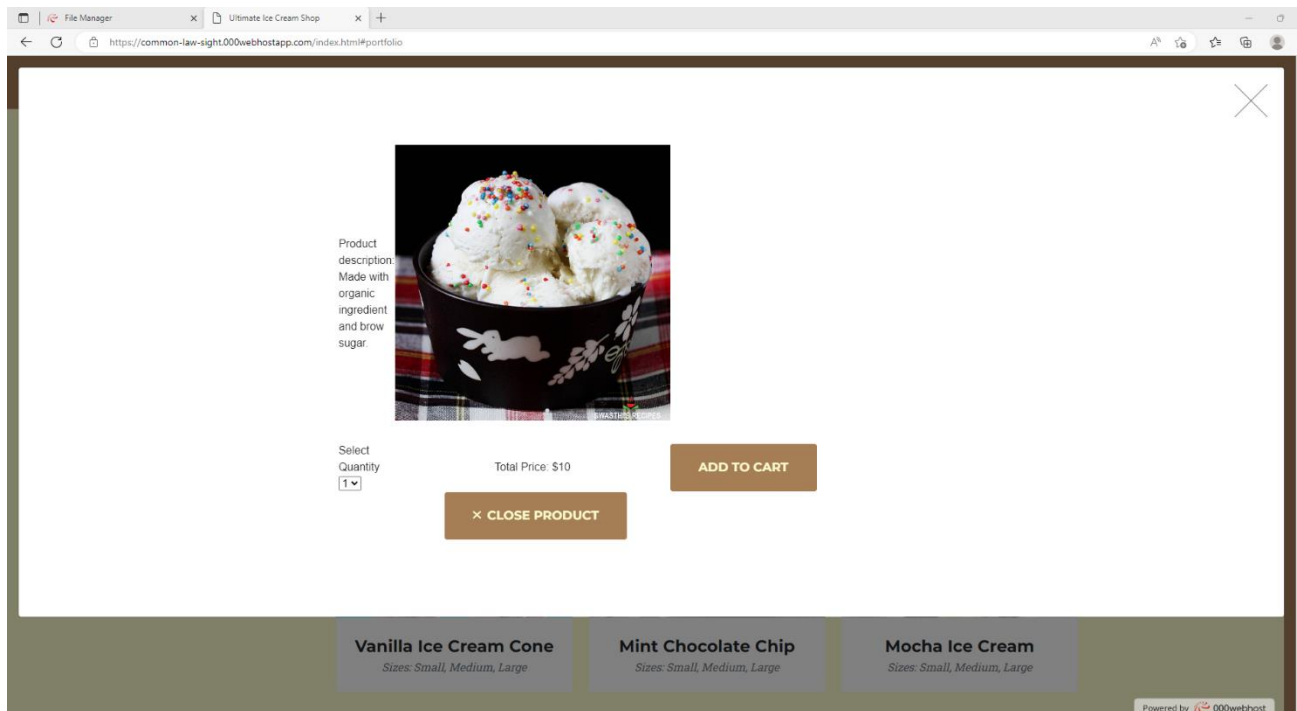
Main Page – (index.html)

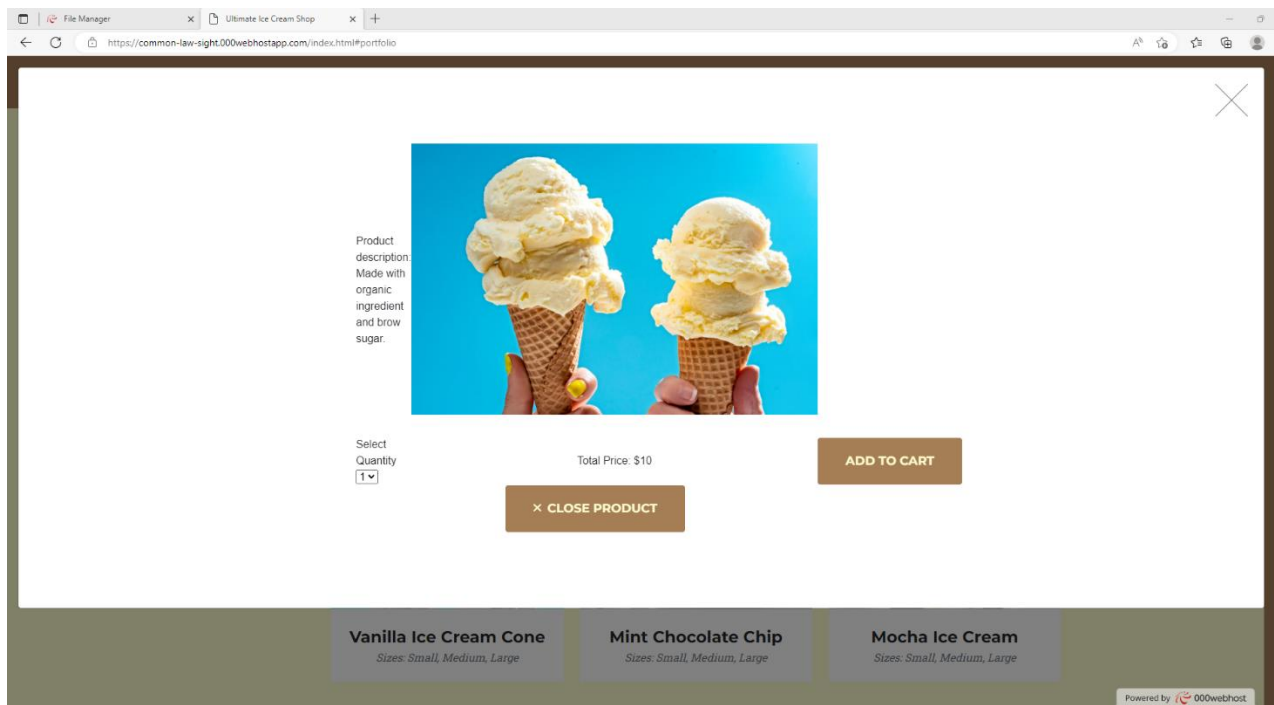
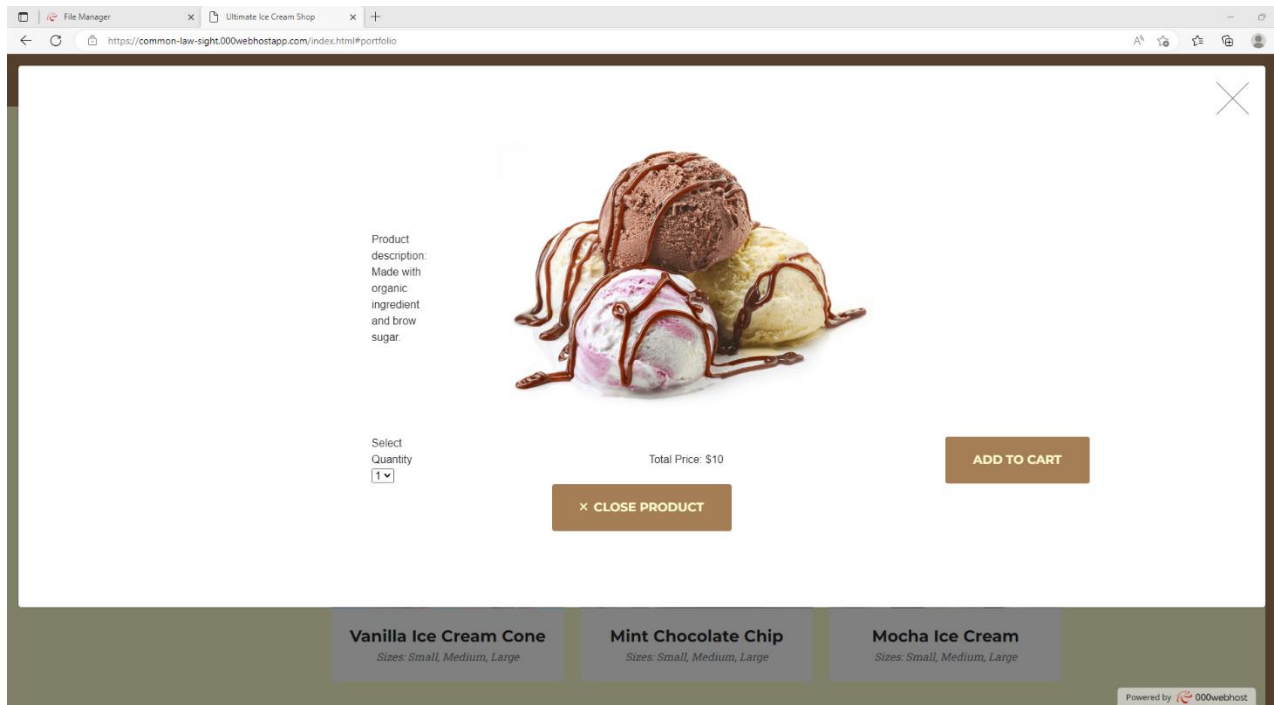
Github: [Ultimate Ice Cream Shop \(phoebeevans.github.io\)](https://phoebeevans.github.io/Ultimate%20Ice%20Cream%20Shop/)





Main Page – All Product Items (index.html)





Checkout Page

Github: [Ice Cream Shop \(phoebeevans.github.io\)](https://phoebeevans.github.io)



Contact



Ultimate

Ice Cream

[Home](#)
[Shop](#)
[Cart](#)
[Sign In](#)

Checkout



Order

Ice Cream	Cost
Medium Chocolate Ice Cream	\$2.25
Medium Chocolate Ice Cream	\$2.25
Medium Twist Ice Cream	\$2.25
Small Vanilla Ice Cream	\$1.50
Total Cost Before Tax	\$8.25
Plus 6% tax	\$0.50
Total Cost	\$8.75



Customer Information

Please enter your name:

Please enter your email address:

Please select the type of payment you are using:
Debit ☐ Credit ☐ Gift Card ☐

Please enter your card number:

Is \$8.75 okay? ☐



Powered by 000webhost



Customer Information

Please enter your name:

Please enter your email address:

Please select the type of payment you are using:
Debit ☐ Credit ☐ Gift Card ☐

Please enter your card number:

Is \$8.75 okay? ☐



Contact Information

Ultimate Ice Cream Inc.
123 Mystery Ln., Somewhere, Random 12345 USA
Phone: 719-484-0749 *

Disclaimer: Contents many vary etc. etc. etc...
All credits are due to someone somewhere.

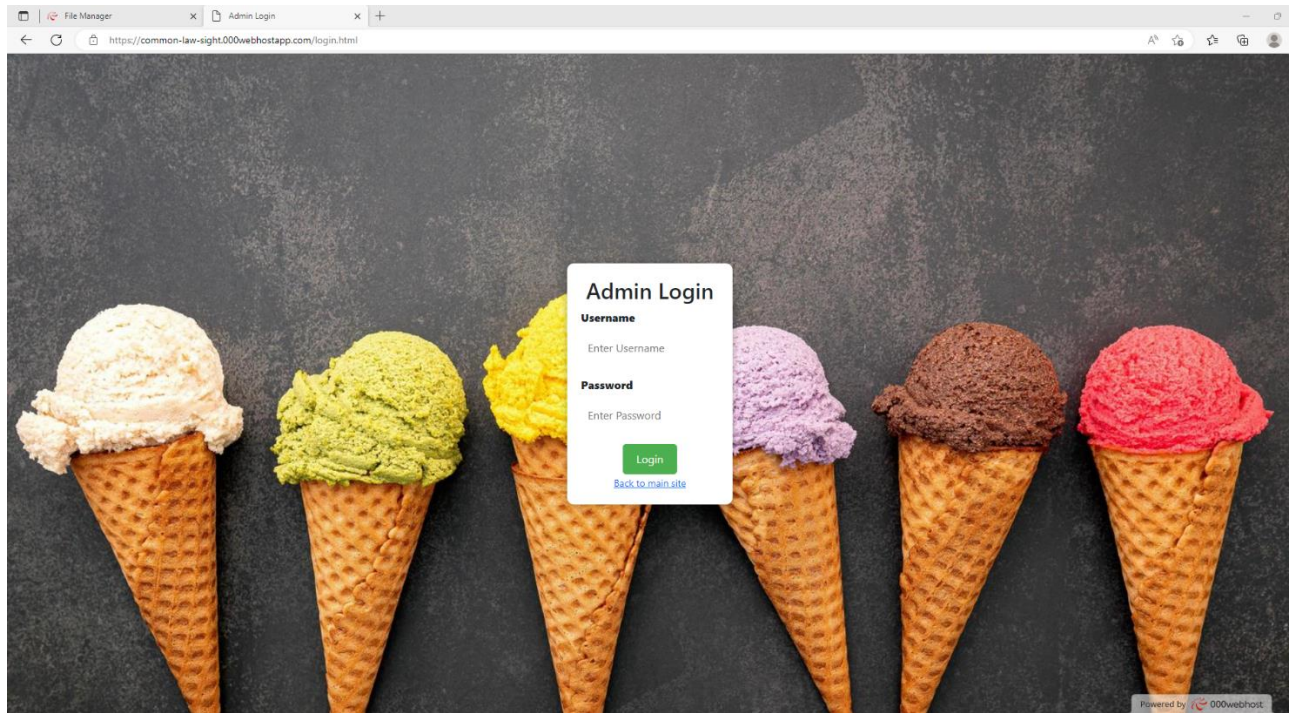


Powered by 000webhost

Log In Page (login.html)

Github: [Admin Login \(phoebeevans.github.io\)](https://phoebeevans.github.io)

/* To log in, click the Login button. No username or password is needed. */



Admin Side Homepage (admin-index.html)

Github: [Ultimate Ice Cream Administrator \(phoebeevans.github.io\)](https://phoebeevans.github.io/Ultimate-Ice-Cream-Administrator/)

The screenshot displays the Admin Side Homepage (admin-index.html) of the Ultimate Ice Cream Administrator. The interface features a sidebar on the left with navigation icons for Home, Dashboard, and a menu. The main content area is divided into several sections:

- To-Do List:** Contains two items, each with a placeholder text "Lorem ipsum dolor sit amet." and a date "Added 1 month ago" or "Added 3 months ago".
- Active Products:** A table showing the following data:

ID	Name	Quantity (gal)	Vendor	Cost (\$)	Markup (%)
1	Vanilla Bean	32	Blue Bell	5.80	35
2	Chocolate	16	Blue Bell	5.80	35
3	Rocky Road	23	Blue Bell	6.00	35
4	Cookies N Cream	6	Blue Bell	6.00	35
5	Rainbow Sherbert	23	Blue Bell	5.80	30
- Backordered Products:** A section header for backordered products.
- Current Supplies:** A section header for current supplies.
- Latest Purchases:** A table showing the following data:

ID	Quantity Sold (gal)	Total (\$)	Date
347	3	16.76	03-09-2023
346	2	11.32	03-08-2023
345	4	21.04	03-08-2023
344	7	40.67	03-07-2023
343	4	15.65	03-07-2023
- Statistics:** A horizontal bar chart titled "HIGHEST SELLING FLAVORS THIS WEEK" showing the distribution of sales for different flavors: Chocolate, Cookies N Cream, Rocky Road, and Other.

The bottom right corner of the page indicates it is "Powered by 000webhost".

Admin Product Management Page (admin_product.html)

Github: [Ultimate Ice Cream Administrator \(phoebeevans.github.io\)](https://phoebeevans.github.io/Ultimate-Ice-Cream-Administrator/)

The screenshot displays the Admin Product Management Page (admin_product.html) of the Ultimate Ice Cream Administrator. The interface features a sidebar on the left with navigation icons for Home, Dashboard, and a menu. The main content area is divided into several sections:

- Active Products:** A table showing the following data:

ID	Name	Quantity (gal)	Vendor	Cost (\$)	Markup (%)
1	Vanilla Bean	32	Blue Bell	5.80	35
2	Chocolate	16	Blue Bell	5.80	35
3	Rocky Road	23	Blue Bell	6.00	35
4	Cookies N Cream	6	Blue Bell	6.00	35
5	Rainbow Sherbert	23	Blue Bell	5.80	30
- Backordered Products:** A section header for backordered products.
- Current Supplies:** A section header for current supplies.
- Operation on product:** A section with links for [Add Product](#), [Modify Product](#), [Find Product](#), [Remove Product](#), and [List Product](#).

Admin Product Management CRUD Pages

(add_product.html) [Adding a new Product \(phoebeevans.github.io\)](https://phoebeevans.github.io)

The screenshot shows a web browser window with the URL `https://common-law-sight.000webhostapp.com/product-management/add_product.html`. The page has a brown header with the text "Ultimate Ice Cream". On the left, there is a yellow sidebar with a list of actions: "Add Product", "Modify Product", "Find Product", "Remove Product", and "List Product". The main content area is light gray and contains a form for adding a new product. The form fields are: "Product Name" (with a placeholder "product_id"), "Product ID" (with the value "XX563"), "Distributor" (with the value "Distributor"), "Unit Price" (with the value "\$5"), "Quantity" (with the value "1"), and "Path Images" (with a "Choose File" button and the text "No file chosen"). At the bottom of the form, there is a "Save" button and a link "Return to admin console". The footer of the page is dark gray and contains the text "CS-334 Project".

(modify_product.html) [Modify Product \(phoebeevans.github.io\)](https://phoebeevans.github.io)

The screenshot shows a web browser window with the URL `https://common-law-sight.000webhostapp.com/product-management/modify_product.html`. The page has a brown header with the text "Ultimate Ice Cream". On the left, there is a yellow sidebar with a list of actions: "Add Product", "Modify Product", "Find Product", "Remove Product", and "List Product". The main content area is light gray and contains a form for modifying a product. The form fields are: "Enter Product ID" (with the value "XX563" and a "Find" button), "New Product Name" (with a placeholder "product_id"), "New Distributor" (with the value "Distributor"), "New Unit Price" (with the value "\$5"), "New Quantity" (with the value "1"), and "New Path" (with a "Choose File" button and the text "No file chosen"). At the bottom of the form, there is a "Modify" button and a link "Return to admin console". The footer of the page is dark gray and contains the text "CS-334 Project".

(find_product.html) [Find a new Product \(phoebeevans.github.io\)](https://phoebeevans.github.io)

The screenshot shows a web browser window with the URL `https://common-law-sight.000webhostapp.com/product-management/find_product.html`. The page has a brown header with the text "Ultimate Ice Cream". On the left, there is a yellow sidebar with a list of actions: "Add Product", "Modify Product", "Find Product", "Remove Product", and "List Product". The main content area is light gray and contains a form for finding a product. The form has a single field "Enter Product ID" with the value "XX563" and a "Show" button. Below the button, there is a link "Return to admin console". The footer of the page is dark gray and contains the text "CS-334 Project".

(remove_product.html) [Remove Product \(phoebeevans.github.io\)](https://phoebeevans.github.io)

Ultimate Ice Cream

Add Product
Modify Product
Find Product
Remove Product
List Product

Enter Product ID
 [Return to admin console](#)

CS-334 Project

(list_product.html) [Listing Product \(phoebeevans.github.io\)](https://phoebeevans.github.io)

Ultimate Ice Cream

Add Product
Modify Product
Find Product
Remove Product
List Product

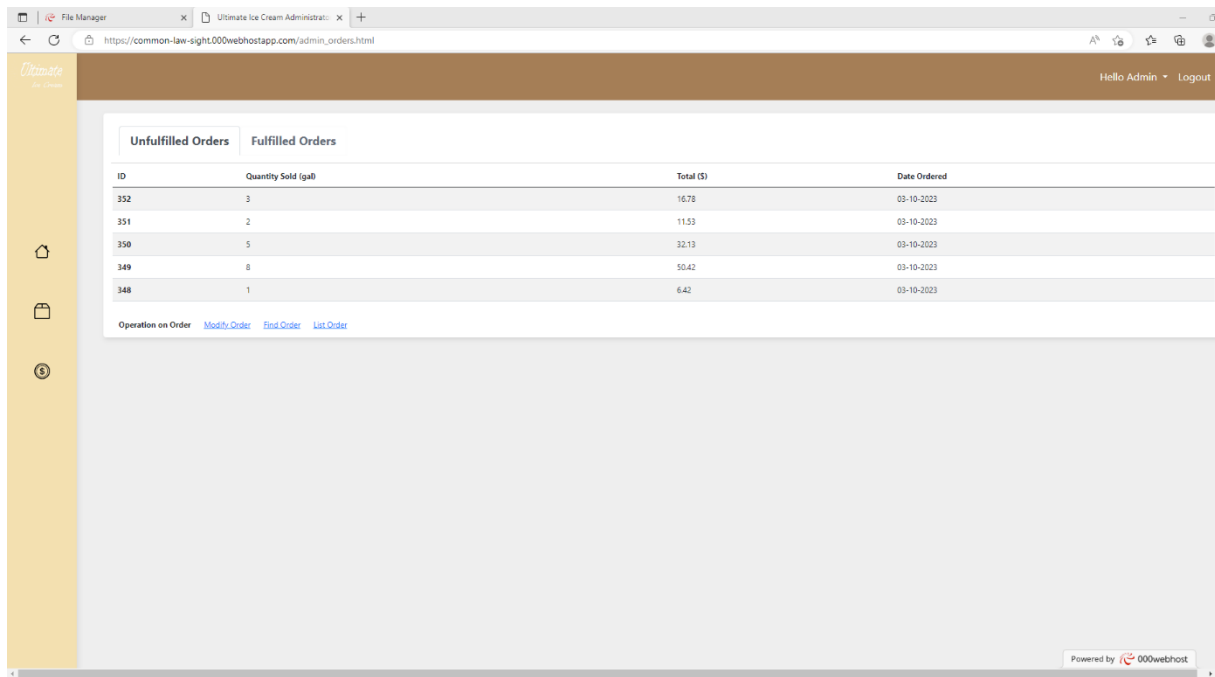
ID	Product Name	Distributor	Unit Price	Quantity
1	Product Name 1	Distributor 1	10	12
1	Product Name 1	Distributor 1	10	12
1	Product Name 1	Distributor 1	10	12
1	Product Name 1	Distributor 1	10	12
1	Product Name 1	Distributor 1	10	12

[Return to admin console](#)

CS-334 Project

Admin Order Management Page (admin_orders.html)

Github: [Ultimate Ice Cream Administrator \(phoebeevans.github.io\)](https://github.com/phoebeevans/ultimate-ice-cream-administrator)

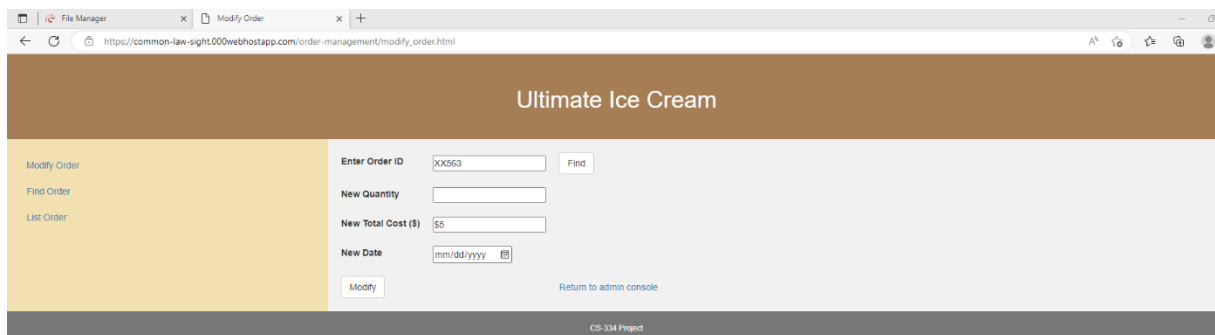


The screenshot shows a web browser displaying the 'Ultimate Ice Cream Administrator' interface. The page title is 'Ultimate Ice Cream Administrator' and the URL is 'https://common-law-sight.000webhostapp.com/admin_orders.html'. The page features a sidebar with a home icon, a folder icon, and a dollar sign icon. The main content area has a header with 'Hello Admin' and a 'Logout' link. Below the header, there are two tabs: 'Unfulfilled Orders' and 'Fulfilled Orders'. The 'Unfulfilled Orders' tab is active, showing a table of orders. The table has four columns: 'ID', 'Quantity Sold (gall)', 'Total (\$)', and 'Date Ordered'. The table contains five rows of data. Below the table, there are links for 'Modify Order', 'Find Order', and 'List Order'. The footer of the page says 'Powered by 000webhost'.

ID	Quantity Sold (gall)	Total (\$)	Date Ordered
352	3	16.78	03-10-2023
351	2	11.53	03-10-2023
350	5	32.13	03-10-2023
349	8	50.42	03-10-2023
348	1	6.42	03-10-2023

Admin Order Management CRUD Pages

(modify_order.html) [Modify Order \(phoebeevans.github.io\)](https://github.com/phoebeevans/ultimate-ice-cream-administrator)



The screenshot shows a web browser displaying the 'Ultimate Ice Cream Administrator' interface. The page title is 'Ultimate Ice Cream Administrator' and the URL is 'https://common-law-sight.000webhostapp.com/order-management/modify_order.html'. The page features a sidebar with a home icon, a folder icon, and a dollar sign icon. The main content area has a header with 'Ultimate Ice Cream'. Below the header, there are links for 'Modify Order', 'Find Order', and 'List Order'. The 'Modify Order' link is active, showing a form to update an order. The form has four fields: 'Enter Order ID' (with value 'XX563'), 'New Quantity', 'New Total Cost (\$)' (with value '\$5'), and 'New Date' (with value 'mm/dd/yyyy'). There is a 'Find' button next to the 'Enter Order ID' field, a 'Modify' button at the bottom, and a link 'Return to admin console'.

Ultimate Ice Cream

Modify Order

Find Order

List Order

Enter Order ID: Find

New Quantity:

New Total Cost (\$):

New Date:

Modify

[Return to admin console](#)

CS-334 Project

(find_order.html) [Find an Order \(phoebeevans.github.io\)](https://phoebeevans.github.io)

Ultimate Ice Cream

Modify Order
Find Order
List Order

Enter Order ID

Show

[Return to admin console](#)

CS-334 Project

(list_order.html) [Listing Order \(phoebeevans.github.io\)](https://phoebeevans.github.io)

Ultimate Ice Cream

Modify Order
Find Order
List Order

Order id	Quantity	Total (\$)	Date Ordered
1	Distributor 1	10	12
1	Distributor 1	10	12
1	Distributor 1	10	12
1	Distributor 1	10	12
1	Distributor 1	10	12

[Return to admin console](#)

CS-334 Project