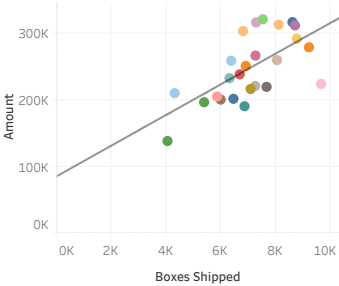


Business Summary

Amount	6,183,625
Boxes Shipped	177,007
Count of Chocolate Sales...	1,094

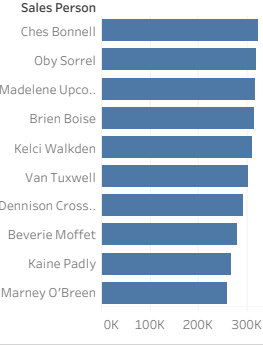
<Boxes shipped vs sales>



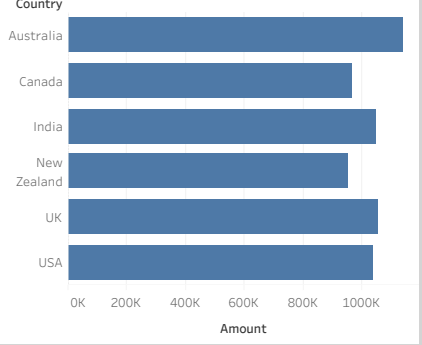
<Sales trend over Time>

Product	Date							
	January	February	March	April	May	June	July	August
50% Dark B...	55,818	31,752	45,241	47,789	28,217	35,147	48,118	49,630
70% Dark B...	48,097	45,815	20,755	31,920	20,118	30,730	11,998	2,177
85% Dark B...	273	35,763	7,917	36,414	30,513	66,675	24,465	97,209
99% Dark & ...	71,883	22,428	12,418	7,483	67,193	26,894	46,697	44,800
After Nines	55,510	5,250	35,392	52,437	18,725	30,618	23,072	40,327
Almond Cho...	34,461	28,308	24,549	26,320	41,118	43,351	46,858	32,571
Baker's Cho...	60,830	21,035	22,477	37,737	27,839	14,770	5,978	58,947
Caramel St...	32,487	16,387	14,182	34,111	49,693	34,258	24,948	25,522
Choco Coat...	30,737	7,126	44,730	24,801	33,831	24,458	19,537	56,266
Drinking Co...	23,170	38,003	43,974	14,455	44,317	23,534	68,733	469
Eclairs	50,218	44,429	56,413	45,794	20,538	36,904	32,410	25,739
Fruit & Nut ...	44,422	16,366	19,740	29,904	15,736	87,682	32,158	13,139
Manuka Ho...	24,017	43,246	35,378	39,004	27,139	54,502	31,962	20,293
Milk Bars	18,026	54,516	43,488	11,410	23,135	47,388	55,381	4,690

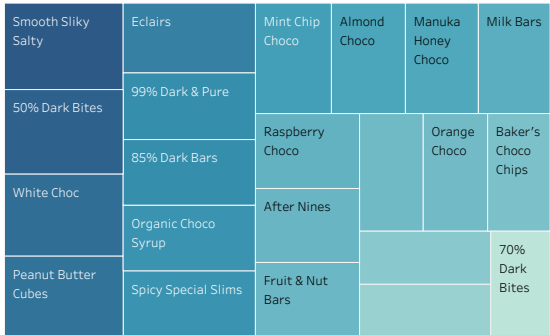
<Top 10 Salespersons>



<Sales by Country>



<Sales by Product>



- Sales Person
- Andria Kimpton
  - Barr Faughny
  - Beverie Moffet
  - Brien Boise
  - Camilla Castle
  - Ches Bonnell
  - Curtice Advani
  - Dennison Crosswaite
  - Dotty Strutley
  - Gigi Bohling
  - Gunar Cockshoot
  - Husein Augar
  - Jan Morforth
  - Jehu Rudeforth
  - Kaine Padly
  - Karlen McCaffrey
  - Kelci Walkden
  - Madelene Upcott
  - Mallorie Waber
  - Marney O'Brien
  - Oby Sorrel
  - Rafaelita Blaksland
  - Roddy Speechley
  - Van Tuxwell
  - Wilone O'Kielt