



# Home

## Coins

## History

## Total Market Cap of All Coins

# \$3.6T

## Total Coins

21

## Total Entries

61.31K

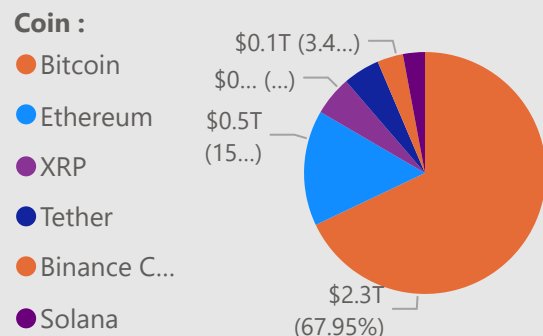
### Top Coin By Average Price

# Bitcoin

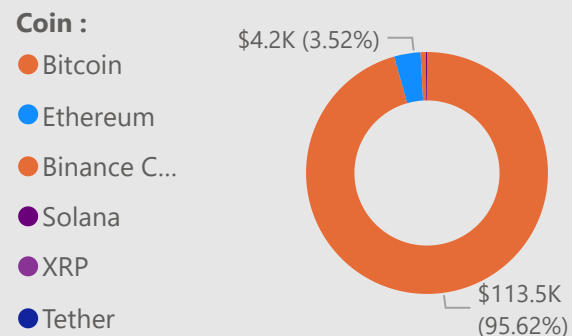
## Current Bitcoin Price

# 121.85K

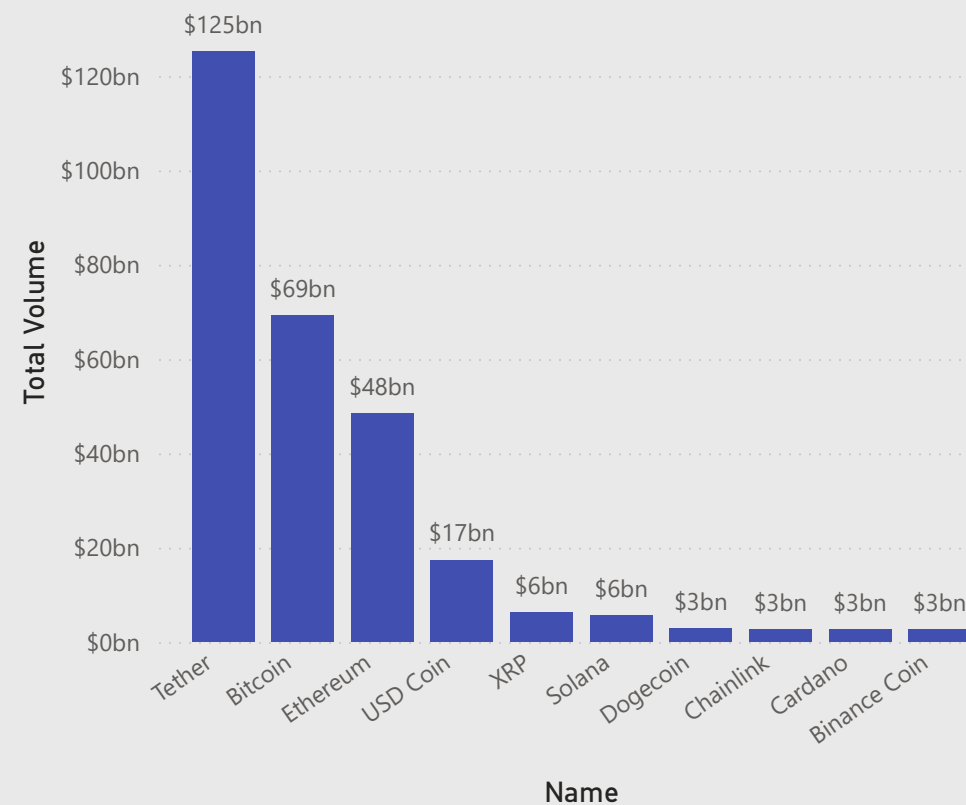
## MARKET CAP OF TOP 6 COINS 24h



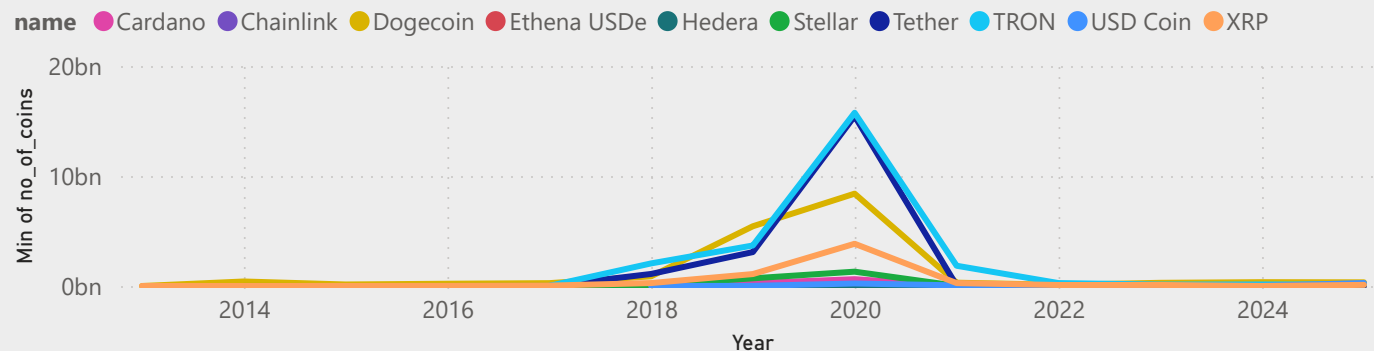
### PRICE OF TOP 6 COINS IN LAST 24h




### TOTAL VOLUME OF COINS IN LAST 24h



## MOST TRADED COINS



 Avalanche


 Binance Coin


 Bitcoin


 Bitcoin Cash


 Cardano

 Chainlink

 Dogecoin

 Ethereum

 Hedera

 Litecoin

 BTC

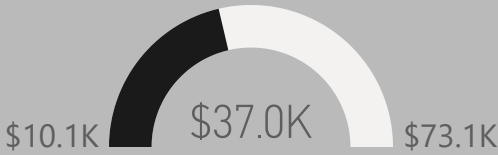
PRICE

\$37.0K

MARKET CAP

\$2.3T

LOW-AVERAGE-HIGH



1M

1Y

24h

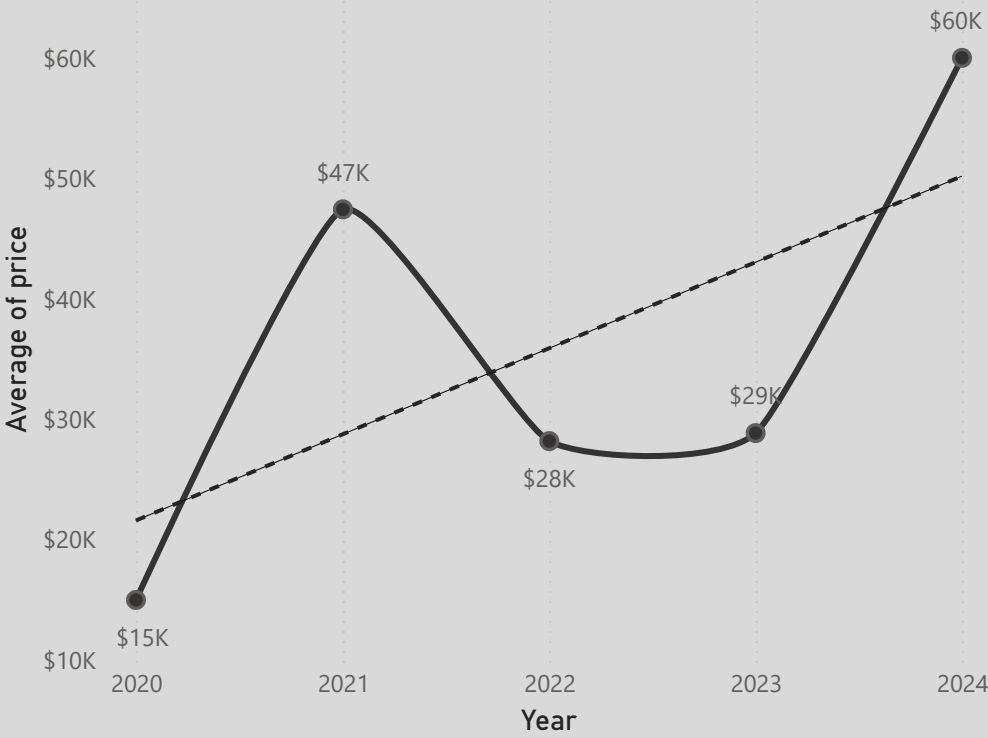
3M

5M

5Y

7D

AVERAGE PRICE BY YEAR



Symbol	Year	Month	Day	Price
BTC	2020	August	20	\$11,878.4
BTC	2020	August	21	\$11,592.5
BTC	2020	August	22	\$11,681.8
BTC	2020	August	23	\$11,664.8
BTC	2020	August	24	\$11,774.6
BTC	2020	August	25	\$11,366.1
BTC	2020	August	26	\$11,488.4
BTC	2020	August	27	\$11,323.4
BTC	2020	August	28	\$11,542.5
BTC	2020	August	29	\$11,506.9

[Avalanche](#)[Binance Coin](#)[Bitcoin](#)[Bitcoin Cash](#)[Cardano](#)[Chainlink](#)[Dogecoin](#)[Ethereum](#)[Hedera](#)[Hyperliquid](#)

# ADA

[1M](#)[1Y](#)[24h](#)[3M](#)[5M](#)[5Y](#)[7D](#)

AVERAGE PRICE

## \$0.5

AVERAGE MARKET CAP

## \$32.6bn

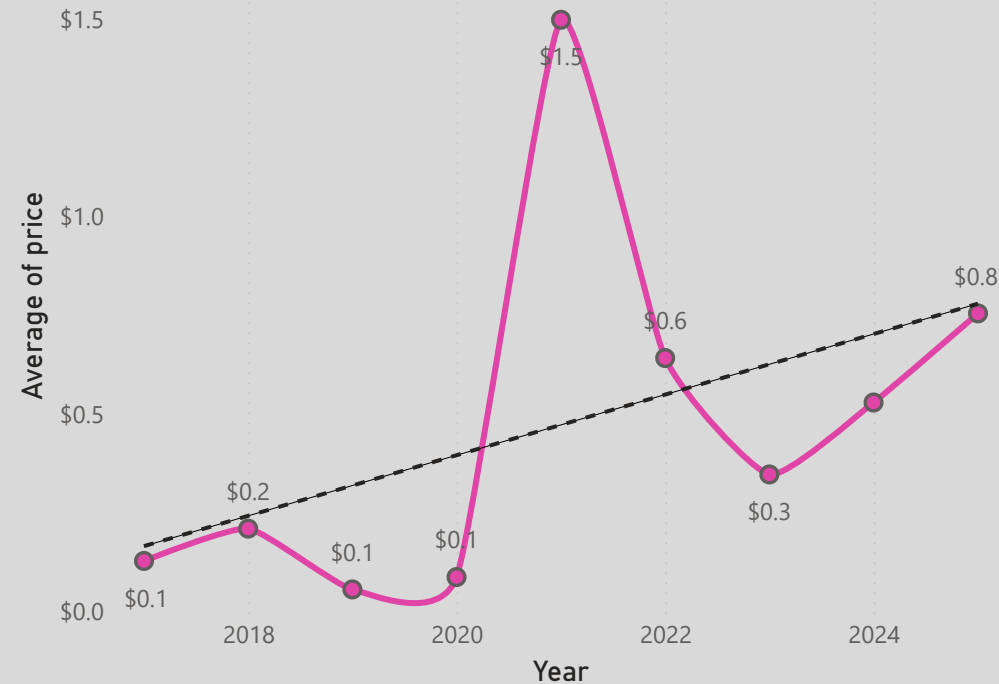
HIGHEST PRICE

## \$3.0

LOWEST PRICE

## \$0.0

AVERAGE PRICE BY YEAR

name ● Cardano

HISTORICAL VOLUME BY PERIOD

name ● Cardano