

Overview of Sales Report 2014-2017

Record Count
2,102
↑ 5.5%

Total Sales
470.5K
↓ -2.8%

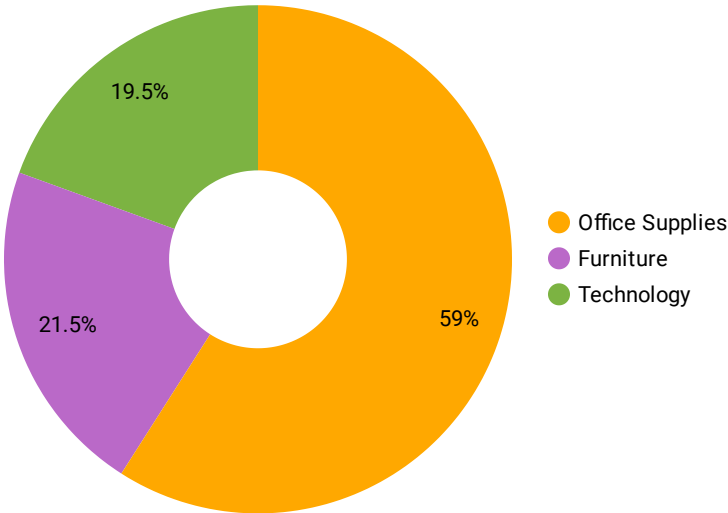
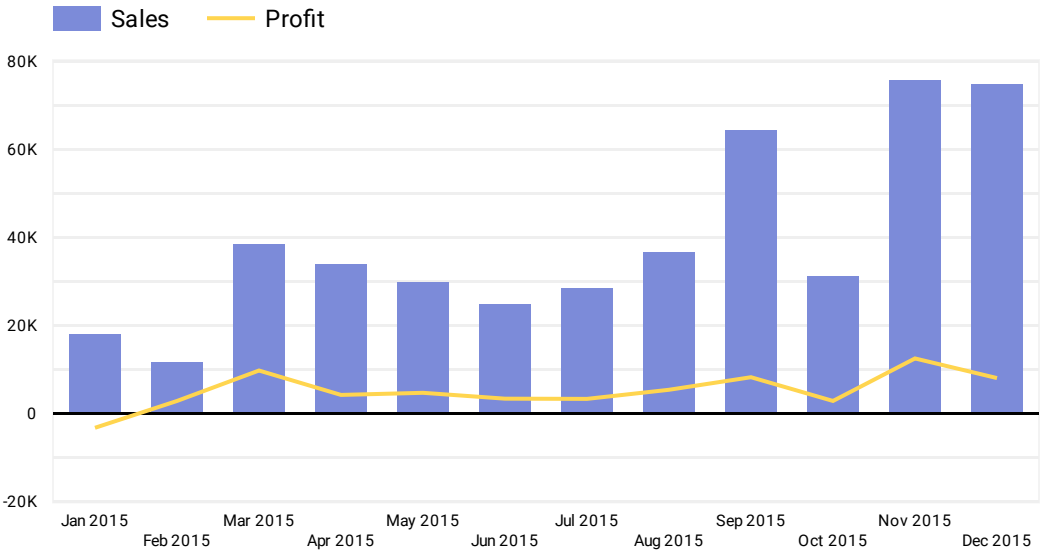
Total Profit
61.6K
↑ 24.4%

% Profit
13.1%
↑ 28.0%

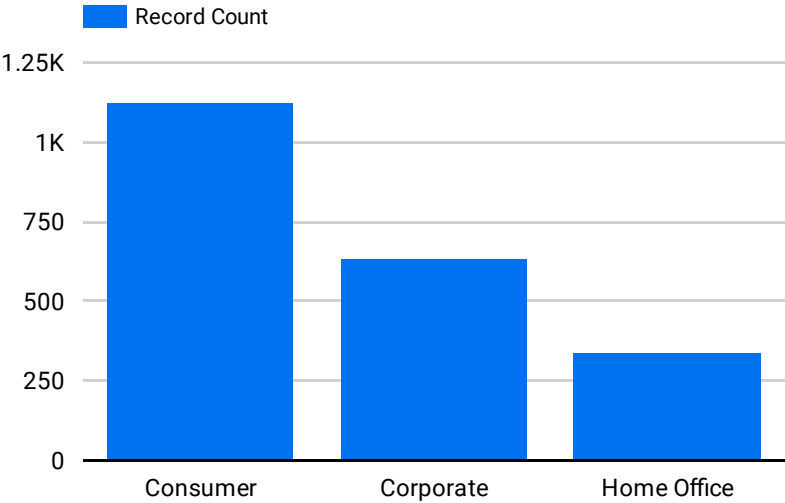
Total Quantity
8.0K
↑ 5.2%

Jan 1, 2015 - Dec 31, 2015

State



Customer ID	Postal Code	State	City	Record Count	AVG Sales	AVG Profit
1. Zuschuss ...	37421	Tennessee	Chattanooga	1	16.72	3.34
2. Zuschuss ...	32216	Florida	Jacksonville	2	419.97	28.25
3. Zuschuss ...	47374	Indiana	Richmond	2	165.54	73.41
4. Zuschuss ...	90036	California	Los Angeles	1	61.44	16.59
5. Zuschuss ...	94109	California	San Francisco	3	81.59	8.63
6. Zuschuss ...	10024	New York	New York City	1	43.92	12.74
7. Zuschuss ...	47201	Indiana	Columbus	2	858.08	205.1
8. Zuschuss ...	97301	Oregon	Salem	4	33.18	-5.54



Overview of Sales Report 2014-2017

Segment ▼

