



[MF] - Percentage of changes of fvf\_tot (WM) - Cluster 2


Superior Cerebellar Pedunculus L



Inferior Cerebellar Pedunculus L



Cingulum subsection Temporal L



0 2 4 6 8 10 12 14 16  
Variation [%]