





























































Ranking		Company Name	Ticker	Div. Adj Share Price June 30, 2017	Share Price June 30, 2020	3-Year Performance (%)	Market Cap (C\$) June 30, 2017	Market Cap (C\$) June 30, 2020	Sector	Sub Sector	HQ Location	HQ Region	Interlisted	TSX Venture Grad	Former CPC
1		Shopify Inc.	SHOP	112.94	1,291.15	1043%	9,524,539,438	138,629,492,936	Technology & Clean Technology		ON	Canada	NYSE		
2		Ballard Power Systems Inc.	BLDP	3.74	20.89	459%	655,132,266	5,092,449,347	Technology & Clean Technology		BC	Canada	NasdaqGM		
3		Cronos Group Inc.	CRON	1.71	8.18	378%	224,800,170	2,853,675,773	Life Sciences	Cannabis	ON	Canada	NasdaqGM	•	•
4		Kirkland Lake Gold Ltd.	KL	12.06	55.90	363%	2,581,987,928	15,497,990,693	Mining		ON	Canada	NYSE, ASX		
5		Alacer Gold Corp.	ASR	2.08	9.33	349%	609,526,041	2,750,365,556	Mining		CO	USA	ASX	•	
6		International Tower Hill Mines Ltd.	ITH	0.62	2.43	292%	100,555,923	455,804,021	Mining		CO	USA	NYSE MKT	•	
7		Wesdome Gold Mines Ltd.	WDO	3.05	11.73	285%	407,950,847	1,623,956,706	Mining		ON	Canada			
8		Dundee Precious Metals Inc.	DPM	2.40	8.94	273%	431,826,489	1,617,256,585	Mining		ON	Canada			
9		Teranga Gold Corporation	TGZ	3.51	12.30	250%	376,782,870	2,060,721,890	Mining		ON	Canada			
10		Cargojet Inc.	CJT	45.93	160.00	248%	494,850,525	2,492,013,440	Industrial Products & Services		ON	Canada			
11		Neptune Wellness Solutions Inc.	NEPT	1.10	3.79	245%	86,433,852	400,676,484	Life Sciences	Cannabis	Quebec	Canada	NasdaqCM	•	
12		Trilogy Metals Inc.	TMQ	0.80	2.70	238%	84,443,591	379,797,479	Mining		BC	Canada	NYSE MKT		
13		Village Farms International Inc.	VFF	2.17	6.48	199%	84,448,325	365,377,509	Technology & Clean Technology	Cannabis	NJ	USA	NasdaqCM		
14		Orla Mining Ltd.	OLA	1.31	3.82	192%	167,995,804	857,620,113	Mining		BC	Canada		•	•
15		Enghouse Systems Limited	ENGH	25.44	72.50	185%	1,416,351,878	3,987,276,990	Technology & Clean Technology		ON	Canada			
16		Trisura Group Ltd.	TSU	21.70	61.25	182%	125,860,000	628,968,226	Financial Services		ON	Canada			
17		Aurinia Pharmaceuticals Inc.	AUP	7.95	22.04	177%	663,252,059	2,482,258,042	Life Sciences		BC	Canada	NasdaqGM	•	
18		Canopy Growth Corporation	WEED	7.97	21.99	176%	1,316,817,770	7,714,903,101	Life Sciences	Cannabis	ON	Canada	NYSE	•	•
19		Champion Iron Limited	CIA	1.00	2.69	169%	379,195,652	1,250,822,517	Mining		Australia	Australia/NZ/PNG	ASX		
20		Goodfood Market Corp.	FOOD	1.77	4.66	163%	84,411,627	271,731,725	Consumer Products & Services		Quebec	Canada		•	•
21		Sandstorm Gold Ltd.	SSL	5.01	13.03	160%	761,491,288	2,465,426,926	Mining		BC	Canada	NYSE	•	•
22		Real Matters Inc.	REAL	10.65	26.48	149%	925,084,006	2,235,742,810	Technology & Clean Technology		ON	Canada			
23		Wheaton Precious Metals Corp.	WPM	24.52	59.71	144%	11,380,716,454	26,766,236,212	Mining		BC	Canada	NYSE	•	•
24		Sprott Inc.	SII	20.10	48.79	143%	566,751,162	1,237,103,920	Financial Services		ON	Canada			
25		Yamana Gold Inc.	YRI	3.04	7.38	142%	2,967,626,846	7,023,010,101	Mining		ON	Canada	NYSE		
26		Kinaxis Inc.	KXS	80.74	194.06	140%	2,041,871,000	5,148,007,767	Technology & Clean Technology		ON	Canada			
27		Constellation Software Inc.	CSU	652.07	1,532.89	135%	14,376,545,867	32,484,284,422	Technology & Clean Technology		ON	Canada			
28		Lundin Gold Inc.	LUG	5.50	12.74	132%	84,448,325	2,928,481,157	Mining		BC	Canada	Nasdaq Nordic	•	
29		SSR Mining Inc.	SSRM	12.59	28.93	130%	1,504,892,054	3,565,385,216	Mining		BC	Canada	NasdaqGM	•	
30		Richards Packaging Income Fund	RPI.UN	26.91	61.59	129%	325,843,361	691,656,131	Industrial Products & Services		ON	Canada			

Rang		Société	Symbole	Cours de l'action ajusté en fonction du dividende 30 juin 2017	Cours de l'action 30 juin 2020	Rendement sur 3 ans (%)	Capitalisation boursière (\$ CA) 30 juin 2017	Capitalisation boursière (\$ CA) 30 juin 2020	Secteur	Sous-secteur	Siège social	Région	Titres intercotés	Société provenant de la TSXV	Ancienne SCD
1		Shopify Inc.	SHOP	112,94	1 291,15	1 043 %	9 524 539 438	138 629 492 936	Technologies et technologies propres		ON	Canada	NYSE		
2		Ballard Power Systems Inc.	BLDP	3,74	20,89	459 %	655 132 266	5 092 449 347	Technologies et technologies propres		C.-B.	Canada	NasdaqGM		
3		Cronos Group Inc.	CRON	1,71	8,18	378 %	224 800 170	2 853 675 773	Sciences de la vie	Cannabis	ON	Canada	NasdaqGM	•	•
4		Kirkland Lake Gold Ltd.	KL	12,06	55,90	363 %	2 581 987 928	15 497 990 693	Mines		ON	Canada	NYSE, ASX		
5		Alacer Gold Corp.	ASR	2,08	9,33	349 %	609 526 041	2 750 365 556	Mines		CO	É.-U.	ASX	•	
6		International Tower Hill Mines Ltd.	ITH	0,62	2,43	292 %	100 555 923	455 804 021	Mines		CO	É.-U.	NYSE MKT	•	
7		Mines d’Or Wesdome	WDO	3,05	11,73	285 %	407 950 847	1 623 956 706	Mines		ON	Canada			
8		Métaux Précieux Dundee	DPM	2,40	8,94	273 %	431 826 489	1 617 256 585	Mines		ON	Canada			
9		Teranga Gold Corporation	TGZ	3,51	12,30	250 %	376 782 870	2 060 721 890	Mines		ON	Canada			
10		Cargojet Inc.	CJT	45,93	160,00	248 %	494 850 525	2 492 013 440	Produits et services destinés à l’industrie		ON	Canada			
11		Neptune Solutions Bien-être Inc.	NEPT	1,10	3,79	245 %	86 433 852	400 676 484	Sciences de la vie	Cannabis	Québec	Canada	NasdaqCM	•	
12		Trilogy Metals Inc.	TMQ	0,80	2,70	238 %	84 443 591	379 797 479	Mines		C.-B.	Canada	NYSE MKT		
13		Village Farms International Inc.	VFF	2,17	6,48	199 %	84 448 325	365 377 509	Technologies et technologies propres	Cannabis	NJ	É.-U.	NasdaqCM		
14		Orla Mining Ltd.	OLA	1,31	3,82	192 %	167 995 804	857 620 113	Mines		C.-B.	Canada		•	•
15		Enghouse Systems Limited	ENGH	25,44	72,50	185 %	1 416 351 878	3 987 276 990	Technologies et technologies propres		ON	Canada			
16		Trisura Group Ltd.	TSU	21,70	61,25	182 %	125 860 000	628 968 226	Services financiers		ON	Canada			
17		Aurinia Pharmaceuticals Inc.	AUP	7,95	22,04	177 %	663 252 059	2 482 258 042	Sciences de la vie		C.-B.	Canada	NasdaqGM	•	
18		Canopy Growth Corporation	WEED	7,97	21,99	176 %	1 316 817 770	7 714 903 101	Sciences de la vie	Cannabis	ON	Canada	NYSE	•	•
19		Les Mines de Fer Champion Limitée	CIA	1,00	2,69	169 %	379 195 652	1 250 822 517	Mines		Australie	Australie, Nouvelle-Zélande, Papouasie-Nouvelle-Guinée	ASX		
20		Marché Goodfood Corp.	FOOD	1,77	4,66	163 %	84 411 627	271 731 725	Produits et services destinés aux consommateurs		Québec	Canada		•	•
21		Sandstorm Gold Ltd.	SSL	5,01	13,03	160 %	761 491 288	2 465 426 926	Mines		C.-B.	Canada	NYSE	•	•
22		Real Matters Inc.	REAL	10,65	26,48	149 %	925 084 006	2 235 742 810	Technologies et technologies propres		ON	Canada			
23		Wheaton Precious Metals Corp.	WPM	24,52	59,71	144 %	11 380 716 454	26 766 236 212	Mines		C.-B.	Canada	NYSE	•	•
24		Sprott Inc.	SII	20,10	48,79	143 %	566 751 162	1 237 103 920	Services financiers		ON	Canada			
25		Société Aurifère Yamana	YRI	3,04	7,38	142 %	2 967 626 846	7 023 010 101	Mines		ON	Canada	NYSE		
26		Kinaxis Inc.	KXS	80,74	194,06	140 %	2 041 871 000	5 148 007 767	Technologies et technologies propres		ON	Canada			
27		Constellation Software Inc.	CSU	652,07	1 532,89	135 %	14 376 545 867	32 484 284 422	Technologies et technologies propres		ON	Canada			
28		Lundin Gold Inc.	LUG	5,50	12,74	132 %	84 448 325	2 928 481 157	Mines		C.-B.	Canada	Nasdaq Nordic	•	
29		SSR Mining Inc.	SSRM	12,59	28,93	130 %	1 504 892 054	3 565 385 216	Mines		C.-B.	Canada	NasdaqGM	•	
30		Richards Packaging Income Fund	RPI.UN	26,91	61,59	129 %	325 843 361	691 656 131	Produits et services destinés à l’industrie		ON	Canada			