































# Web Application Development

Aa Session	Created by
 <u>Part – 1 : HTML and CSS</u>	 Guruprakash
<u>HTML5 Basics and Basic Tags</u>	 Guruprakash
<u>Tables</u>	 Guruprakash
<u>Forms</u>	 Guruprakash
<u>HTML5 Tags</u>	 Guruprakash
<u>HTML Graphics</u>	 Guruprakash
<u>HTML Media</u>	 Guruprakash
<u>HTML APIs</u>	 Guruprakash
<u>Background, Borders, Margin, Box Model</u>	 Guruprakash
<u>Styling Text, Fonts</u>	 Guruprakash
<u>List, Links, Tables</u>	 Guruprakash
<u>CSS Overflow, Float, Inline Blocks</u>	 Guruprakash
<u>Pseudo-classes, Pseudo-elements</u>	 Guruprakash
<u>CSS Border Images, Rounded Corners</u>	 Guruprakash
 <u>Part – 2 : Java Script</u>	 Guruprakash
<u>Introduction to JavaScript</u>	 Guruprakash
<u>Variables, Control Statements, Loops</u>	 Guruprakash
<u>Arrays, String Handling</u>	 Guruprakash
<u>Functions in JavaScript</u>	 Guruprakash
<u>Inputting and Outputting from Form Elements to JavaScript</u>	 Guruprakash
<u>DOM Concept, Creating HTML Elements using JavaScript</u>	 Guruprakash
<u>Drawing 2D Shapes, Handling Events</u>	 Guruprakash
<u>Introduction to AJAX</u>	 Guruprakash
<u>jQuery</u>	 Guruprakash
 <u>Part – 3 : AngularJS</u>	 Guruprakash

Aa Session	👤 Created by
<u>Introduction to Single-Page Applications</u>	🕒 Guruprakash
<u>AngularJS as a framework for building SPAs</u>	🕒 Guruprakash
<u>Two-Way Data Binding</u>	🕒 Guruprakash
<u>MVC in AngularJS</u>	🕒 Guruprakash
<u>Controllers and User Inputs</u>	🕒 Guruprakash
<u>Loops and Iteration</u>	🕒 Guruprakash
<u>Client-Side Routing and Accessing URL Data</u>	🕒 Guruprakash
<u>Various Ways to Provide Data in AngularJS</u>	🕒 Guruprakash
📁 <u>Part – 4 : PHP &amp; MySQL</u>	🕒 Guruprakash
<u>Server-Side Scripting and Difference with Client-Side Scripting</u>	🕒 Guruprakash
<u>Introduction to PHP, Variables, Control Statements, Loops</u>	🕒 Guruprakash
<u>Arrays and String Handling</u>	🕒 Guruprakash
<u>PHP Forms and Global Variables</u>	🕒 Guruprakash
<u>Regular Expressions and Pattern Matching</u>	🕒 Guruprakash
<u>Database Programming: Inputting and Outputting Data from MySQL using PHP</u>	🕒 Guruprakash
<u>State Management in Web Applications: Cookies</u>	🕒 Guruprakash
<u>Application and Session State</u>	🕒 Guruprakash
📁 <u>Parts – 5 : XML</u>	🕒 Guruprakash
<u>Introduction to XML</u>	🕒 Guruprakash
<u>XML Tags, Elements, and Attributes</u>	🕒 Guruprakash
<u>Attribute Types in XML</u>	🕒 Guruprakash
<u>XML Validation: DTD and XSD</u>	🕒 Guruprakash
<u>XML DOM (Document Object Model)</u>	🕒 Guruprakash