

Ferreted Away

A Revolution in Student Sales

Lab 2 Team C

Overview

The objective of this website is to enable students of University of Glasgow to sell and swap items from various categories. Sellers will be able to post images of the item for sale, along with a description and tentative price. Buyers can message sellers directly to arrange purchase of items listed on the site. Sellers can then respond and remove the item from sale.

Requirements

- User must be able to create/edit/delete their account
- User must be able to upload images of the item they have for sale
- User must be able to upload a description for each item they have to sell
- User must be able to state a tentative price for the item they have to sell
- Users must be able to message other users to arrange purchase of items
- Users must be able to search items by category and price
- Users must be able to remove items once they've been sold

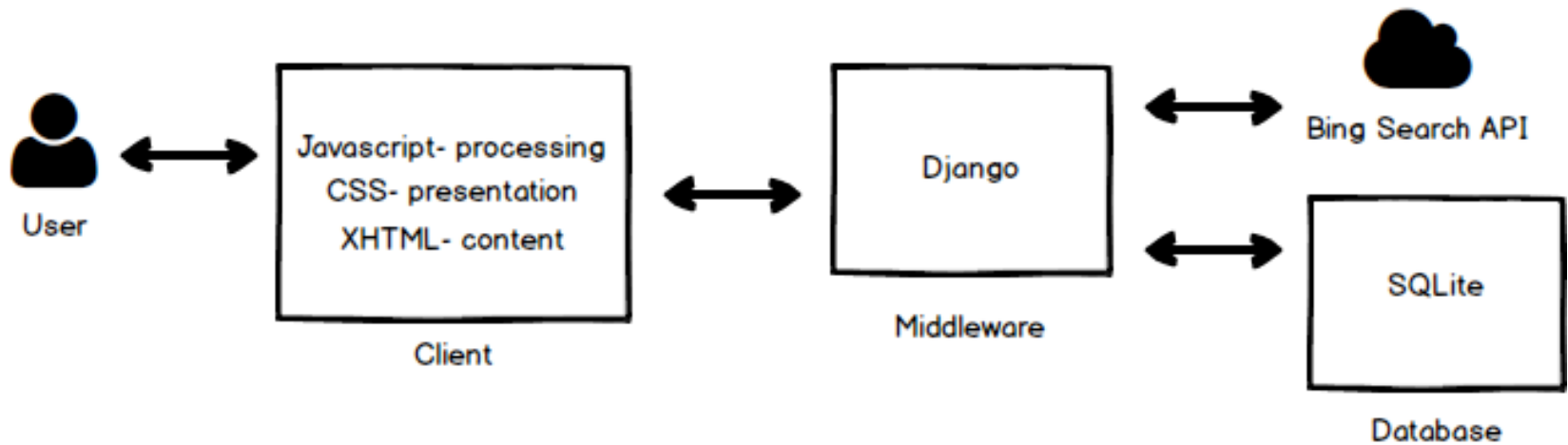
User Persona 1- The Seller

Jim is a mature student at University of Glasgow and is trying to sell his fruit salad. He has previously tried selling his salad on Student Voice, but since this platform was not designed for the purpose of selling goods, he has had little success. He needs to be able to create and sign into a user account. He also needs to be able to list an item under a specific category, providing a description and price for the item, as well as upload a picture of the item for sale. He also needs the ability to message potential buyers to arrange the sale of items, as well as the ability to remove an item once it has been sold.

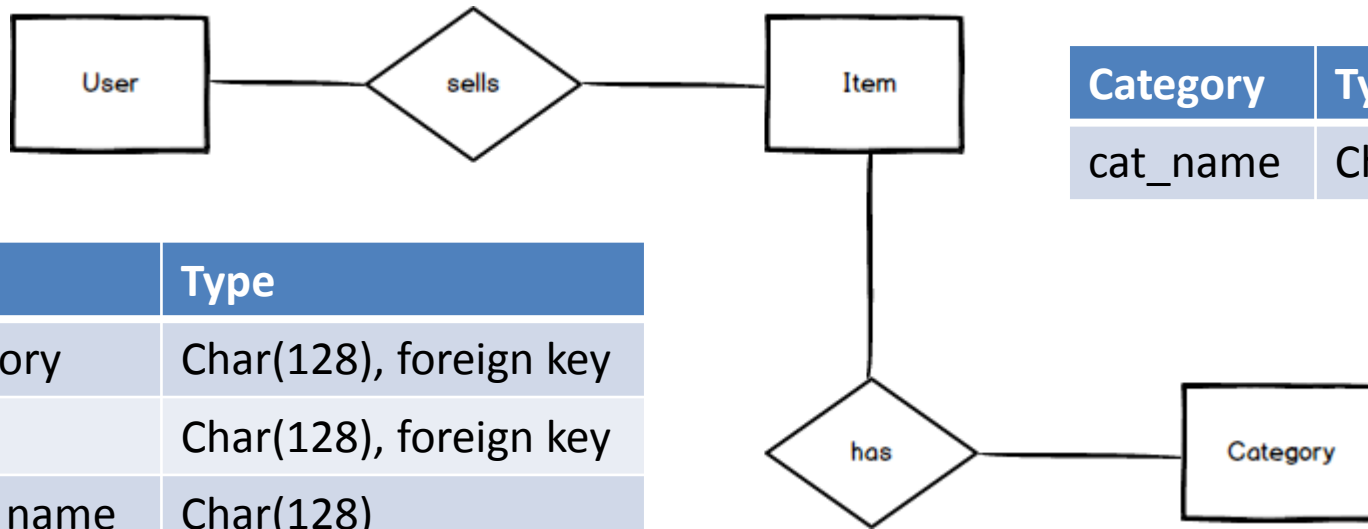
User Persona 2- The Buyer

John is a first year student and attempted to utilize the Student Voice webapp on the MyGlasgow site to purchase a bike. John saw multiple advertisements on that site selling bikes. He tried to get in contact with the sellers but was disappointed as the items had been sold weeks before. John was very disheartened by this fact. John decided to go onto the Ferreted Away site. John was then able to search by category and price and find a seller. He could view pictures uploaded by sellers, so was able to see the condition of the bikes. John could then message the seller to arrange purchase of his bike. After John bought the bike, the seller removed it from the site. John was very happy. John told his friends about this very revolutionary website.

System Architecture Diagram



ER Diagram

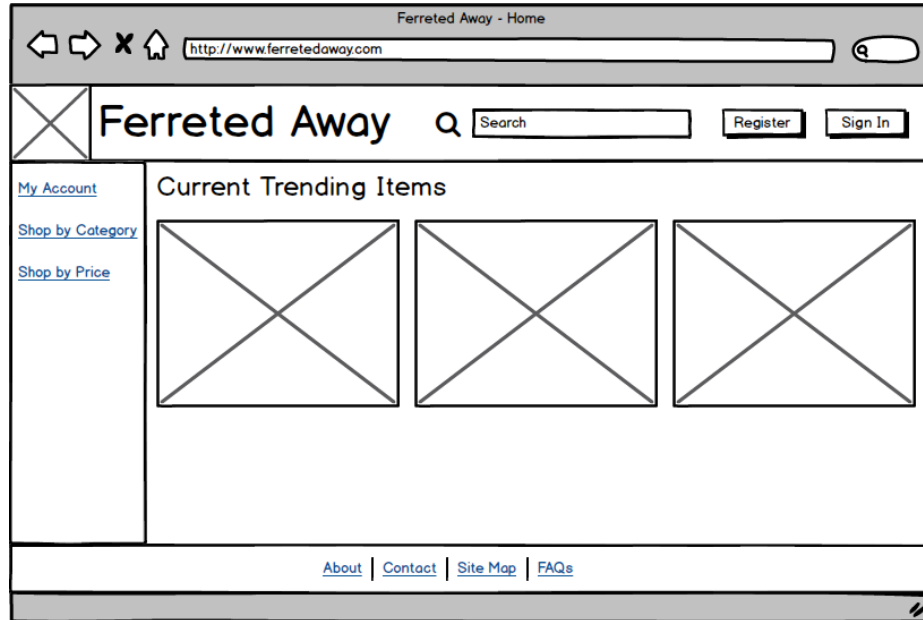


Item	Type
category	Char(128), foreign key
seller	Char(128), foreign key
item_name	Char(128)
price	integer
description	Char(350)
picture	picture
views	integer
date_added	datefield

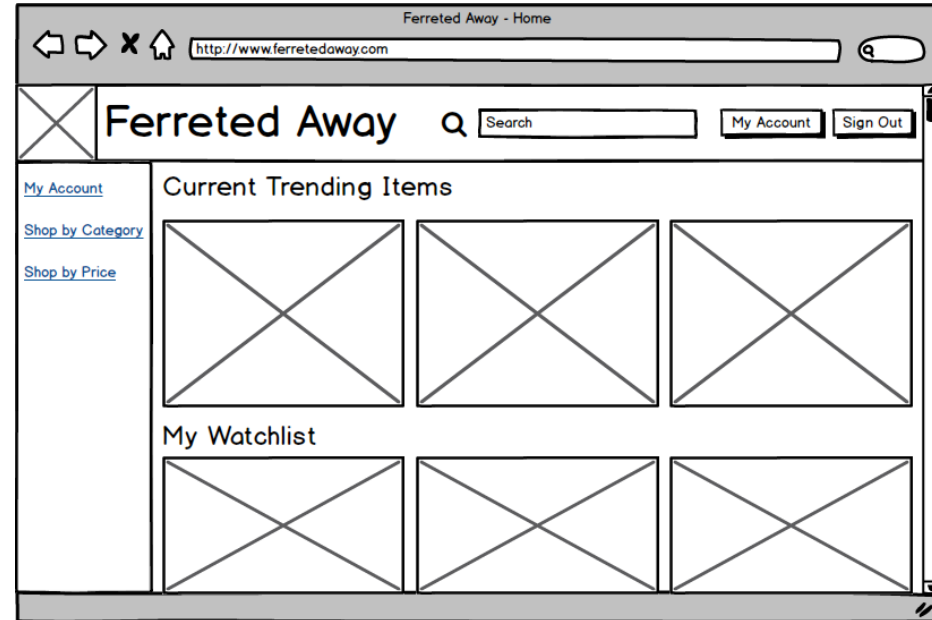
Category	Type
cat_name	Char(128)

User	Type
username	Char(128)
email	Char(128), formatted
password	Char(128)
profile_picture	picture

Wireframes

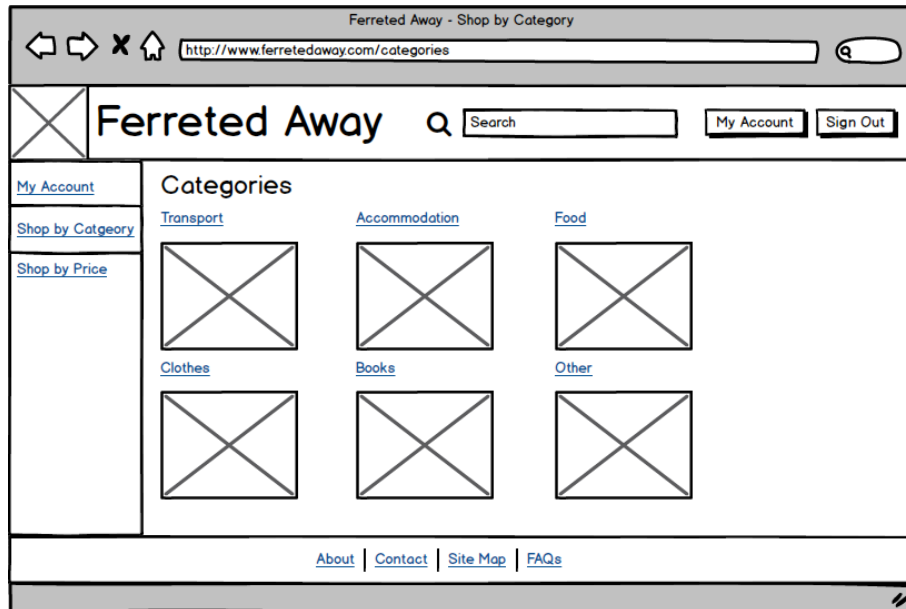


Home Page- User not Signed In
Shows the current 3 most viewed items on the site, with links to log in, create an account, or have a browse of the site.

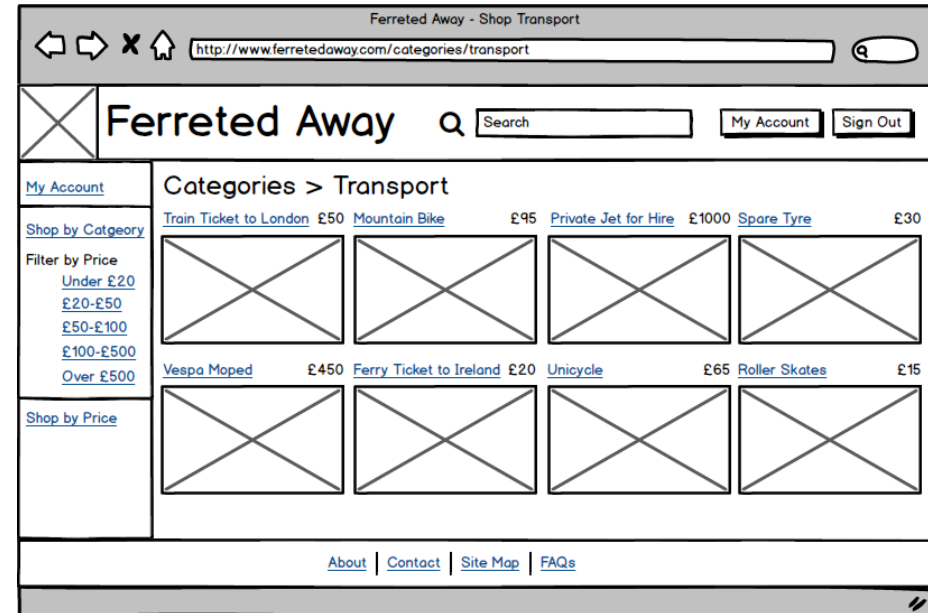


Home Page- User Signed In
In addition to the 3 most viewed items, it shows the 3 items which they most recently added to their watchlist, a list of items they are considering buying.

Wireframes

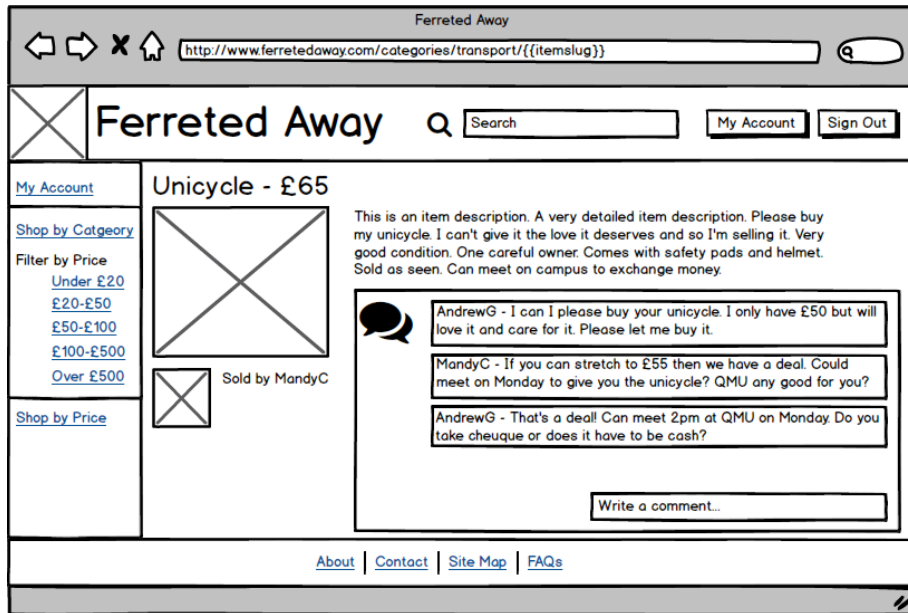


Browsing by Category
Allows users to search for items under a specific category.



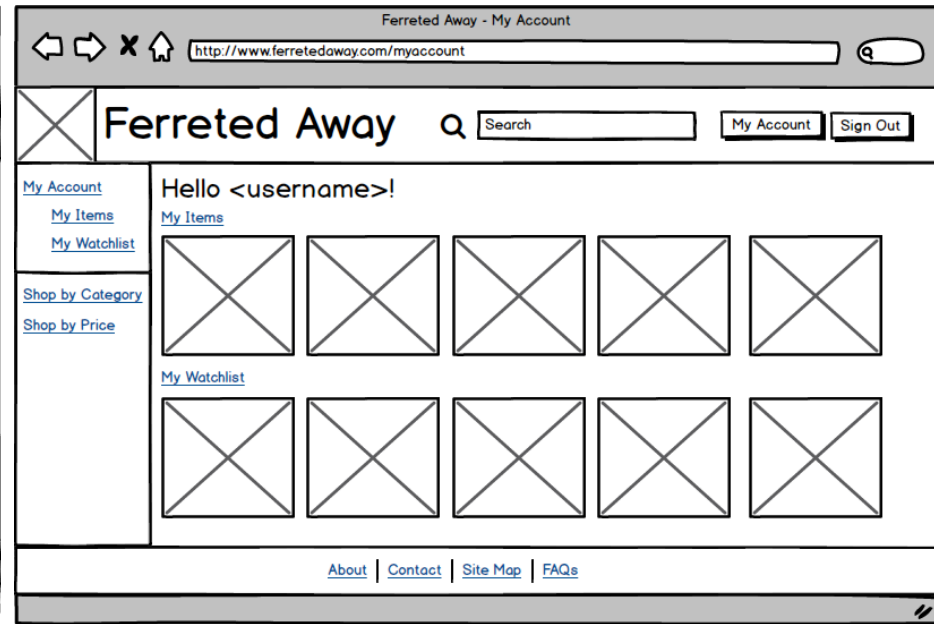
Browsing a Specific Category
Allows a user to see items listed under a specific category.

Wireframes



Shop Item

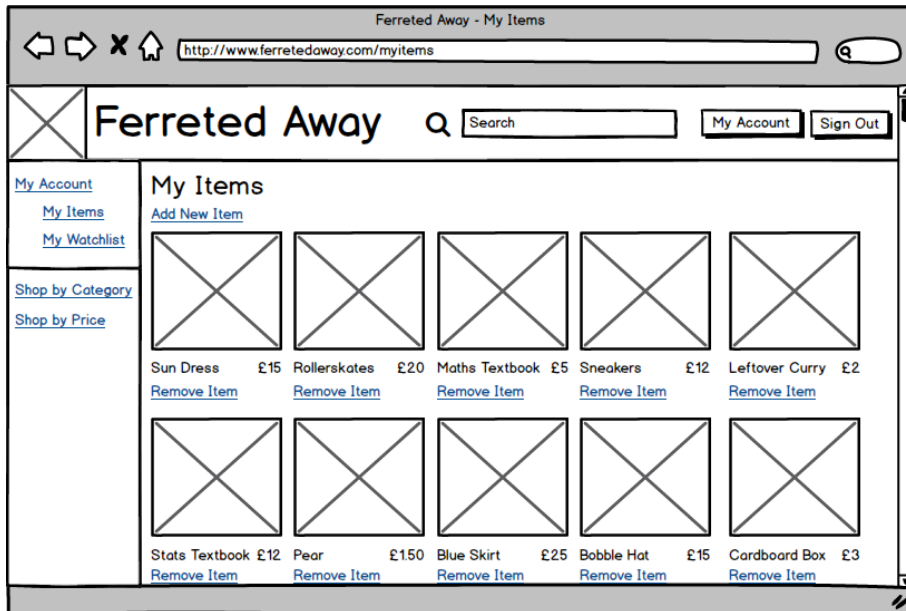
Provides a detailed item view, allows user to comment to arrange sale of the item.



My Account

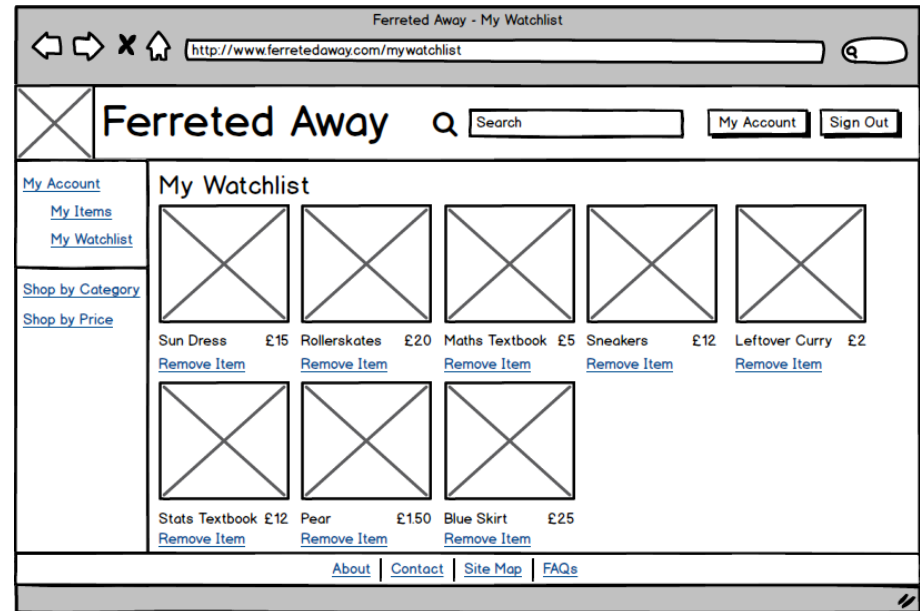
Shows user attributes related to their account. Shows the 5 items they most recently added for sale, and the 5 items most recently added to their watchlist.

Wireframes



My Items

Lists all items the user has for sale, and gives the user the ability to add and remove



My Watchlist

Lists all items in users watchlist, a list of items they are interested in buying, and gives the option to remove the item.

Wireframes

The wireframe shows a browser window with the URL `http://www.ferretedaway.com/additem`. The page header includes the site logo, a search bar, and links for 'My Account' and 'Sign Out'. The main content area is titled 'Add Item' and features a sidebar with links: 'My Account', 'My Items', 'My Watchlist', 'Shop by Category', and 'Shop by Price'. The main form includes a 'Category' dropdown menu, an 'Item Name' text input, a 'Price' text input, and a 'Description' text area. There is a 'Picture' section with an 'Upload Picture' button and a placeholder for the image. An 'Add Item' button is located at the bottom of the form. The footer contains links for 'About', 'Contact', 'Site Map', and 'FAQs'.

Add Item

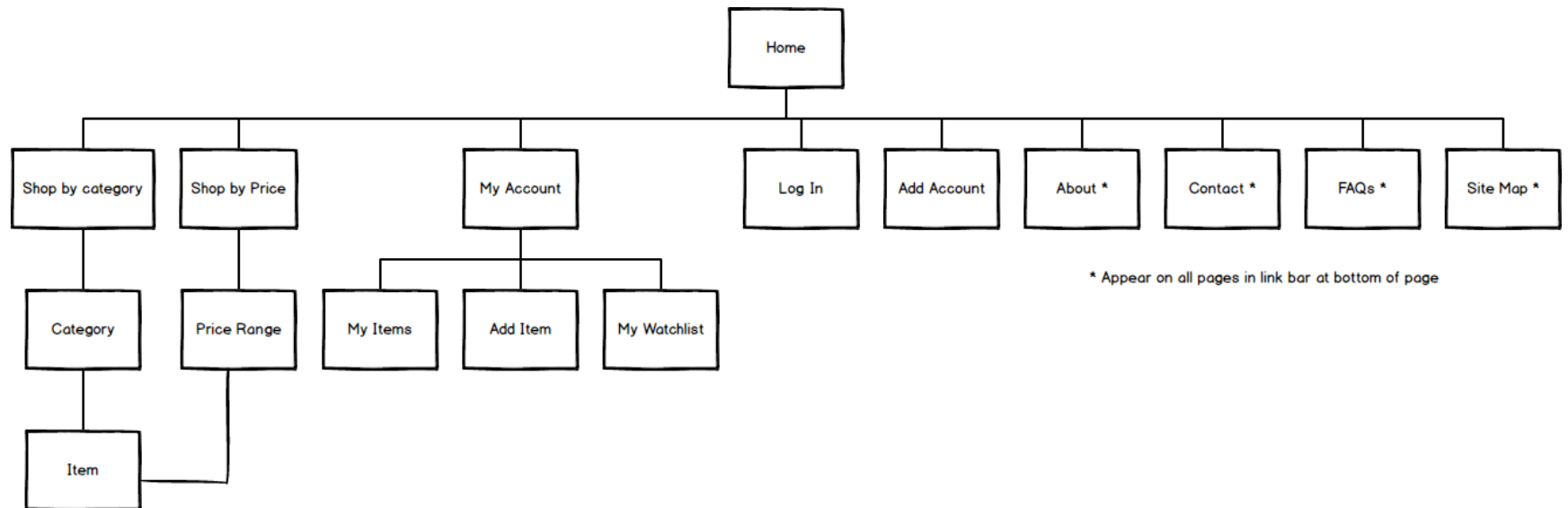
Allows user to list an item for sale, and add a description, price and picture of the item.

The wireframe shows a browser window with the URL `http://www.ferretedaway.com/addaccount`. The page header includes the site logo, a search bar, and links for 'Register' and 'Sign In'. The main content area is titled 'Add Account' and features a sidebar with links: 'My Account', 'My Items', 'My Watchlist', 'Shop by Category', and 'Shop by Price'. The main form includes fields for 'Username', 'Email Address', and 'Password', each with a corresponding text input. There is a 'Picture' section with an 'Upload Picture' button and a placeholder for the image. An 'Add Account' button is located at the bottom of the form. The footer contains links for 'About', 'Contact', 'Site Map', and 'FAQs'.

Add Account

Allows a new user to create their account, and upload a profile picture to display next to items they sell.

Site Map



Site URLs

/home

/about

/faq

/contact

/sitemap

/login

/addaccount

/myaccount

/myaccount/myitems

/myaccount/additem

/myaccount/mywatchlist

/categories

/categories/{{category_slug}}

 /categories/{{category_slug}}/{{item_slug}}