

PIPIT SHOPPER



BROWSE:: [LATEST](#) -- [SAVED/SHARED](#) -- [TOP](#)

X

10

6

8

9

7

NEW SAVE SHARE

BUY NOW

TOPS

BOTTOMS

DRESSES

ACCESSORIES

Pin it Tweet 0 Like 1

Send

Remix Buy Now

Pin it Tweet 0 Like 1


Send

Remix Buy Now

Pin it Tweet 0 Like 1

Send

Remix Buy Now



Comment


Posting as Thomas Bosilevac
(Change)

☒ Post to Facebook

Facebook social plugin

Remix

Buy Now



Comment


Posting as Thomas Bosilevac
(Change)

☒ Post to Facebook

Facebook social plugin

Remix

Buy Now



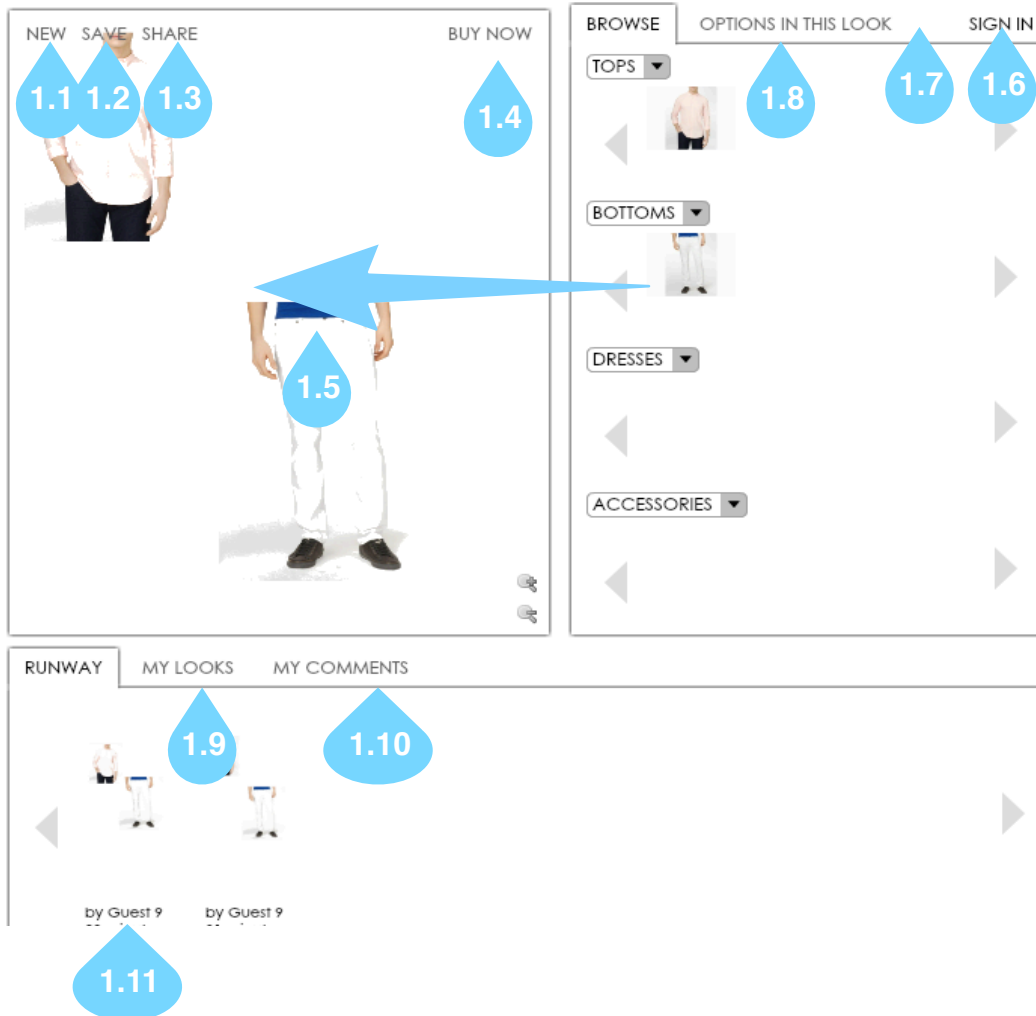
Comment

Posting as Thomas Bosilevac
(Change)

☒ Post to Facebook

Facebook social plugin

Scroll
to Top

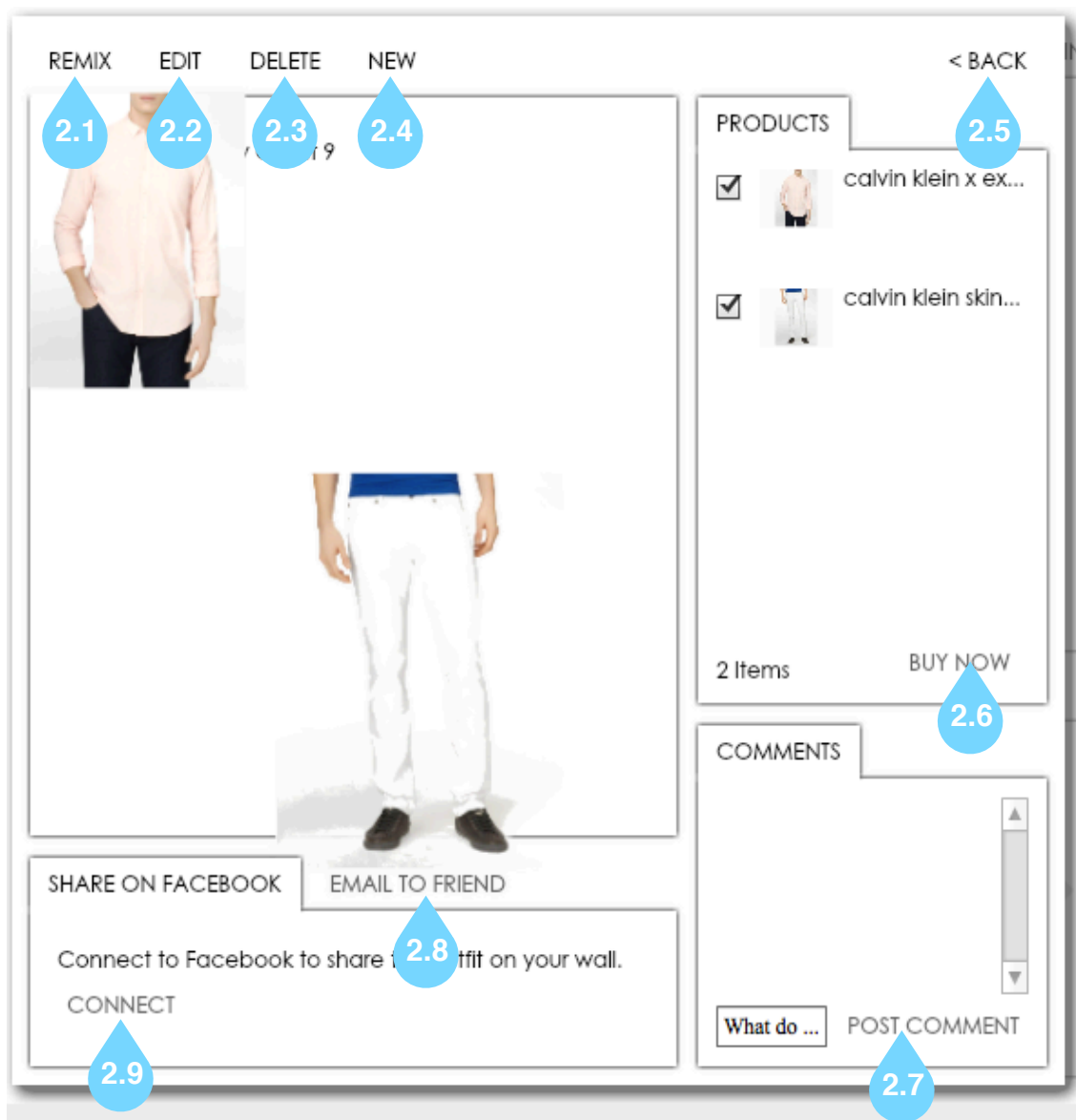


1. FlashCreationTool

This Category includes all actions on the product browser and artboard.

- 1.1 ClickNew , <NONE> , <VALUE>
- 1.2 ClickSave , <OutfitID> , <VALUE>
- 1.3 ClickShare , <OutfitID> , <VALUE>
- 1.4 ClickBuyNow , <OutfitID> , <VALUE>
- 1.5 DragProduct , <ProductID> , <VALUE>
- 1.6 ClickSignOut , <NONE> , <VALUE>
- 1.7 ClickEditProfile , <NONE> , <VALUE>
- 1.8 ClickCollectOptions , <NONE> , <VALUE>
- 1.9 ClickMyLooks , <NONE> , <VALUE>
- 1.10 ClickMyComments , <NONE> , <VALUE>
- 1.11 ClickOutfit , <OutfitID> , <VALUE>

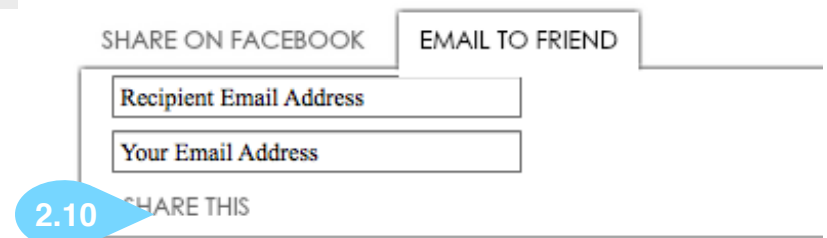
*If outfit is new then OutfitID will just be NONE



2. FlashOutfitDetail

This Category includes all actions on the product browser and artboard.

- 2.1 ClickRemix , <OutfitID> , <VALUE>
- 2.2 ClickEdit , <OutfitID> , <VALUE>
- 2.3 ClickDelete , <OutfitID> , <VALUE>
- 2.4 ClickNew , <OutfitID> , <VALUE>
- 2.5 ClickBack , <OutfitID> , <VALUE>
- 2.6 ClickBuyNow , <OutfitID> , <VALUE>
- 2.7 ClickComment , <OutfitID> , <VALUE>
- 2.8 ClickEmail , <OutfitID> , <VALUE>
- 2.9 ClickFBConnect , <OutfitID> , <VALUE>
- 2.10 ClickShareThis , <OutfitID> , <VALUE>



YOUR LOOK HAS BEEN SAVED

Guest Outfits are added to the All Outfits panel.

[VIEW SAVED OUTFIT](#)

[SHARE SAVED OUTFIT](#)

3.1

3. ACTIONS

This category tracks actions after the click and the event actually happens.

3.1

2.4

2.5

2.6

2.7

2.2

2.1

Web Page Title

◀▶🔍📄⛶🌐

http://pipit.com

Google

PIPIT SHOPPER

BROWSE:: [LATEST](#) -- [SAVED/SHARED](#) -- [TOP](#)

CREATE NEW COLLECTION +

Untitled

Pin it

Tweet 0

Like 1

Send

Remix

Buy Now

Add a comment...

Comment

Posting as Thomas Bosilevac (Change)

☒ Post to Facebook

Facebook social plugin

Zoo York Bluto Baseball Jacket

Gear up for the season in this Zoo York jacket. Featuring an embroidered logo and "Zoo York Unbreakable" caption, this men's baseball jacket adds an urban feel to your look. To complete your casual...

Buy Now

Email

Zoo York Evader Straight-Leg Jeans

Think straight in these Zoo York denim jeans. Straight-leg styling gives you a slender fit. Pair these stylish men's Zoo York jeans with your favorite button-down or polo shirt for a cool, casual...

Buy Now

Email

Croft and Barrow Plaid Velvet Thinsulate Gloves

These Croft & Barrow velvet gloves are too comfy to resist. Pair

/purchlive/outfit/10

Web Page Title

http://pipit.com

Google

START YOUR 90 DAY FREE TRIAL NOW!

Email Address:

text

Website URL:

text

Phone Number:

text

Instance Name:

mystore

.purchlive.com

apps.facebook.com/

mystore

☐


Yes, I agree to the [Terms and Services](#) of the PurchLive lawyers . Essentially it allows us to also share your outfits,,and indemnifies us if one day your server automagically blows up when you install our .js. This has yet to happen. Also, we aren't asking for a Credit Card, so don't worry, we aren't charging you a dime. We are more concerned with making sure you are happy right now than charging you a few hundred bucks. We may however in the future. We hope to win you over by then.

Next -->

Notes

1. An email then gets sent to newinstance@pipit.com (David F, David K, Thomas B, Sujay.)

2. An instance gets created based upon the information above.





Sent within 24 hours of a Signup.

Welcome to Purchlive Express! Soon you will be able to offer your visitors a whole new level of engagement with your products. Here is the key information to get started. As we grow we will be adding more and more help materials, but know in the meantime we are just a call XXX-XXX-XXXX and email support@purchlive.com away.

Admin Login:

<http://mystore.purchlive.com/backend.php>

Email Address: <Email address>

Password: <AUTOGENERATED>

Import Products:

Instructions on the import process can be seen at: http://yaclk.me/ProductImport_PL

Embed on Site:

```
<div style="height: 810px; width: 774px;">
<script type="text/javascript" src="http://pilot3.dev.pipit.com/
purchlive.js?element=purchliveContainer"></script> <div
id="purchliveContainer"></div>
</div>
```

Link to and Share:

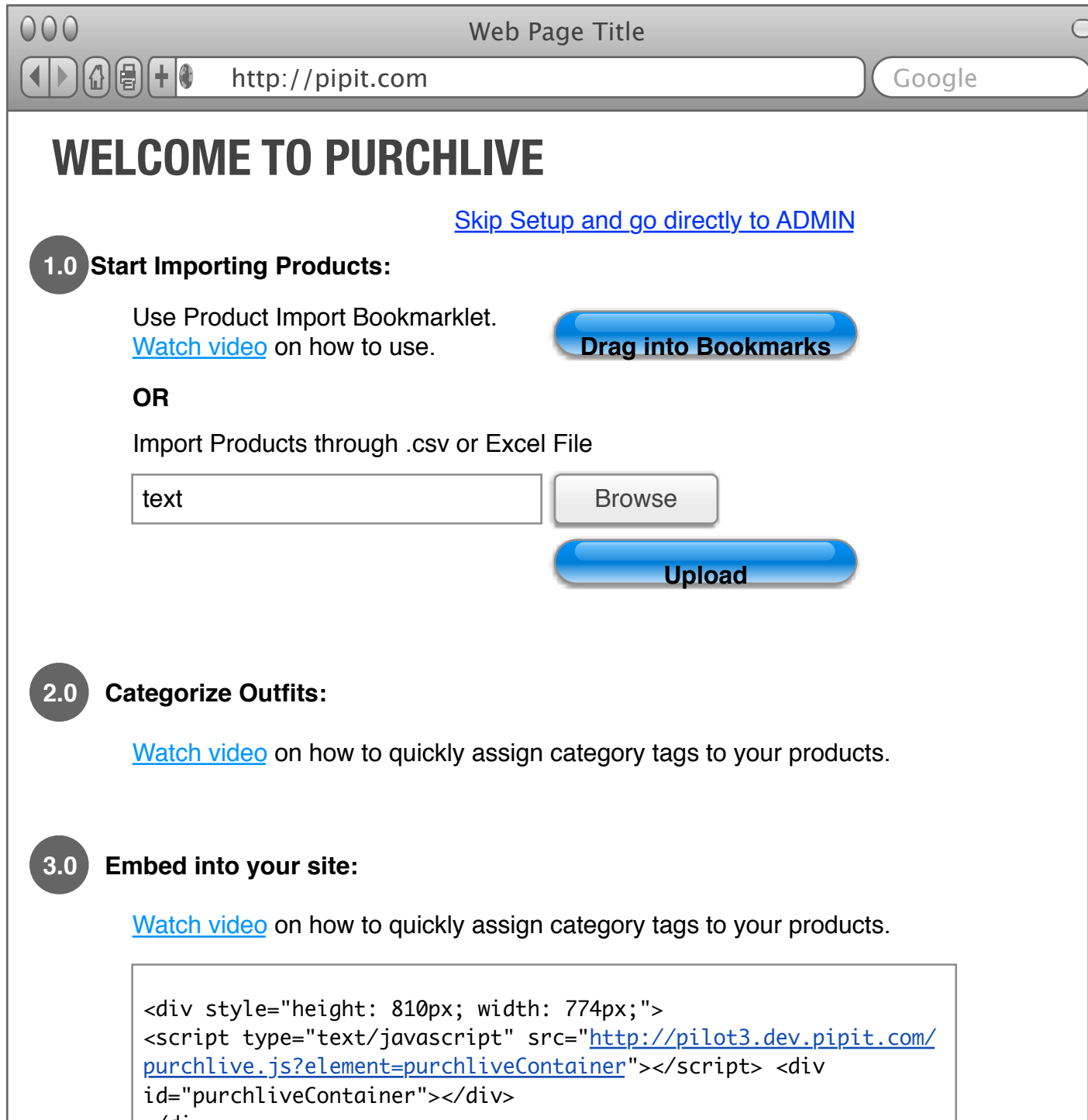
The link to your site is:

apps.facebook.com/mystore

Visit it now...

Please feel free to report any questions or bugs via email and we will accommodate.

Cheers,
Thomas Bosilevac



</ulv>





Learn more

First Name

Last Name

Email

Phone

Website

Description (Optional)



