

## Energy usage for Period over period report

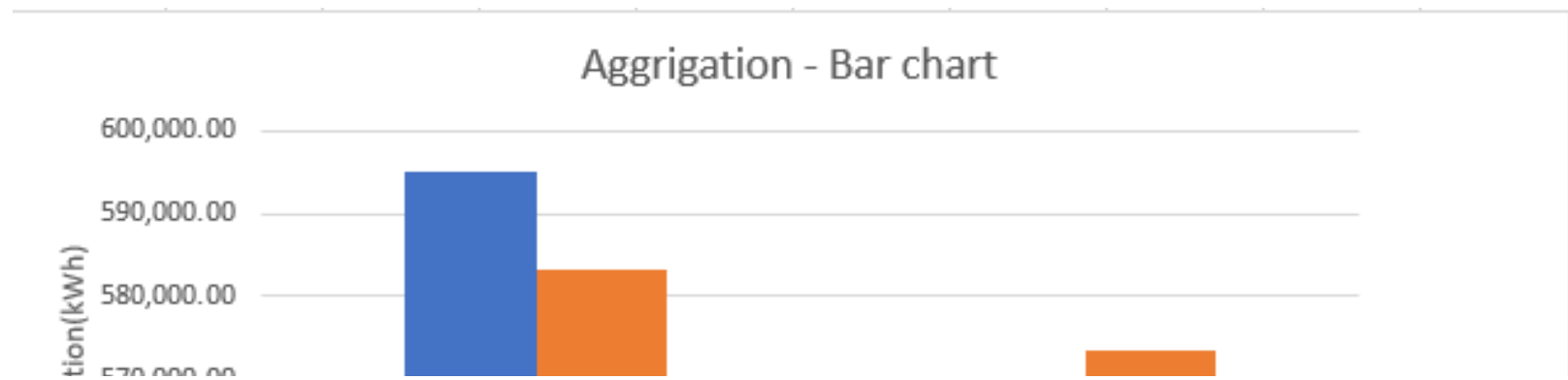
### Report parameters

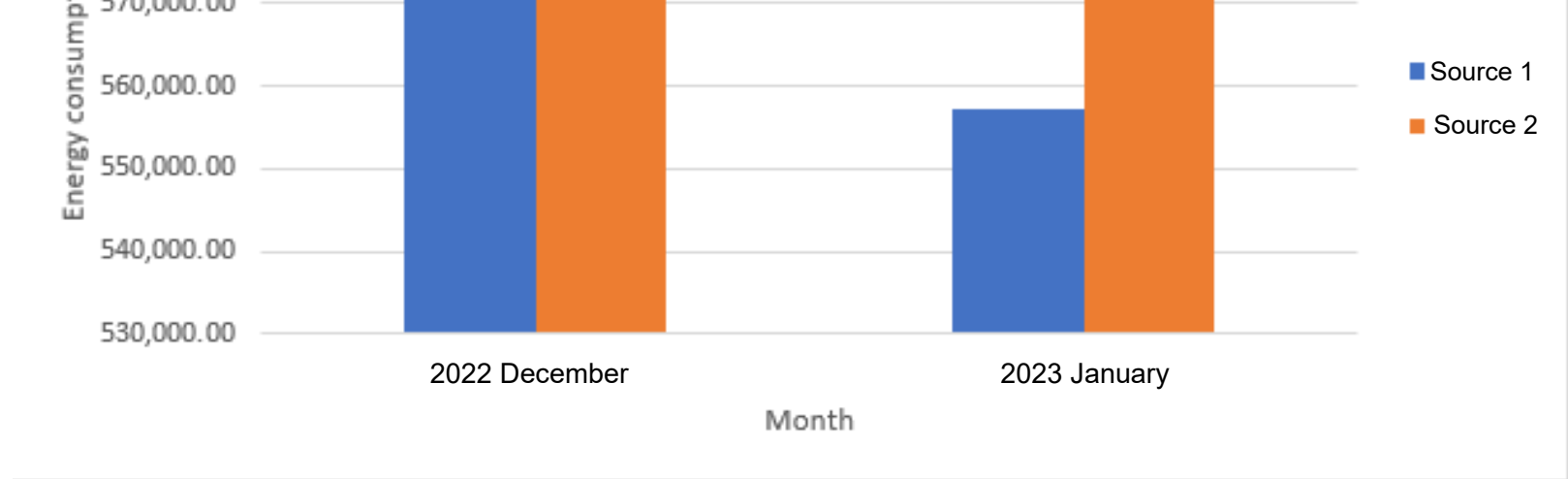
Selected Reporting period : Month

Selected rollup : This month over last month

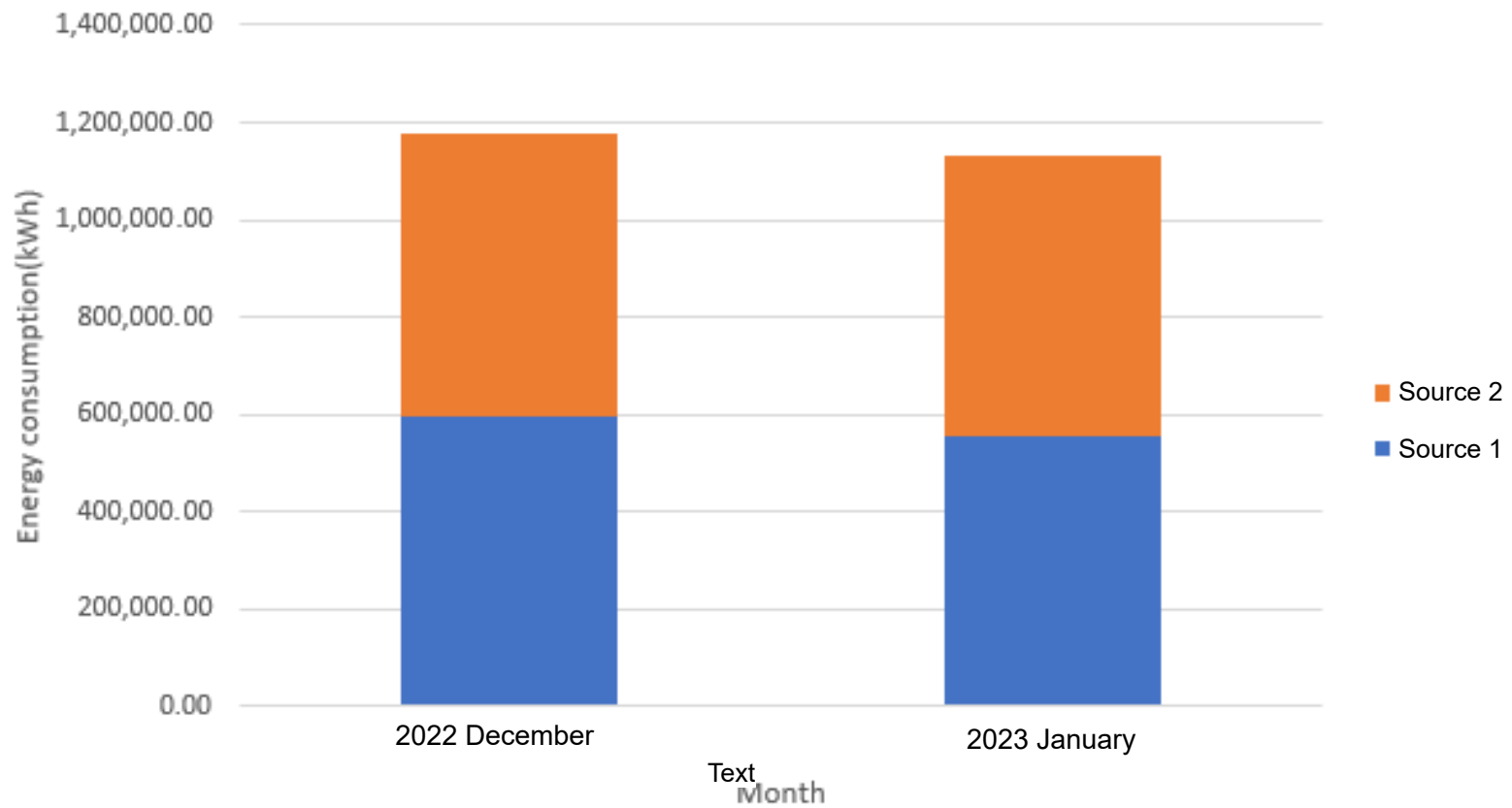
Selected time zone : Server time

Sources : Source 1  
Source 2





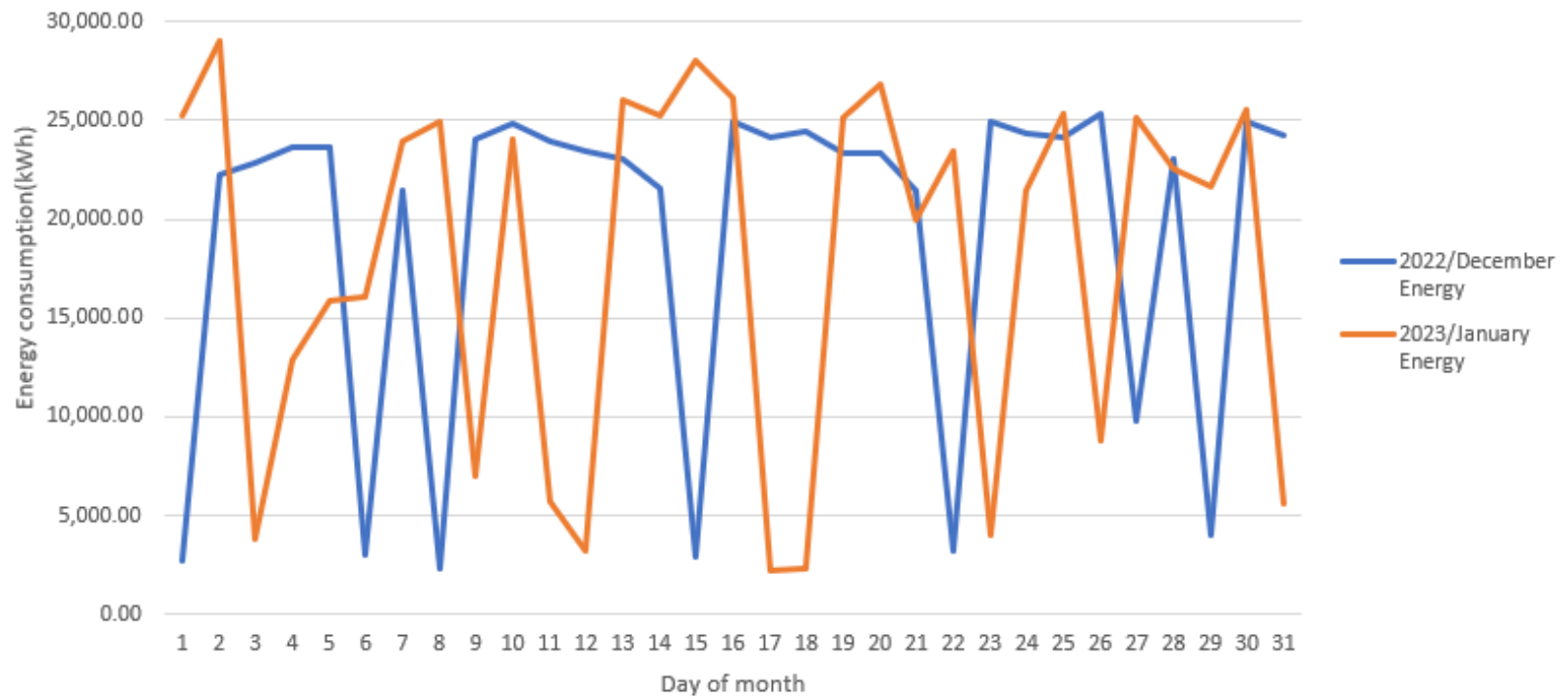
Aggregation - Stacked column chart



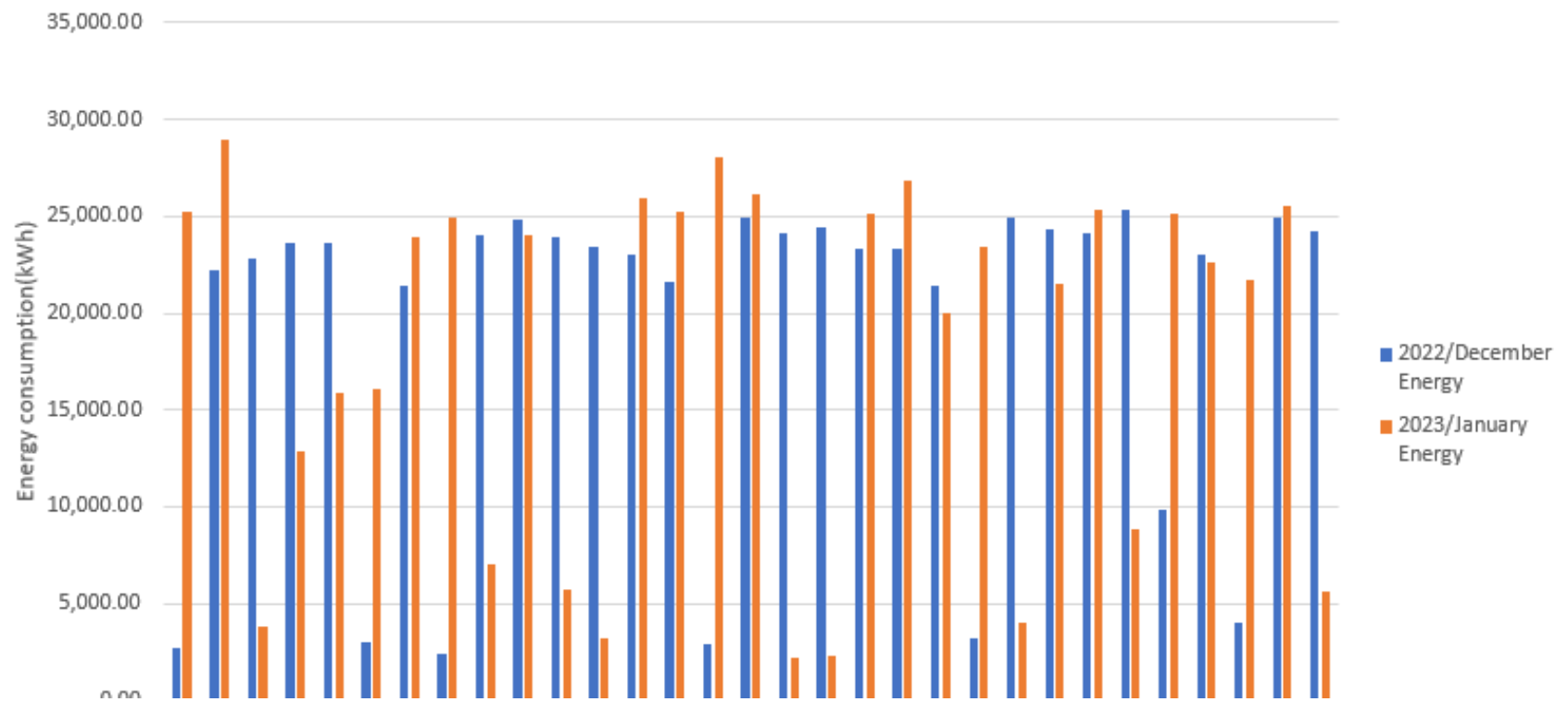
Source 1

Source 1 - Line chart

35,000.00



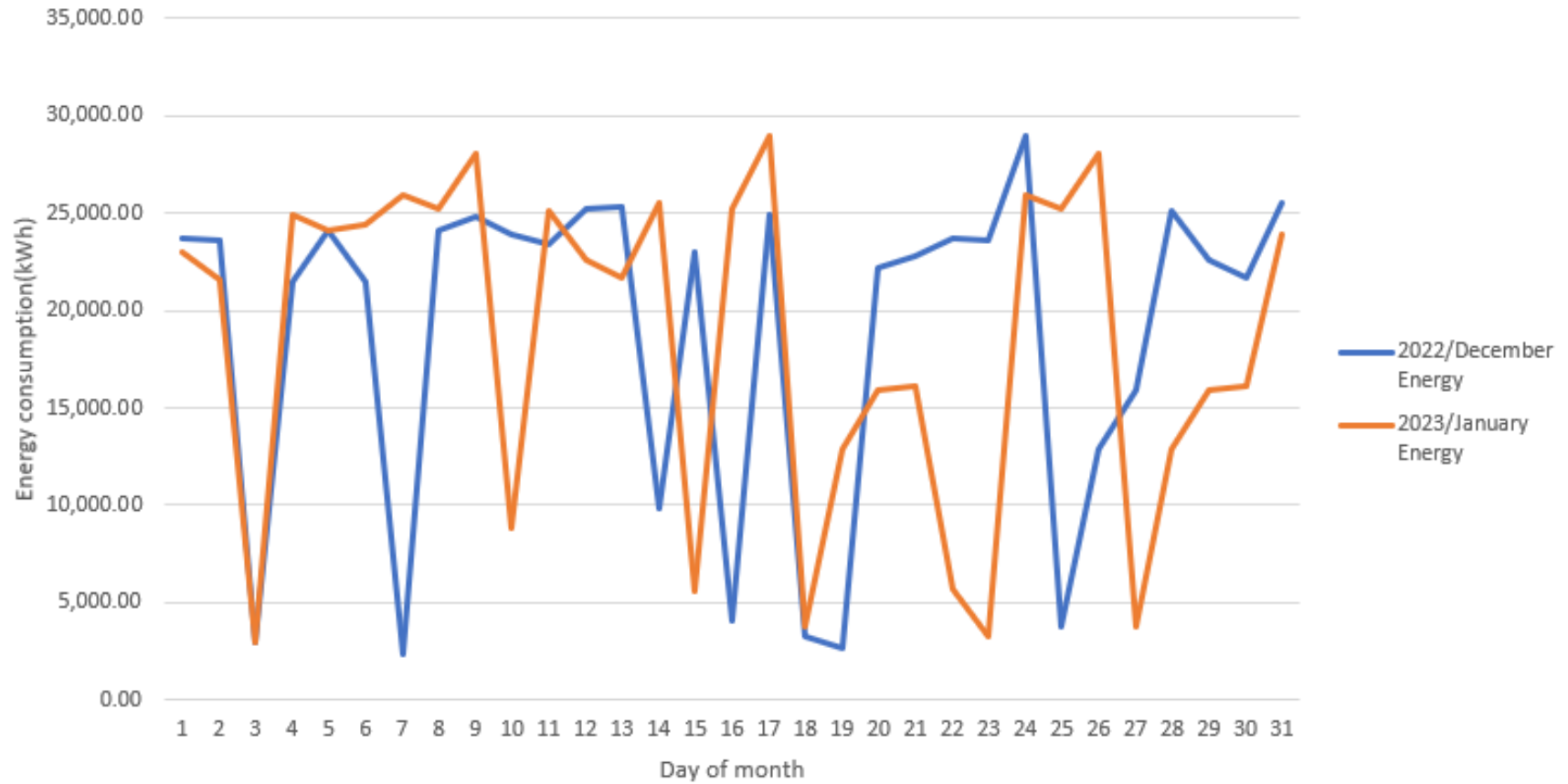
Source 1 - Bar chart



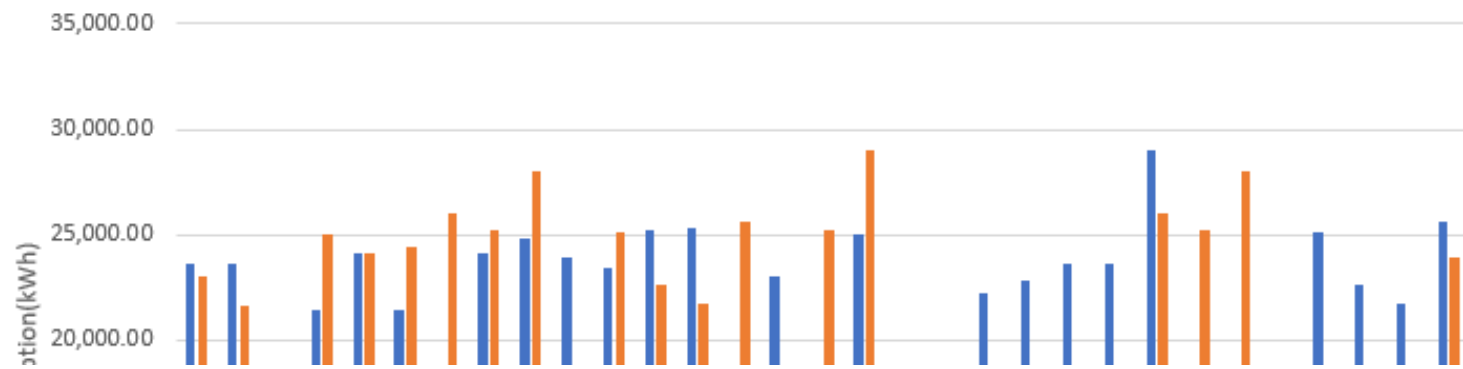


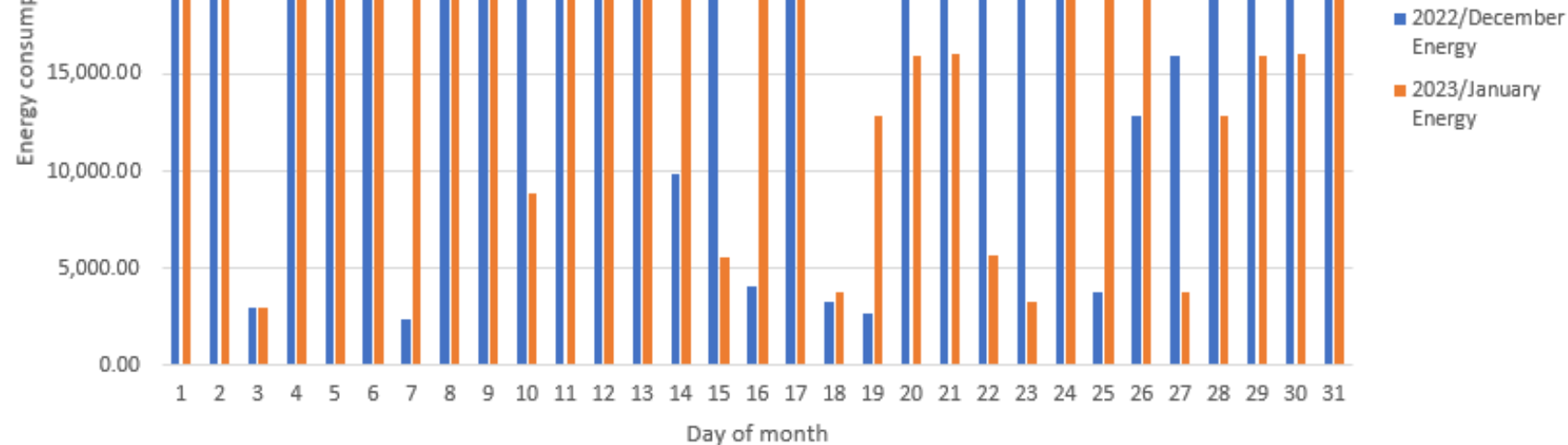
## Source 2

Source 2 - Line chart



Source 2 - Bar chart





### Energy usage data

Day	Device 1	Device 1	Device 2	Device 2
	2022/December Energy	2023/January Energy	2022/December Energy	2023/January Energy
1	2,711.50	25,253.22	23,663.55	23,003.81
2	22,232.10	28,999.99	23,634.37	21,580.96
3	22,823.82	3,789.00	2,974.05	2,924.51
4	23,663.55	12,893.90	21,453.41	24,973.73
5	23,634.37	15,900.87	24,098.53	24,098.53
6	2,974.05	16,078.00	21,453.41	24,431.90
7	21,453.41	23,908.00	2,346.67	25,987.00
8	2,346.67	24,978.00	24,075.02	25,253.22
9	24,075.02	6,987.00	24,863.62	28,038.62
10	24,863.62	23,987.78	23,943.71	8827.26
11	23,943.71	5,678.67	23,434.85	25,138.20
12	23,434.85	3,234.56	25,253.22	22,580.96
13	23,003.81	25,987.00	25,286.90	21,680.96
14	21,580.96	25,253.22	9,827.26	25,580.96
15	2,924.51	28,038.62	22,997.50	5,580.96
16	24,973.73	26,174.02	4,051.71	25,253.22
17	24,098.53	2,235.65	24,969.98	28,999.99
18	24,969.98	2,235.65	24,969.98	2,235.65
19	24,969.98	2,235.65	24,969.98	2,235.65
20	24,969.98	2,235.65	24,969.98	2,235.65
21	24,969.98	2,235.65	24,969.98	2,235.65
22	24,969.98	2,235.65	24,969.98	2,235.65
23	24,969.98	2,235.65	24,969.98	2,235.65
24	24,969.98	2,235.65	24,969.98	2,235.65
25	24,969.98	2,235.65	24,969.98	2,235.65
26	24,969.98	2,235.65	24,969.98	2,235.65
27	24,969.98	2,235.65	24,969.98	2,235.65
28	24,969.98	2,235.65	24,969.98	2,235.65
29	24,969.98	2,235.65	24,969.98	2,235.65
30	24,969.98	2,235.65	24,969.98	2,235.65
31	24,969.98	2,235.65	24,969.98	2,235.65

18	24,431.90	2,313.63	3,243.46	3,789.00
19	23,326.00	25,134.43	2,711.50	12,893.90
20	23,326.00	26,820.54	22,232.10	15,900.87
21	21,454.11	19,954.21	22,823.82	16,078.00
22	3,243.46	23,434.85	23,663.55	5,678.67
23	24,888.32	4,001.71	23,634.37	3,234.56
24	24,310.50	21,493.41	28,999.99	25,987.00
25	24,138.20	25,326.00	3,789.00	25,253.22
26	25,286.90	8827.26	12,893.90	28,038.62
27	9,827.26	25,138.20	15,900.87	3,789.00
28	22,997.50	22,580.96	25,138.20	12,893.90
29	4,051.71	21,680.96	22,580.96	15,900.87
30	24,969.98	25,580.96	21,680.96	16,078.00
31	24,225.90	5,580.96	25,580.96	23,908.00
Total	595,215.95	557,245.58	583,201.40	573,358.40