

Choose your filter:

Pick your State

Choose an option ▼

Pick the County


Choose an option ▼

Pick the City

Choose an option ▼



Massachusetts General Hospital (MGH)

 Upload a file



Drag and drop file here

Limit 200MB per file • CSV, TXT, XLSX, XLS

Browse files

Start Date

2011/01/02

End Date

2022/02/05

Top 5 Revenue Generating Encounter

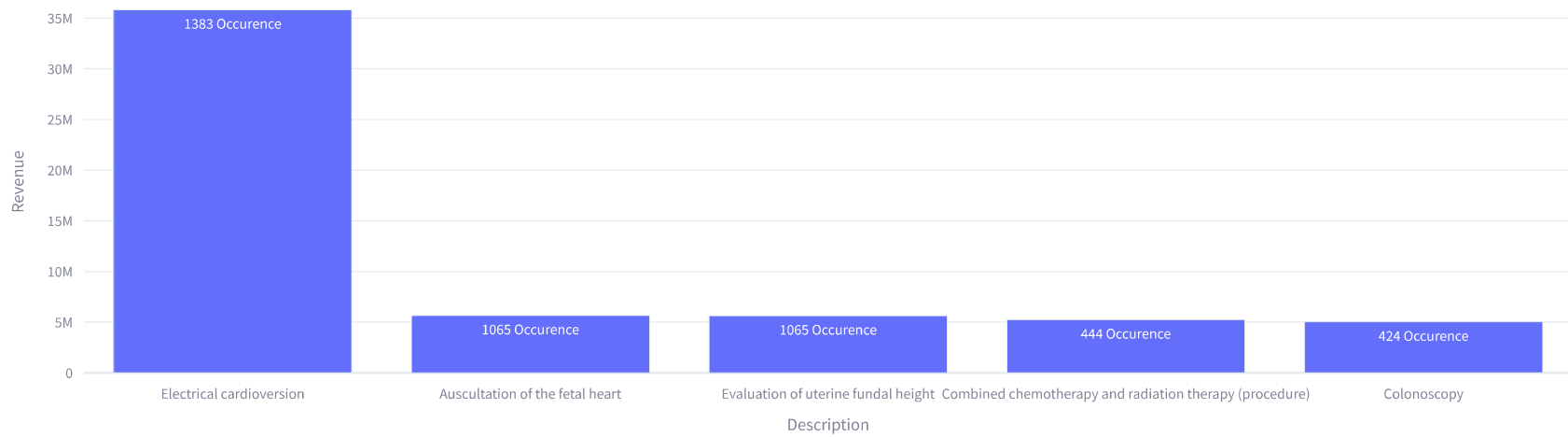


Top_5_Encounter_ViewData

	DESCRIPTION	Revenue	Occurence
0	Urgent care clinic (procedure)	23330408.620000	3633
1	Prenatal visit	11889119.180000	1026
2	Encounter for check up (procedure)	9461214.910000	2950
3	Encounter for problem	8527338.240000	959
4	General examination of patient (procedure)	8227431.730000	1880

Download Data

Top 5 Revenue Generating Procedure

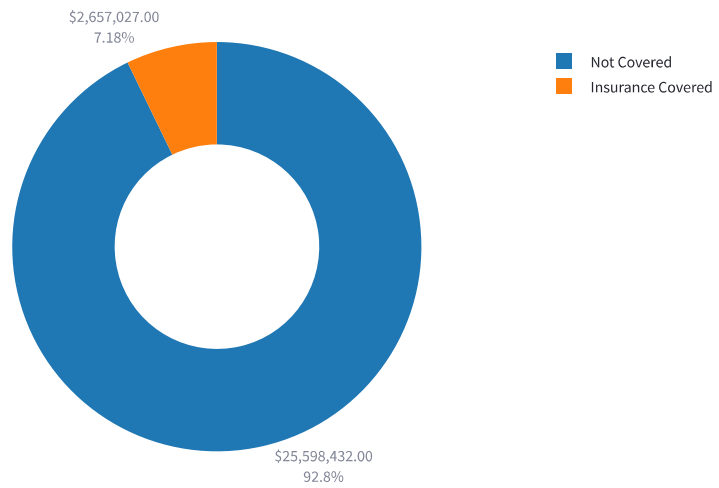


Top_5_Procedure_ViewData

	DESCRIPTION	Revenue	Occurence
0	Electrical cardioversion	35824002	1383
1	Auscultation of the fetal heart	5657822	1065
2	Evaluation of uterine fundal height	5631281	1065
3	Combined chemotherapy and radiation therapy (procedure)	5237596	444
4	Colonoscopy	5021003	424

Download Data

Procedures That are Covered by Insurance and Revenue Generated

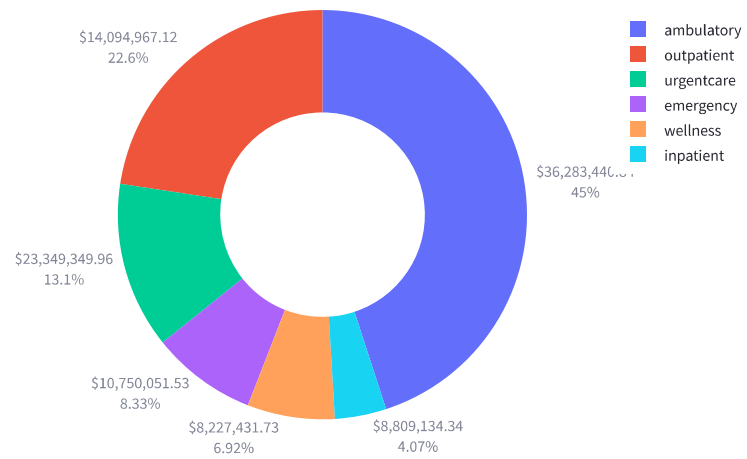


Procedures_Covered_Insurance_ViewData

	Type	Revenue	Occurence
0	Insurance Covered	2657027	2340
1	Not Covered	25598432	30235

Download Data

Encounter Class and the Revenue Generated




Encounter_Class_ViewData

	ENCOUNTERCLASS	Revenue	Occurence
0	ambulatory	36283440.840000	12537
1	emergency	10750051.530000	2322
2	inpatient	8809134.340000	1135
3	outpatient	14094967.120000	6300
4	urgentcare	23349349.960000	3666
5	wellness	8227431.730000	1930

Download Data

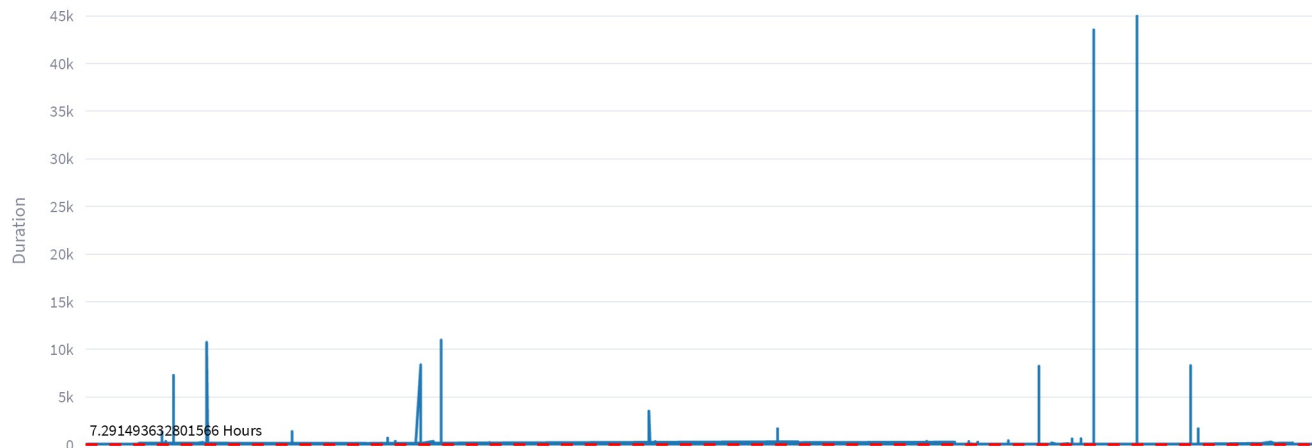
Average Cost Per Visit

Encounter

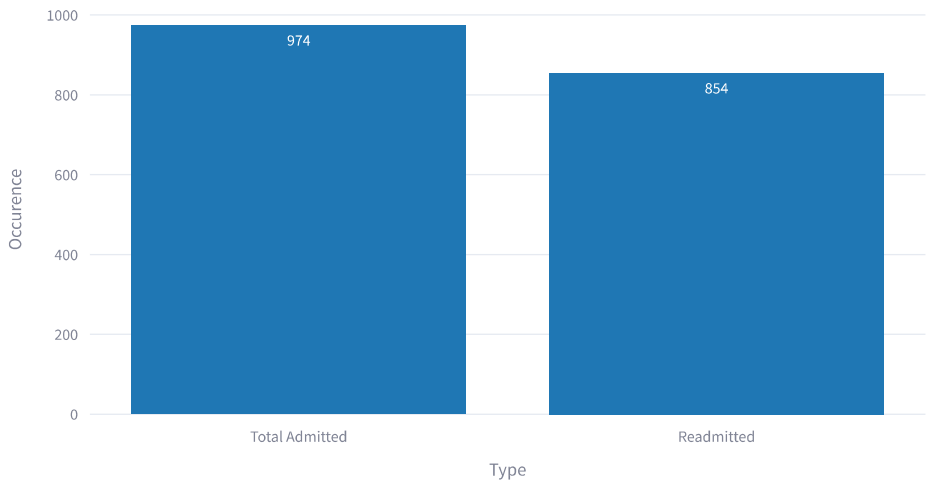


Average Patient Staying Time

Patient



Patients that Were Admitted and Readmitted overtime

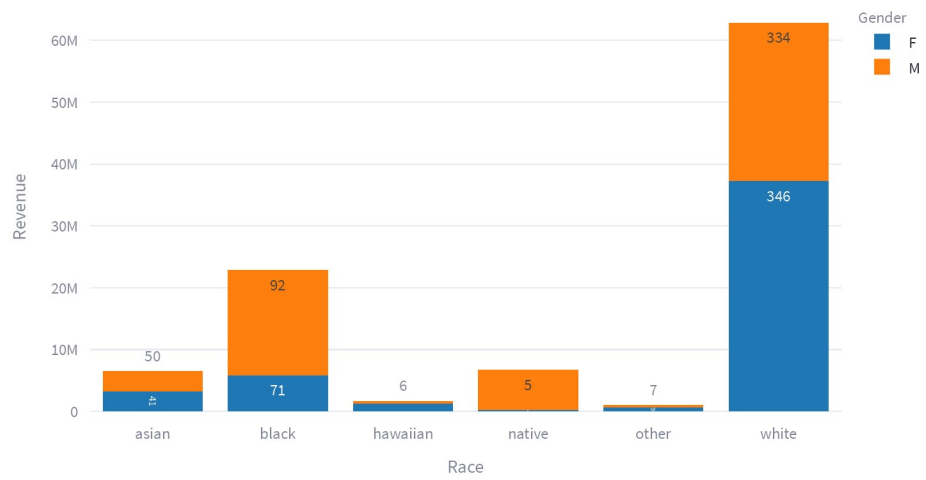


Patient_Admitted_Readmitted_ViewData

	Type	Occurence
0	Total Admitted	974
1	Readmitted	854

Download Data

Gender, Race, and Revenue Generated



Gender_Race_Revenue_ViewData

	GENDER	RACE	Count	Revenue
2	F	hawaiian	7	1291277.170000
3	F	native	6	200927.810000
4	F	other	9	738129.890000
5	F	white	346	37230543.760000
6	M	asian	50	3250649.650000
7	M	black	92	17047412.120000
8	M	hawaiian	6	248933.740000
9	M	native	5	6522895.000000
10	M	other	7	266328.980000
11	M	white	334	25638249.690000

Download Data

