


PROFIT ANALYSIS



Sales
2.3M



Profit
286.4K

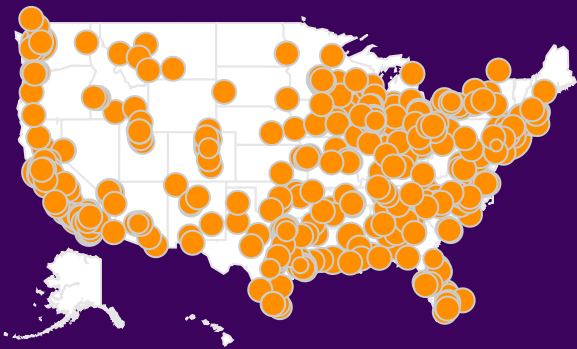


Quantity
37.9K



of States
49

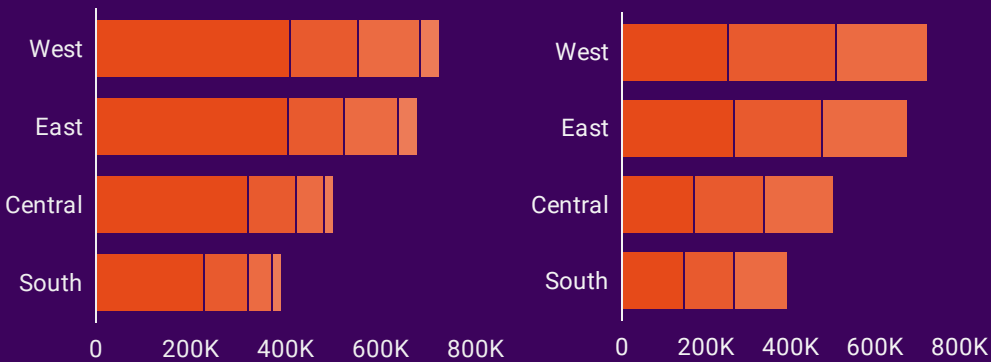
US MAP



State	Region	City	Profit ▾
New York	East	New York ...	62,036.98
California	West	Los Angeles	30,440.76
Washingt...	West	Seattle	29,156.1
California	West	San Francis...	17,507.39

1 - 100 / 604

REGION | SHIP MODE

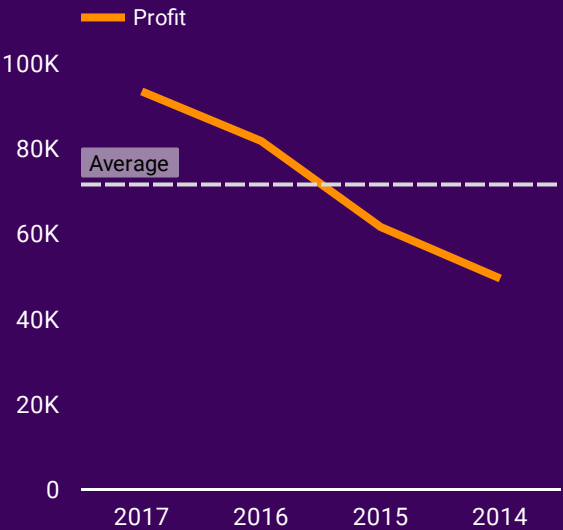


REGION | CATEGORY

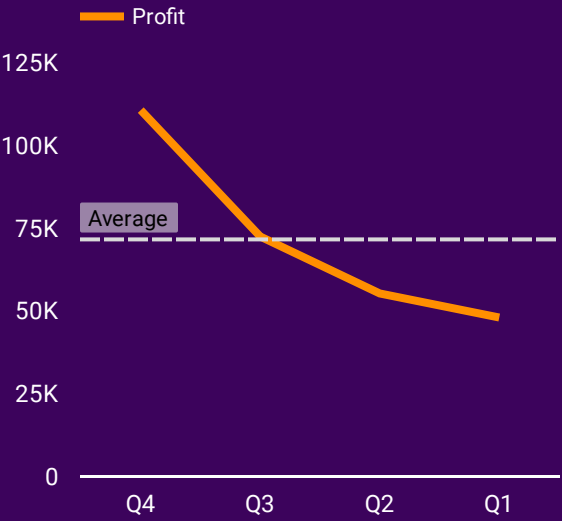
Region	Category	Ship Mode	Profit ▾
West	Office S...	Standard Class	30,501.2
East	Technol...	Standard Class	30,004.72
East	Office S...	Standard Class	25,707.07
Central	Technol...	Standard Class	24,331.28

1 - 48 / 48

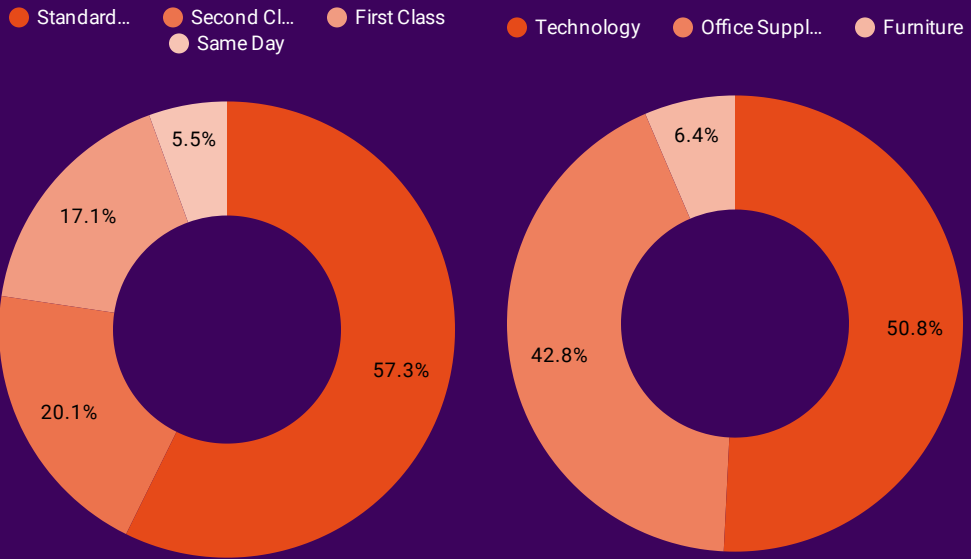
PROFIT BY YEAR



PROFIT BY QUARTER



SHIP MODE



CATEGORY

