

# Credit Card Transaction Report

Q4

Q3

Q2

Q1

Week\_Start\_Date

All

Revenue

55M

Transaction  
Amount

45M

Interest  
Earned

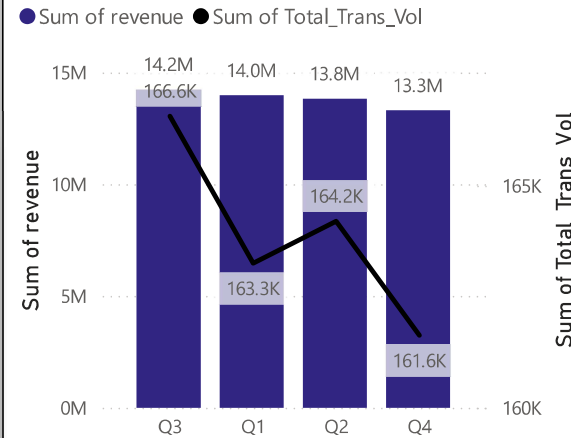
8M

count

656K

Card_Category	Sum of revenue	Sum of Total_Trans_Amt	Sum of Interest_Earned
Blue	4,61,39,397.74	36957875	64,95,887.74
Gold	24,54,072.16	2024078	3,73,784.16
Platinum	11,35,608.05	953314	1,61,629.05
Silver	55,86,332.28	4586746	8,12,081.28
<b>Total</b>	<b>5,53,15,410.23</b>	<b>44522013</b>	<b>78,43,382.23</b>

Sum of revenue and Sum of Total\_Trans\_Vol by Qtr



F

M

Silver

Blue

Gold

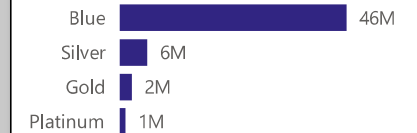
Platinum

med

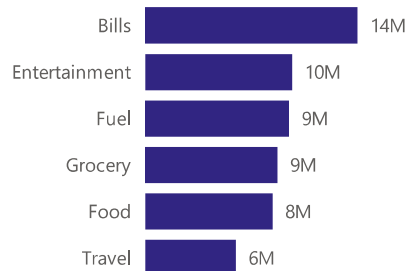
low

High

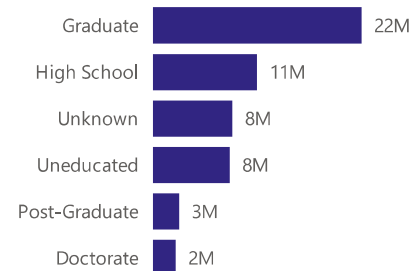
Revenue by Expenditure Type



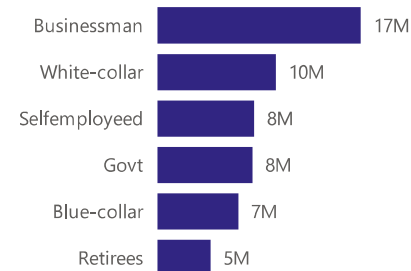
Revenue by Expenditure Type



Revenue by Expenditure Type



Revenue by Expenditure Type



Revenue by Expenditure Type

