

Credit Card Customer Report

Average of Client_Num by Gender



Average of Client_Num by Delinquent_Acc



Average of Client_Num by Qtr



Week_Start_Date

All

Revenue

57M

Total Interest

8M

Income

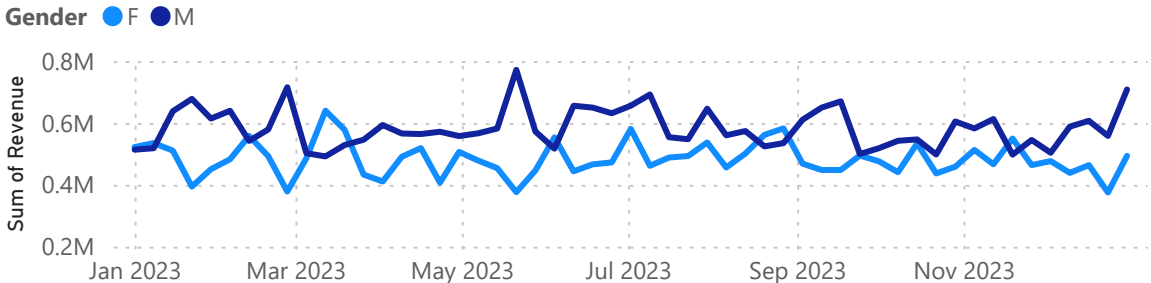
588M

Customer satisfacti...

3.19

Exp Type	Sum of Revenue	Sum of Total_Trans_Amt	Sum of Interest_Earned
Bills	14001426	11166448	1969548
Entertainment	9781412	7821312	1367965
Fuel	9587155	7705253	1355002
Grocery	8735006	7032033	1251033
Total	56517145	45533021	7982614

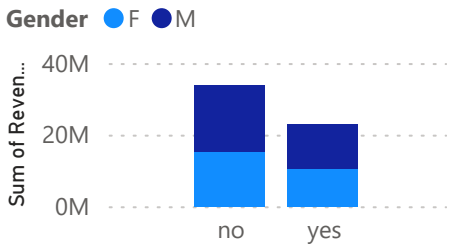
Sum of Revenue by Year, Month, Day and Gender



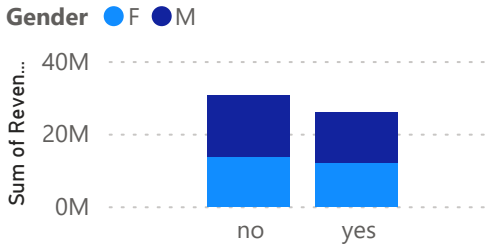
Sum of Revenue by Gender



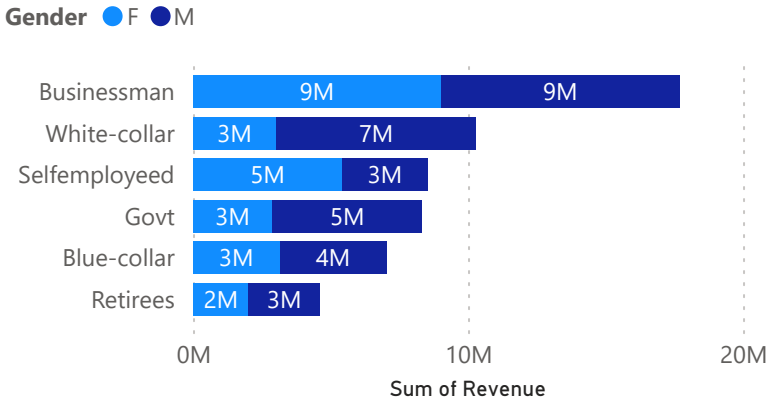
Sum of Revenue by Car_Owner and Gender



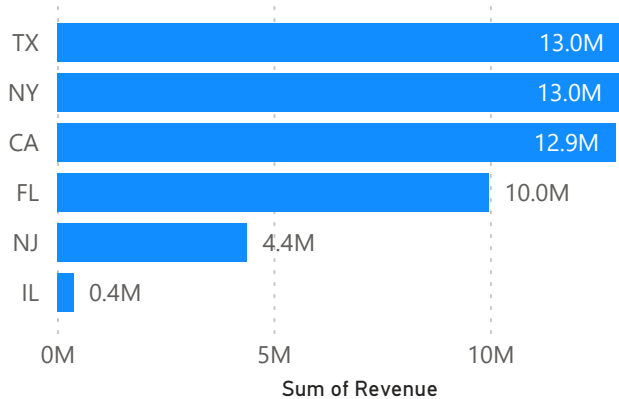
Sum of Revenue by House_Owner and Gender



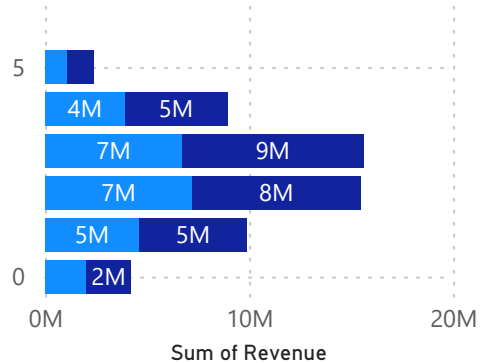
Sum of Revenue by Customer_Job and Gender



Top 6 States by Revenue



Sum of Revenue by Dependent_Count and Gender



Sum of Income by Gender and Marital_Status

