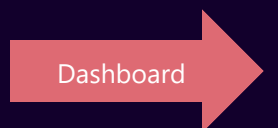
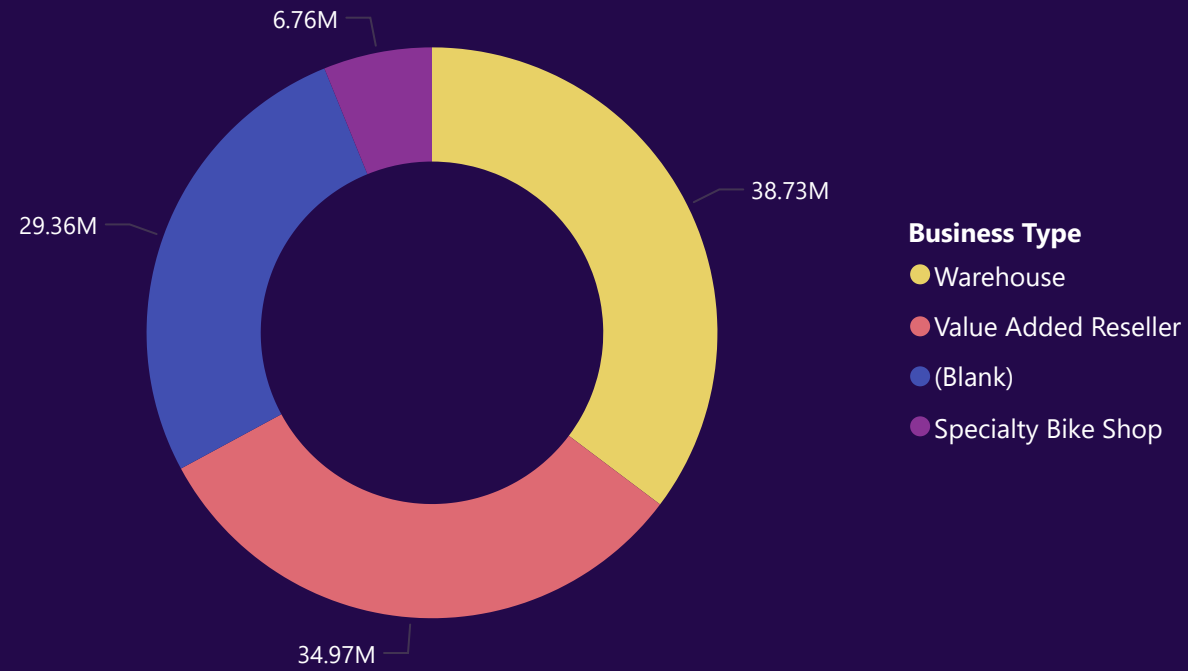


At 2,22,86,174.61, Mountain-200 had the highest Sum of Sales Amount and was 175.56% higher than Road-650, which had the lowest Sum of Sales Amount at 80,87,521.31. Mountain-200 accounted for 34.92% of Sum of Sales Amount.

Across all 5 Model, Sum of Sales Amount ranged from 80,87,521.31 to 2,22,86,174.61.



Sales by Business Type



Warehouse had the highest Sum of Sales Amount at 3,87,26,913.48, followed by Value Added Reseller, , and Specialty Bike Shop.

Warehouse accounted for 35.27% of Sum of Sales Amount.

Dashboard

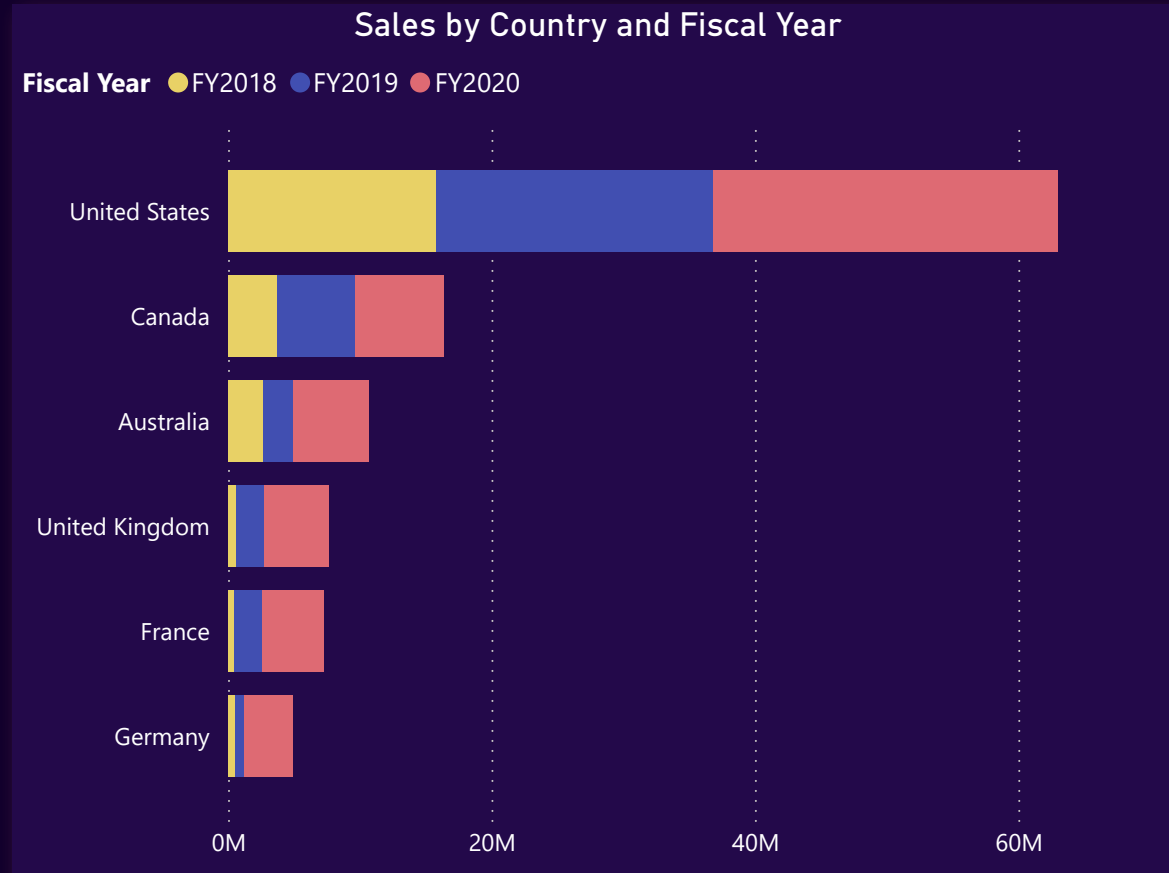
Profit by Country



At 6,29,97,590.72, United States had the highest Sum of Sales Amount and was 1,191.38% higher than Germany, which had the lowest Sum of Sales Amount at 48,78,300.38. United States accounted for 57.37% of Sum of Sales Amount.

Across all 6 Country, Sum of Sales Amount ranged from 48,78,300.38 to 6,29,97,590.72.

Dashboard



FY2020 had the highest total Sum of Sales Amount at 5,18,78,274.54, followed by FY2019 at 3,40,70,108.50 and FY2018 at 2,38,60,891.17.

United States in Fiscal Year FY2020 made up 23.84% of Sum of Sales Amount.

FY2020 had the highest average Sum of Sales Amount at 86,46,379.09, followed by FY2019 at 56,78,351.42 and FY2018 at 39,76,815.19.

Dashboard

