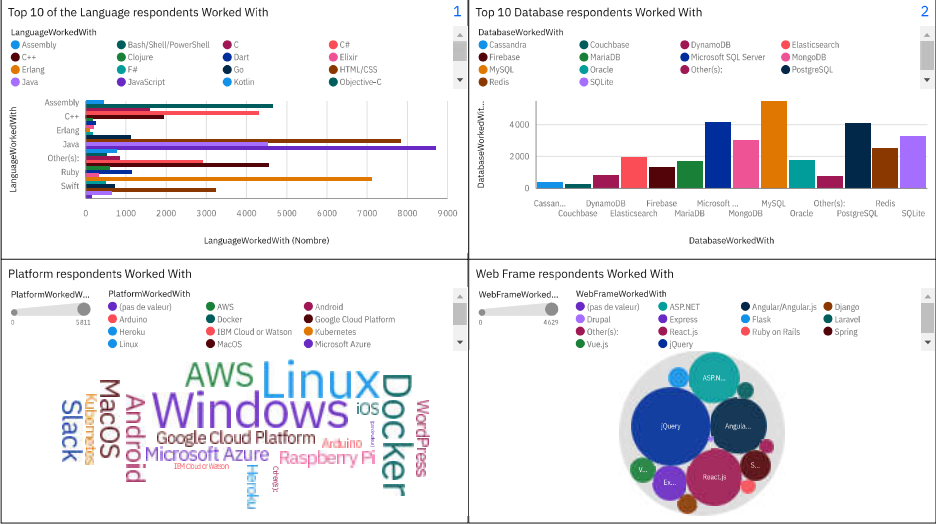
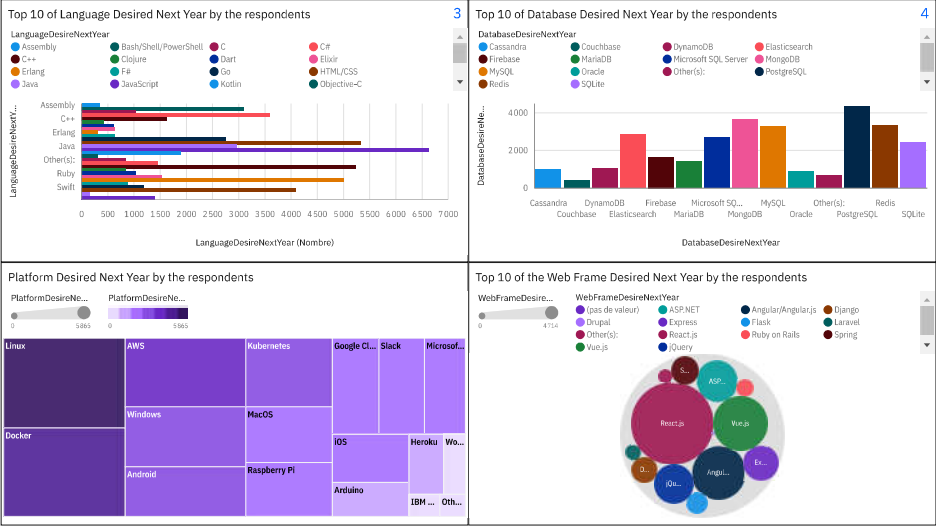


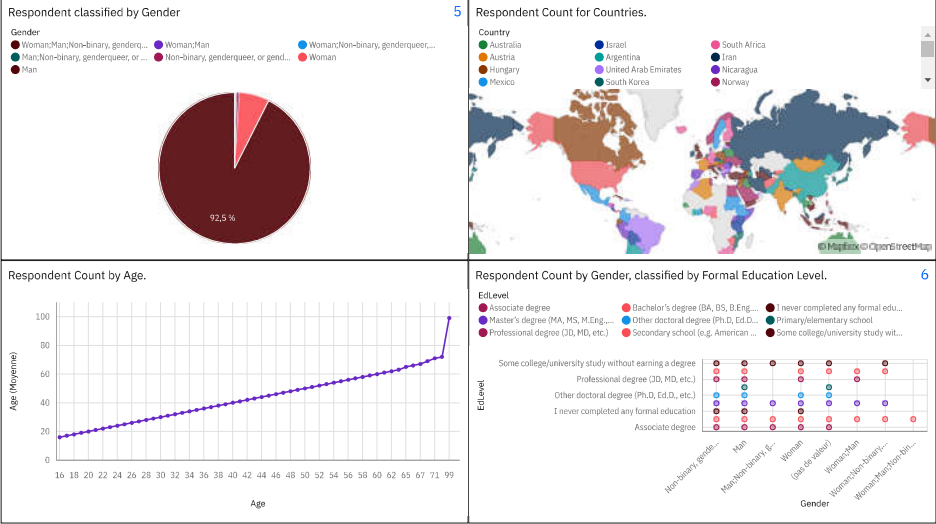
Current Technology Usage



Future Technology Trend



Demographics



Respondent Count by Age.

Age (Moyenne)

Age

Respondent Count by Gender, classified by Formal Education Level.

Ed.Level

Associate degree

Master's degree (MA, MS, M.Eng., ...)

Professional degree (JD, MD, etc.)

Bachelor's degree (BA, BS, B.Eng., ...)

Other doctoral degree (Ph.D, Ed.D., ...)

Secondary school (e.g. American ...)

I never completed any formal edu...

Primary/elementary school

Some college/university study wit...

Ed.Level

Some college/university study without earning a degree

Professional degree (JD, MD, etc.)

Other doctoral degree (Ph.D, Ed.D., etc.)

I never completed any formal education

Associate degree

Gender

Non-binary, gender...

Man

Mar/Non-binary &...

Woman

Gay & lesbian

Woman/Man

Woman/Non-binary...

Woman/Mar/Non-bi...

Filtre(s) appliqué(s) à la/aux visualisation(s) :

Widget 1

LanguageWorkedWith Exclut : (pas de valeur)

Widget 2

DatabaseWorkedWith Exclut : (pas de valeur)

Widget 3

LanguageDesireNextYear Exclut : (pas de valeur)

Widget 4

DatabaseDesireNextYear Exclut : (pas de valeur)

Widget 5

Gender Exclut : (pas de valeur)

Widget 6

EdLevel Exclut : (pas de valeur)