
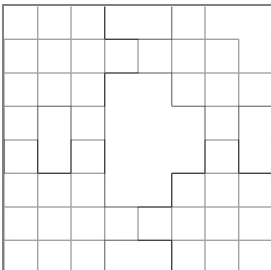

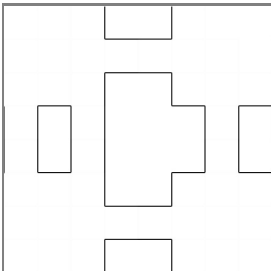

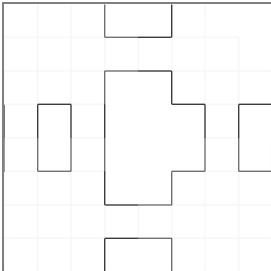

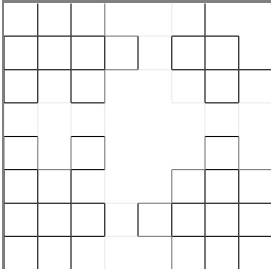

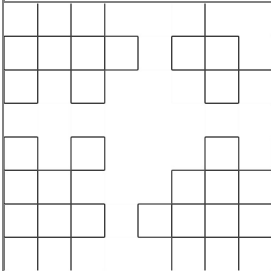



Vispurple Visual Accessibility Report

This report is a document generated by Vispurple software.

	Image	Edge detection
Original Image to analyze		
Protanopia simulation		
Deuteranopia simulation		
Tritanopia simulation		
Achromatopsia simulation		
Protanomaly simulation		



Visual accessibility indices:

The following numbers are obtained from the Vispurple visual accessibility metric.

Protanopia index:	97.875122%	This is a custom comment
Deuteranopia index:	97.881935%	
Tritanopia index:	97.283394%	
Achromatopsia index:	97.430084%	Lorem ipsum dolor sit amet, consectetur adipiscing elit. Phasellus hendrerit dapibus nulla, at placerat libero malesuada ac. Phasellus vitae consequat lacus, in accumsan nunc. Mauris varius tempus tincidunt. Ut lacinia dui in condimentum iaculis. Cras eu magna metus. Nunc consectetur magna lorem.
Protanomaly index:	98.240204%	
Deuteranomaly index:	98.259666%	
Tritanomaly index:	97.474792%	
Achromatomaly index:	99.558861%	Lorem ipsum dolor sit amet, consectetur adipiscing elit. Maecenas justo nisl, faucibus et posuere non, ultrices sed metus. Curabitur finibus tincidunt nibh. Aliquam tortor magna, commodo non vestibulum vitae, cursus.