



Total Sales

\$10M



Total Boxes

651.2K



Total Shipments

2K



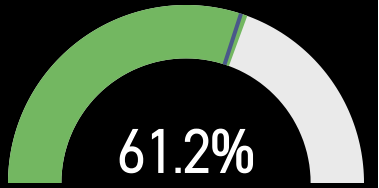
Total Cost

\$4M

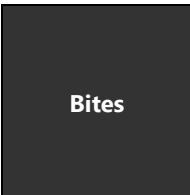


Total Profit

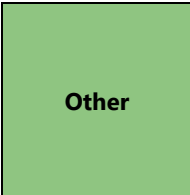
\$6M



Bars



Bites



Other

Geo



Australia



Canada



India



New Zealand



UK



USA

Total Sales

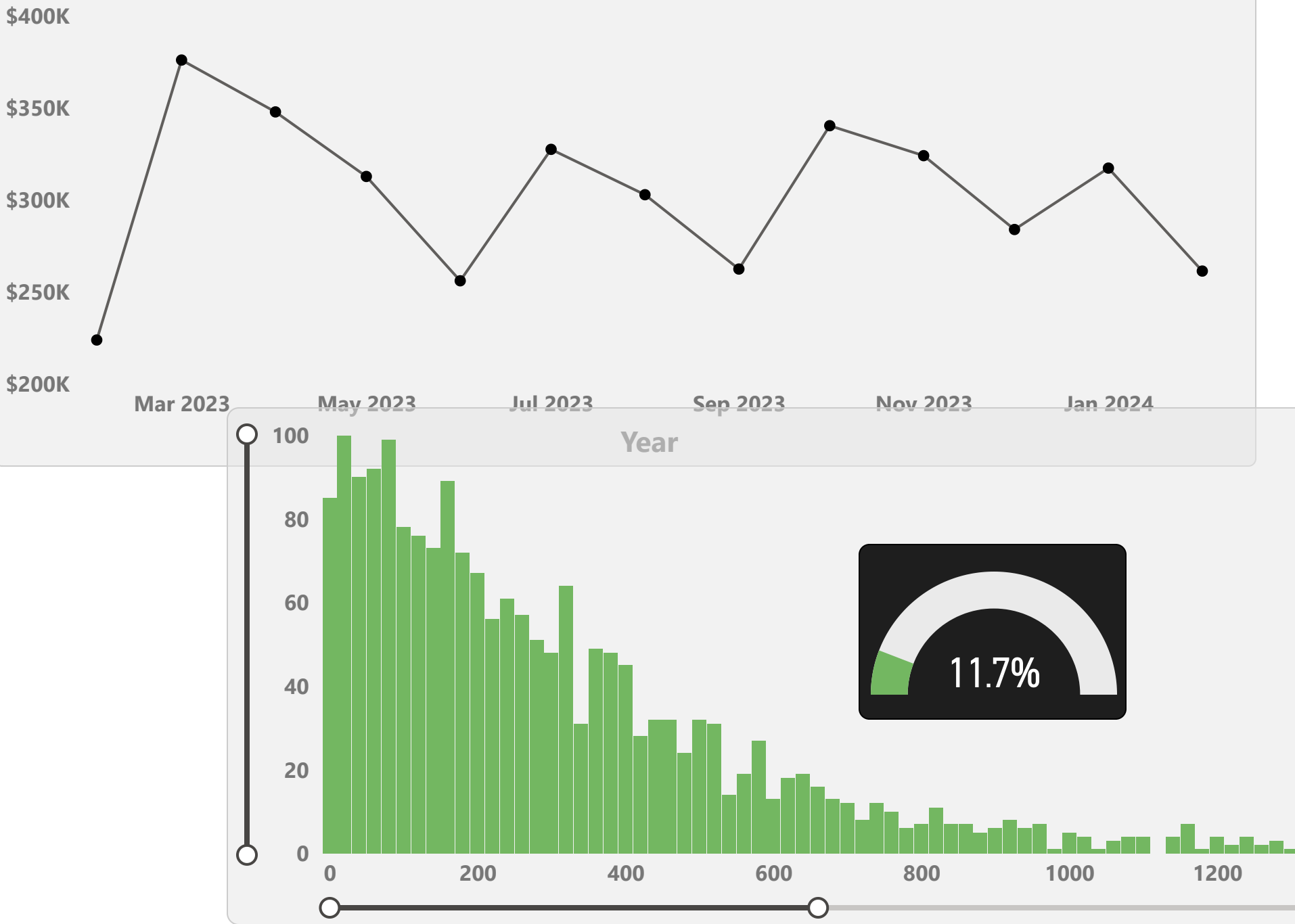
Total Ship...

Total Boxes

Total Profit

Total Cost

Total Cost by Year, Month and Day



Picture	Sales Person	Total Sales	Total Profit	Total Cost	Profit %	LBS %
	Karlen McCaffrey	\$377,064	\$229,014	\$148,050	60.7%	12.8%
	Kaine Padly	\$424,868	\$252,971	\$171,896	59.5%	9.8%
	Jehu Rudeforth	\$410,389	\$232,093	\$178,296	56.6%	8.9%
	Jan Morforth	\$428,627	\$240,775	\$187,852	56.2%	11.3%
	Husein Augar	\$434,077	\$271,143	\$162,933	62.5%	16.7%
	Gunar Cockshoot	\$380,786	\$230,393	\$150,393	60.5%	10.4%
	Gigi Bohling	\$451,098	\$326,623	\$124,475	72.4%	11.4%
	Dotty Strutley	\$427,721	\$287,892	\$139,828	67.3%	20.8%
	Dennison Crosswaite	\$405,430	\$264,690	\$140,740	65.3%	15.9%
	Curtice Advani	\$406,764	\$231,124	\$175,640	56.8%	9.1%
	Ches Bonnell	\$378,065	\$215,291	\$162,775	56.9%	5.1%
	Camilla Castle	\$416,311	\$266,185	\$150,126	63.9%	10.4%
	Brien Boise	\$359,093	\$198,451	\$160,642	55.3%	10.3%
	Beverie Moffet	\$418,907	\$249,000	\$169,907	59.4%	11.0%
	Barr Faughny	\$401,121	\$228,572	\$172,549	57.0%	10.5%
	Andria Kimpton	\$338,213	\$214,107	\$124,107	63.3%	10.0%

