

Dashboard

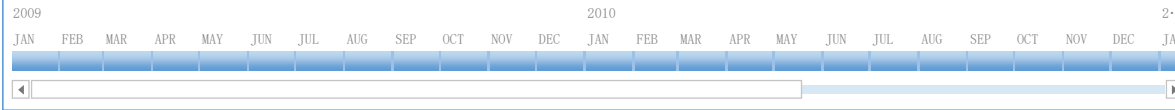
- State**
- Arizona
 - California
 - Florida
 - Georgia
 - Illinois
 - Kansas
 - Michigan
 - New York
 - North Carolina
 - Pennsylvania
 - Texas
 - Utah

- Customer Segment**
- Consumer
 - Corporate
 - Home Office
 - Small Business

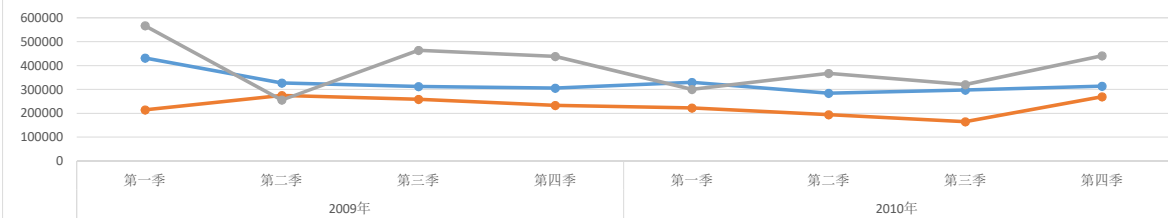
- Product Sub-Category**
- Appliances
 - Binders and Binder A...
 - Bookcases
 - Chairs & Chairmats
 - Computer Peripherals
 - Copiers and Fax
 - Envelopes
 - Labels
 - Office Furnishings
 - Office Machines
 - Paper

Order Date

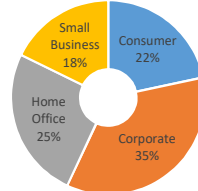
所有期间



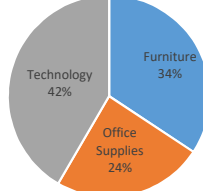
Sales by Product by Month



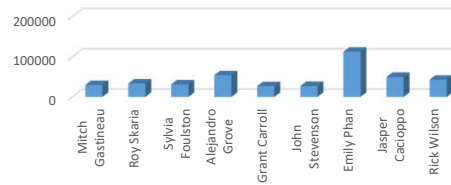
Total Sales by Customer



Total Sales by Product Type



Top 3 by Product



Sales Total and Trend by State

State	All	Furniture	Office Sup	Technology
Arizona	402867.15			
California	1277786.38			
Florida	449771.75			
Georgia	526895.79			
Illinois	1093077.78			
Kansas	224596.04			
Michigan	54858.71			
New York	876128.54			
North Carolina	51949.59			
Pennsylvania	743202.04			
Texas	632072.66			
Utah	768437.04			
Washington	487639.2			

Sales by Product

