

# Credit Card Transaction Report

Revenue

55M

Total Intrest

45M

Income

576M

CSS

3.19

Week\_Start\_Date

All

Average of Client\_Num by Card\_Category

Silver

Blue

Gold

Platinum

M

F

30M

25M

Average of Client\_Num by Gender

F

M

Average of Client\_Num by Qtr

Q4

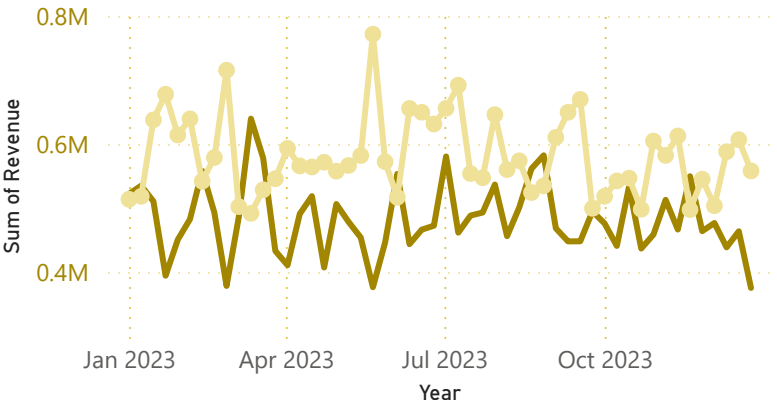
Q3

Q2

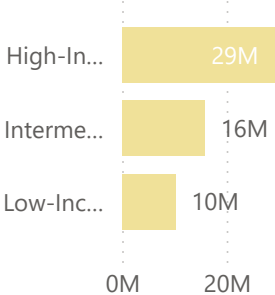
Q1

Customer_Job	Sum of Interest_Earned	Sum of Income	Sum of Revenue
Blue-collar	9,52,800.57	72262158	6904279
Businessman	25,39,390.31	186959919	17387832
Govt	11,60,016.37	88773989	8111701
Retirees	6,30,359.24	48675030	4535184
Selfemployeed	11,19,741.81	75313288	8261758
Total	78,43,382.23	575914439	55315410

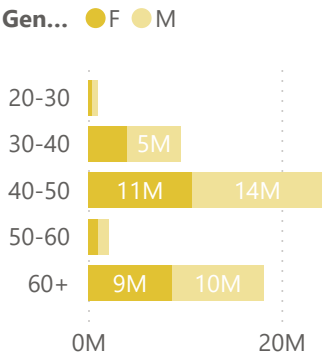
Revenue By Week



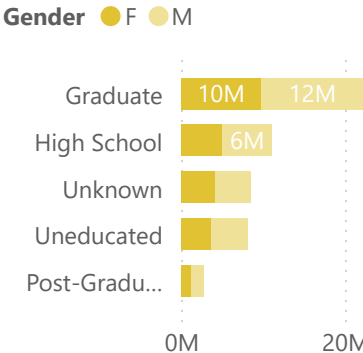
Revenue By Income Group



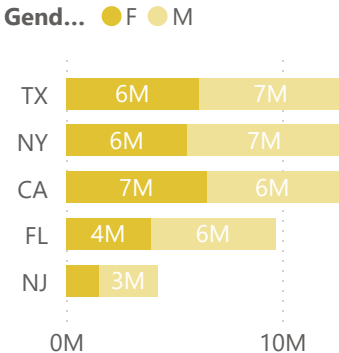
Revenue By Age group



Revenue By education level



Revenue By top 5 states



Revenue By Customer Job

