



Overview Dashboard

Time Analysis Dashboard

Details Dashboard

Vehicle
All

Payment_type
All



Uber Trip Analysis | Overview Analysis

01-06-2024

30-06-2024

City
All

104K

Total Bookings



\$1.6M

Total Booking...



\$15.0

Avg Booking...



349K...

Total Trip Distance



3 miles

Avg Trip Distance



16 min

Avg Trip Time

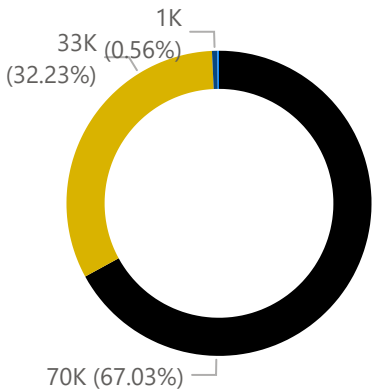


Total Bookings

Total Booking Amount

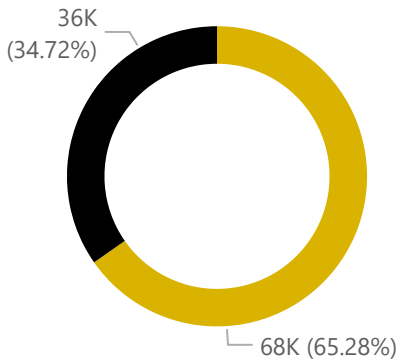
Total Trip Distance

Total Bookings by Payment Type



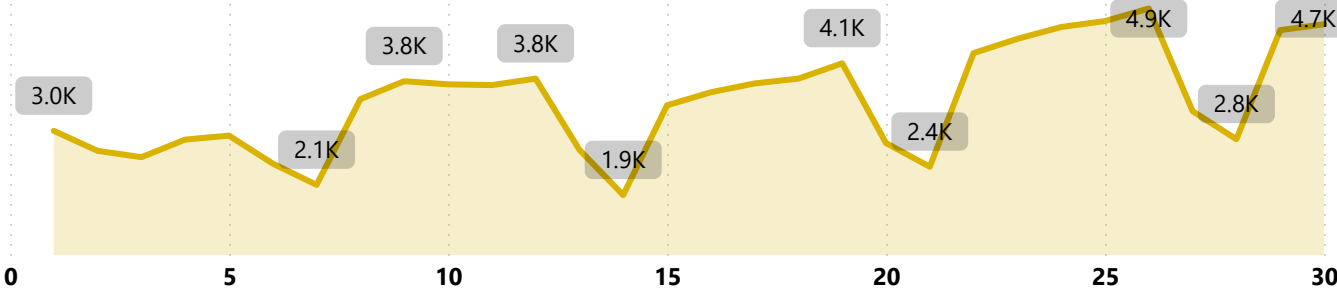
Uber Pay
Cash
Amazon Pay
Google Pay

Total Bookings by Trip Day/Night



Day Trip
Night Trip

Total Bookings by Day



Most Frequent Pickup Point

Penn Station/Madison Sq...

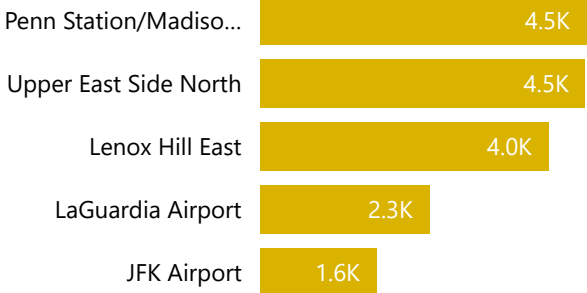
Most Frequent Dropoff Point

Upper East Side North

Farthest Trip

Pickup: Lower East Side → Drop-off: Crown Heights North (144.1 miles)

Total Booking by Location



Most Preferred Vehicle for Pickup Location



Vehicle Type Analysis

	Vehicle	Total Bookings	Total Booking Amount	Avg Booking Amount	Total Trip Distance
	UberX	38744	\$5,83,879.6	\$15.1	1,31,496.06
	Uber Black	16710	\$2,50,192.5	\$15.0	56,149.26
	UberXL	16698	\$2,49,424.4	\$14.9	55,720.68
	Uber Green	14498	\$2,16,180.8	\$14.9	48,777.52
	Uber Comfort	17078	\$2,53,995.5	\$14.9	56,790.29



Overview Dashboard

Time Analysis Dashboard

Details Dashboard

Vehicle
All

Payment_type
All



Uber Trip Analysis | Time Analysis

01-06-2024

30-06-2024

City
All

104K



Total Bookings

\$1.6M



Total Booking...

\$15.0



Avg Booking...

349K...



Total Trip Distance

3 miles



Avg Trip Distance

16 min



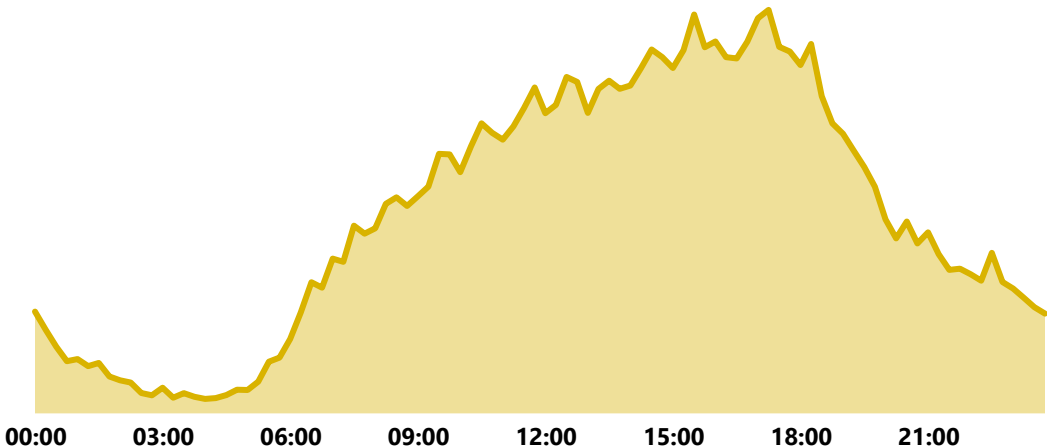
Avg Trip Time

Total Bookings

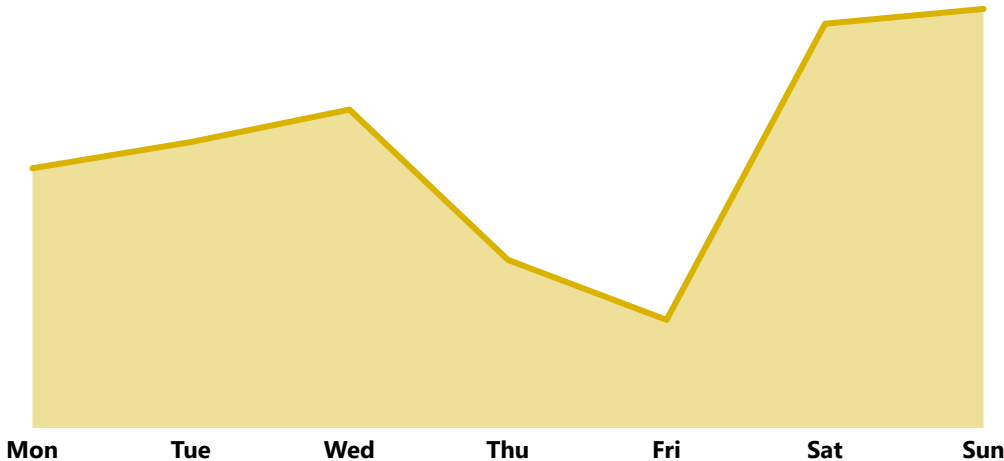
Total Booking Amount

Total Trip Distance

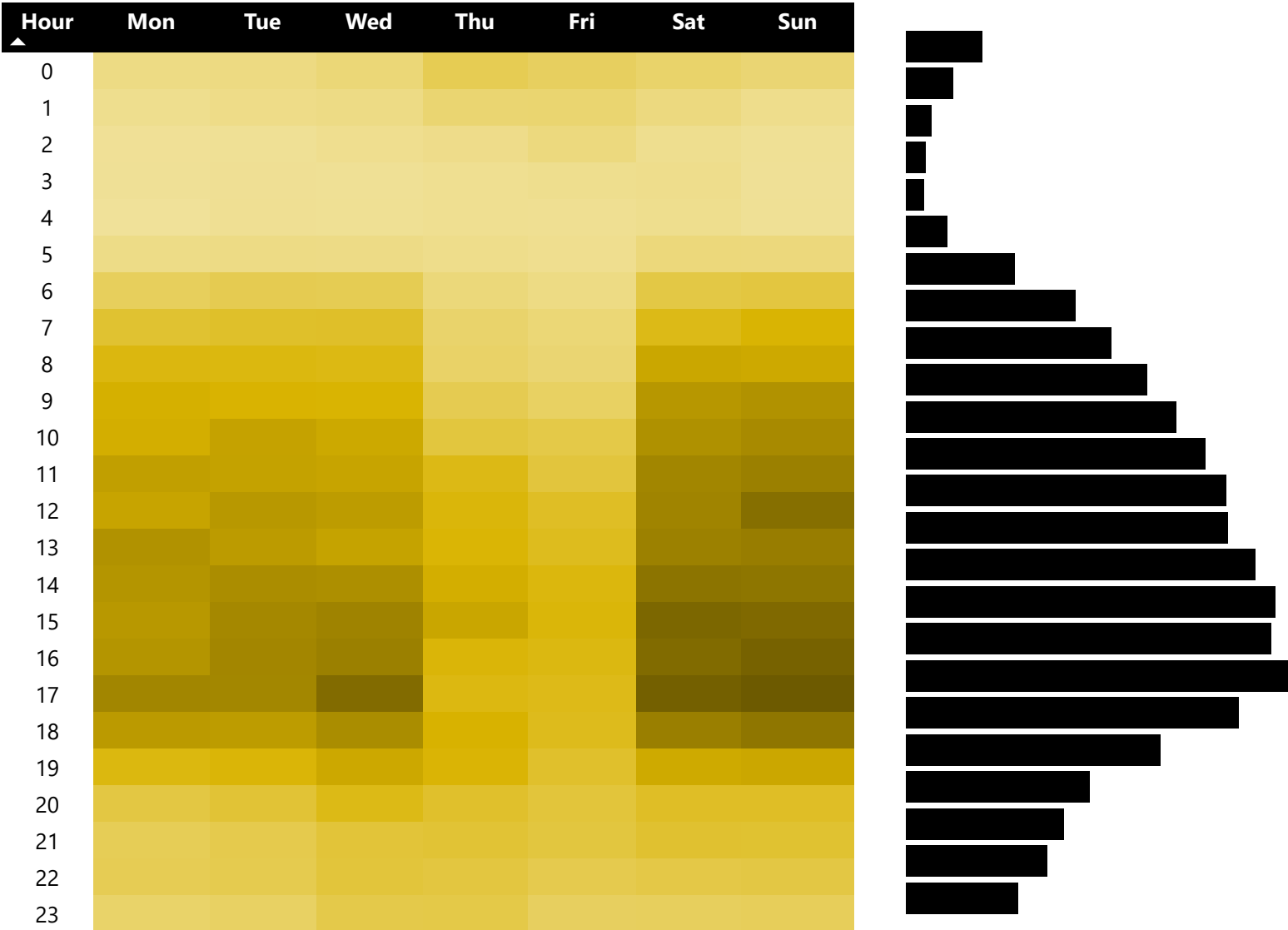
Total Booking Value by Pickup Time



Total Booking Value by Day Name



Total Booking Value by Day & Hour





Overview Dashboard

Time Analysis Dashboard

Details Dashboard

Vehicle

All

Payment_type

All



Uber Trip Analysis | Details



Trip ID	Pickup Date	Pickup Time	Pickup Location	Vehicle	Payment Mode	No. of Passenger	Total Trip Distance	Total Bookings	Total Booking Amount
2	09 June 2024	21:45:41	Sutton Place/Turtle Bay North	UberX	Uber Pay	2	4.19	2	\$22.5
2	11 June 2024	08:25:16	Upper East Side North	UberX	Uber Pay	6	4.41	2	\$24.4
2	14 June 2024	19:52:10	Penn Station/Madison Sq West	UberX	Uber Pay	2	7.20	2	\$35.2
2	17 June 2024	10:36:35	Lenox Hill East	UberX	Cash	2	7.84	2	\$28.5
2	17 June 2024	14:26:22	Upper East Side South	Uber Comfort	Uber Pay	2	4.11	2	\$24.2
2	19 June 2024	10:08:28	Lincoln Square West	UberX	Uber Pay	2	5.13	2	\$29.5
2	23 June 2024	10:53:52	Gramercy	UberX	Uber Pay	2	4.52	2	\$26.2
2	24 June 2024	17:47:33	Upper West Side South	UberX	Uber Pay	2	5.08	2	\$28.7
2	25 June 2024	19:10:34	Midtown East	UberX	Cash	2	4.23	2	\$19.5
2	27 June 2024	17:20:36	LaGuardia Airport	UberXL	Uber Pay	2	13.13	2	\$48.5
2	29 June 2024	12:11:48	Upper East Side South	UberX	Uber Pay	2	3.55	2	\$21.7
2	29 June 2024	15:55:17	Lincoln Square East	UberXL	Cash	2	3.47	2	\$15.5
2	30 June 2024	10:44:49	Lincoln Square West	UberX	Uber Pay	2	7.56	2	\$44.2
2	30 June 2024	10:45:28	Upper East Side North	UberX	Uber Pay	5	3.27	2	\$25.4
2	30 June 2024	12:06:32	Lenox Hill East	UberX	Uber Pay	2	16.27	2	\$80.1
1	01 June 2024	00:00:31	JFK Airport	Uber Green	Cash	1	12.59	1	\$37.0
1	01 June 2024	00:02:46	East Village	UberX	Cash	1	1.08	1	\$7.0
103728						146478	3,48,933.81	103728	\$15,53,672.8