

HR ANALYTICS DASHBOARD

Count of Employee

1416

Attrition

229

Attrition rate

16.17%

Avg Age

36.92

Avg Monthly income

6.52K

Avg Years

7.04

Department

Human Resources

Research & Development

Sales

Attrition by Gender

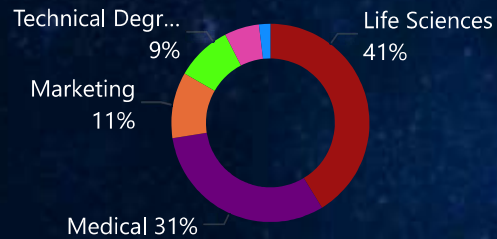
Male

138

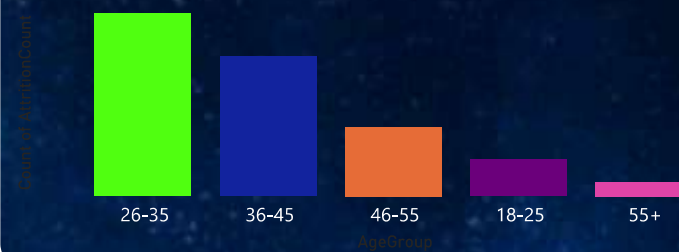
Female

77

Attrition by Education




Attrition by Age



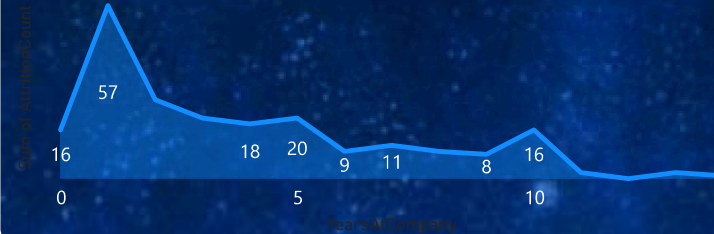
Job Satisfaction Role Wise

JobRole	1	2	3	4	Total
Healthcare Representative	26	19	41	41	127
Human Resources	10	16	13	12	51
Laboratory Technician	51	48	73	77	249
Manager	20	21	26	33	100
Manufacturing Director	26	32	44	37	139
Research Director	14	15	26	22	77
Research Scientist	49	49	87	90	275
Sales Executive	67	53	89	106	315
Sales Representative	12	21	28	22	83
Total	275	274	427	440	1416

Attrition by Age



Attrition by Years worked



Attrition by job role

