



HealthCare Analysis Dashboard

Aaron Adams
Patient Name

38
Age

Female
Gender

10 March 2021
Date of Admission

29 March 2021
Discharge Date

Elective

First Admission Type

16,712.9...

Room Number

₹1.42bn

Billing Amount

1
Stay Duration

2
Stay Duration

3
Stay Duration

4
Stay Duration

5
Stay Duration

6
Stay Duration

7
Stay Duration

8
Stay Duration

9
Stay Duration

Zuniga-White
Hospital

Thomas Hernandez
Doctor

Zuniga-Mcneil
Hospital

Shelley Sloan
Doctor

Zuniga-Marquez
Hospital

Judith Gilbert
Doctor

Zuniga-Mann
Hospital

Alejandro Scott
Doctor

Zuniga-Lopez
Hospital

Laurie King
Doctor

Zuniga, Berry ...
Hospital

Sierra Rowe
Doctor

Blood Type	Test Results	Medical Condition
A-	Abnormal	Arthritis
A-	Abnormal	Cancer
A-	Abnormal	Hypertension
A-	Inconclusive	Arthritis
A-	Inconclusive	Cancer
A-	Inconclusive	Hypertension
A-	Normal	Arthritis
A-	Normal	Cancer

Aetna
Insurance Provi...

Aspirin
Medication

Aetna
Insurance Provi...

Ibuprofen
Medication

Aetna
Insurance Provi...

Lipitor
Medication

Aetna
Insurance Provi...

Paracetamol
Medication

Aetna
Insurance Provi...

Penicillin
Medication

Blue Cross
Insurance Provi...

Aspirin
Medication




Duration Admit

08-05-2019 07-05-2024



Duration Discharge

09-05-2019 06-06-2024



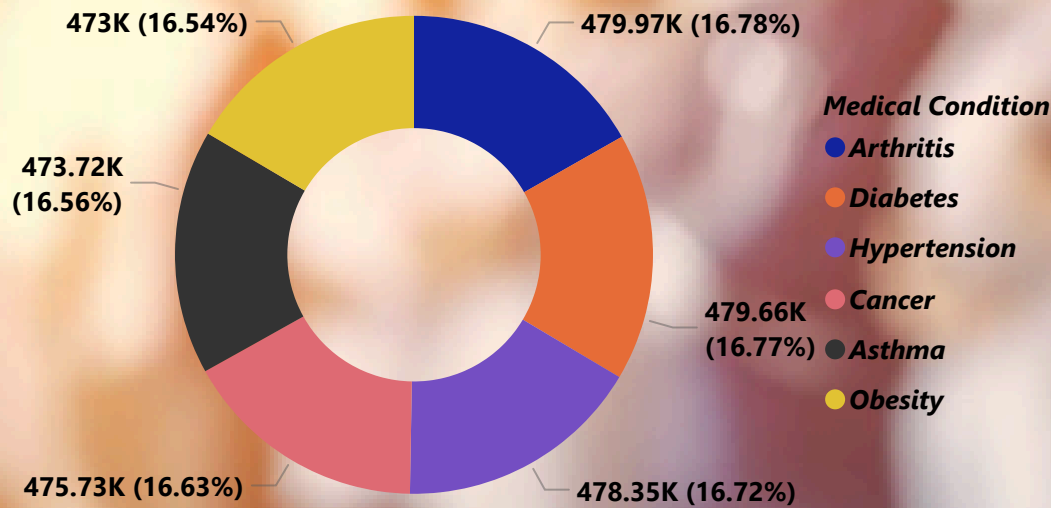
55.50K

Total number of Patient

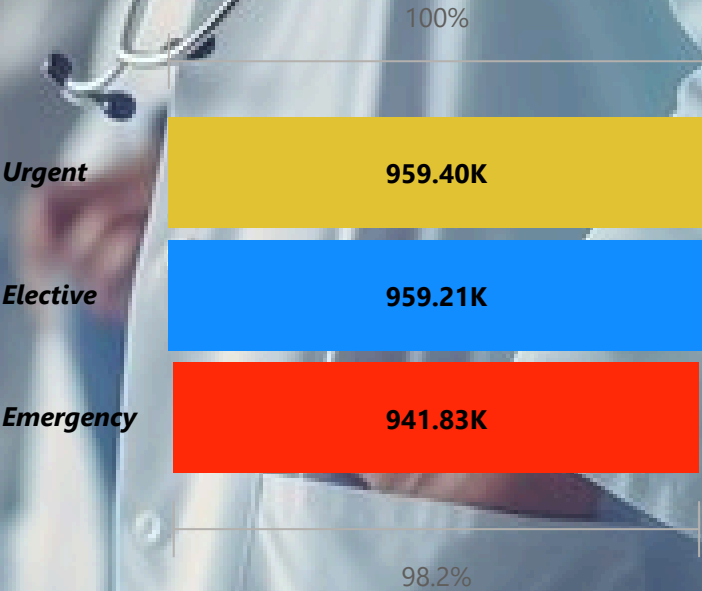
8

Total types of Blood

Age by Medical Condition



Admission Type



Ask a question about your data





Its a good learning experience for me while working on Power BI on the topic of Health Care . This project took me through the various phases were I learn various things. "HealthCare Analysis Dashboard" project has potential impact the hospital management by providing valuable insights ,improving decision making and enhancing patient care.