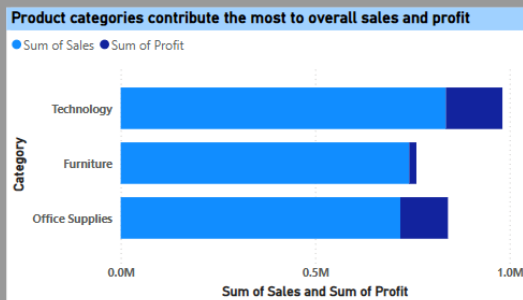


POWER BI ASSESSMENT

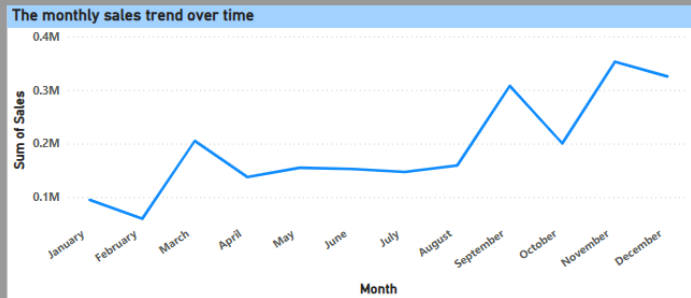
GUNJI POOJITHA

21WH1A0231

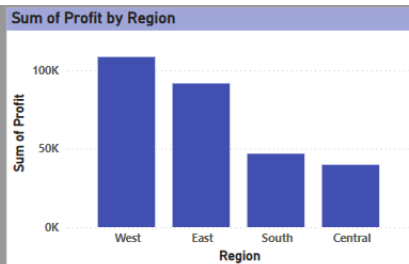
1



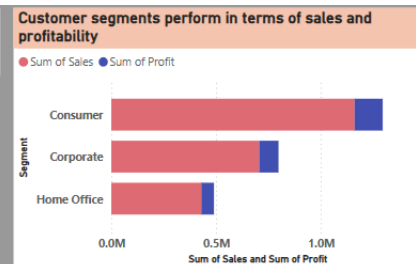
2



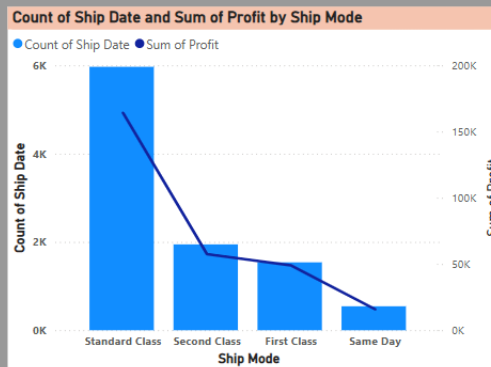
3



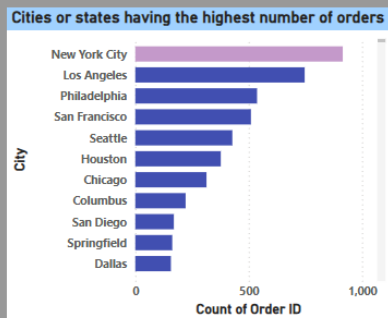
4



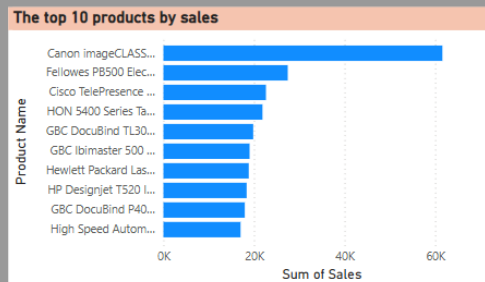
5



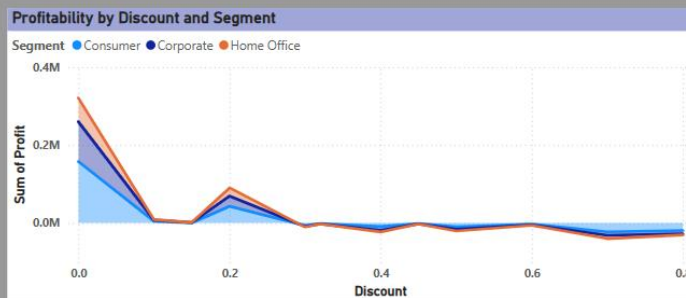
6



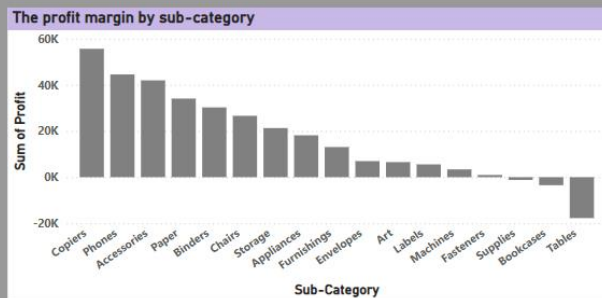
7



8



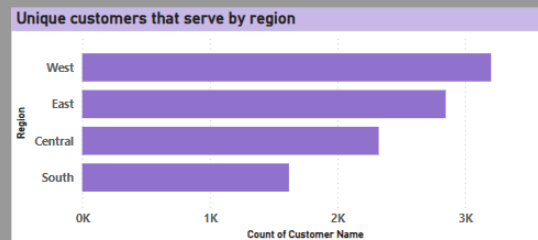
9



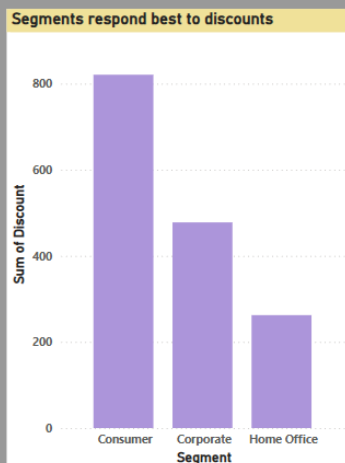
10

Sales varying by segment and region combined					
Segment	Central	East	South	West	Total
Consumer	2,52,031.43	3,50,908.17	1,95,580.97	3,62,880.77	11,61,401.35
Corporate	1,57,995.81	2,00,409.35	1,21,885.93	2,25,855.27	7,06,146.37
Home Office	91,212.64	1,27,463.73	74,255.00	1,36,721.78	4,29,653.15
Total	5,01,239.89	6,78,781.24	3,91,721.91	7,25,457.82	22,97,200.86

11



12



13

