

### 1. INTRODUCTION:

There are many apps related to education and it has been introduced by numerous educational websites. Over the past few years, there has been a tremendous change in the field of education. Many educational websites have been launched with an intention to help students of different classes in their studies.

**Gradeup App**, the fastest growing Mobile **learning** destination has launched an **excellent Exam Preparation App** for Banking, SSC, GATE, MBA, LAW, UPSC, Defence, Teaching, NET, State Exams and Other Sarkari Exams.

Gradeup is India's largest online preparation platform for competitive exams with a strong user base of more than 20 million exam aspirants. Through Live classes and emphasizing a structured methodology i.e. a daily study plan, they've made exam preparation highly effective; while optimizing the process by connecting students with peers pursuing similar objectives to facilitate the exchange of notes, clear doubts, and take better preparatory decisions.

It is the first & only Indian online platform to build a highly engaging community of expert mentors and students, where an aspirant can ask doubts, share updates, interact with mentors and peers to develop a 360-degree perspective on every topic in the most engaging manner. Gradeup was co-founded by Shobhit Bhatnagar, Vibhu Bhushan, and Sanjeev Kumar in 2015. Currently total number of employees in the organization are 330+.

Gradeup Classroom is a one-of its kind integrated program, with its online Live Courses providing a comprehensive learning experience from start to finish. It uses a number of tools and teaching techniques to enhance preparation including live quizzes and analysis, Weekly discussions, mock tests, 24x7 mentor support, Mind maps, A day-wise study plan for each course designed and delivered by the best teachers in the country.

Gradeup is a freemium platform. Anyone who is preparing for competitive exams can download the app and visit the website to prepare for respective exams, they can join the community, interact with fellow peers & mentors to get their doubts answered and they can access preparation material like previous years' papers, quizzes, etc. All of this is free of cost.

Additionally, on the platform, there are certain paid services like a) Green card- For Purchase of Test series and b) Classroom – Live classes, which aspirants can avail to add further value to their preparation.

Gradeup's vision is to deliver quality exam preparation across the country through the means of technology. In the next 5 years, they plan to cater to most of the exams that happen across India. "Prepare smart, Score better" is their thinking.

Gradeup is planning to launch Gradeup's vision is to deliver quality exam preparation across the country through the means of technology. In the next 5 years, they plan to cater to most of the exams that happen across India.

## 2. WHAT IS GRADEUP EXAM PREPARATION APP?



**Fig.2. Image of Gradeup App**

Gradeup is an amazing mock test app and test series app, through which you can test your level of exam preparation and also study from best mentors. Not only exam preparation, but through Gradeup Android app you can also access variety of high quality test series for your dream government exam. Through Gradeup test series you can test your preparation and also get the exam-like environment which further helps in time management and decision taking process during the actual exam.

Gradeup mock test is the another great feature of gradeup app, through which you can practice questions based on important topics of your desired exam. The questions are prepared by best subject matter experts, so you can easily trust the quality and the level of gradeup mock tests. You can buy Gradeup Green Card and unleash the mock test series of all government exams such as Bank, SSC, Railway, Teaching, UPSC, Defence, LAW, GATE, MBA and many more. Through this amazing feature you can save lot of money while preparing for multiple exams. Subscribe to online Gradeup Super Subscription and get access to all gradeup online coaching, live courses, previous year questions without spending money on buying them individually. This is the latest initiative taken by the gradeup to provide education to every segment of society. After all spreading education to every corner of the country is the aim of Gradeup!

Gradeup, an edtech startup in India that operates an exam preparation platform for undergraduate and postgraduate-level courses, has raised \$7 million from Times Internet as it looks to expand its business in the country. Gradeup started as a community for students to discuss their upcoming exams, and help one another with solving questions, said Shobhit Bhatnagar, co-founder and CEO of Gradeup, in an interview with TechCrunch. Some courses are free and some are paid, while those functionalities continue to be available on the platform,

Gradeup has expanded in the last year to offer online courses from teachers to help students prepare for exams. These courses, depending on their complexity and duration, cost anywhere between Rs 5,000 (\$70) and Rs 35,000 (\$500). These are live lectures that are designed to replicate the offline experience. Students can interact with the teacher through a chat room. Each class also has a “student success rate” team assigned to it that follows up with each student to check if they had any difficulties in learning any concept and take their feedback.

These extra efforts have helped Gradeup see more than 50% of its students finish their courses. Each year in India, more than 30 million students appear for competitive exams. A significant number of these students enroll themselves to tuitions and other offline coaching centers. Gradeup has amassed more than 15 million registered students who have enrolled to live lectures. The startup plans to use the fresh capital to expand its academic team to 100 faculty members (from 50 currently) and 200 subject matters and reach more users in smaller cities and towns in India. Students even in smaller cities and towns are paying a hefty amount of fee and are unable to get access to high-quality teachers, this is exactly void Gradeup is filling.

### Accessing the Gradeup app in laptop:-

Get apps from Microsoft Store on your Windows 10 PC

- 1 Go to the Start button, and then from the apps list select Microsoft Store.
- 2 Visit the Apps or Games tab in Microsoft Store.
- 3 To see more of any category, select Show all at the end of the row.
- 4 Select the app or game you'd like to download, and then select Get.

### Accessing Gradeup app in Mobile:-

To access this exam preparation app for bank, SSC and other government exams all you need is to:

- Visit google play store
- Type Gradeup app in the search bar
- You will see the download button
- Click on download button to get started.

**Note:** Gradeup is only available in Android. The Gradeup IOS App is yet to be launched.

### 3. HOW TO REGISTER IN GRADEUP APP?

Below are the steps to register in the app:

**Step:-1**

**Which exam are your preparin..**  
Get free live classes, quizzes & exam information.

Search exam

<b>Bank &amp; Insurance</b> RBI Officer Grade B...	<b>SSC &amp; Railways</b> SSC CGL , SSC CP...
<b>ESE/GATE/ PSUs</b> ESE, GATE, ISRO, B...	<b>UPSC Exams</b> UPSC EPFO , UPS...
<b>CAT &amp; MBA</b> TISSNET , MAT , CA...	<b>CTET &amp; Teaching</b> CTET Paper 1, CTE...
<b>UGC NET &amp; SET</b> UGC NET , MHSET...	<b>CSIR NET &amp; SET</b> CSIR NET, SET

**Step:-2**

**gradeup**

All set to gradeup your UPSC Exams exam prep?

+91 | Enter your mobile number

**CONTINUE**

Code Applied : pallavi14kodoli X

Already have an account? [LOGIN](#)

By signing up you agree to our [terms and policy](#)

**Step:-3**

**Enter OTP**  
Please enter the OTP sent to (+91) 7218396583 [Edit](#)

1 2 3 4 5 6 7 8 9 0 + #

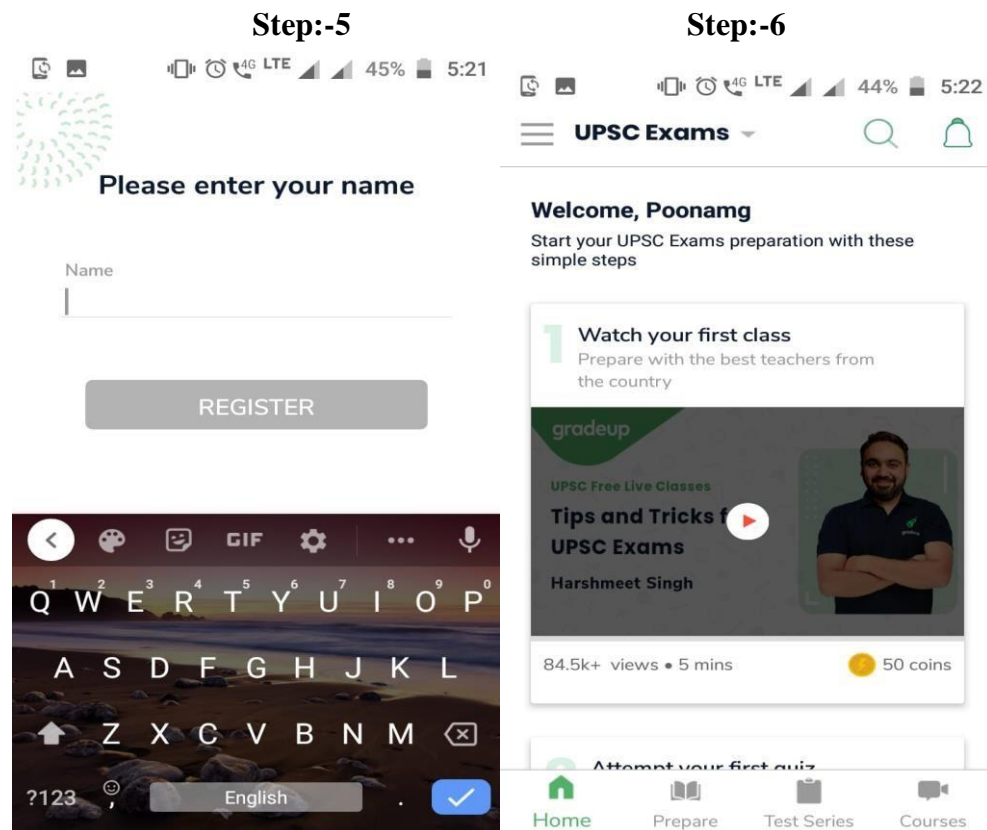
**SUBMIT OTP →**

**Step:-4**

**Please enter your name**

Name

**REGISTER**



**Fig.3. Steps to Register in the app**

## **4. HIGHLIGHTS OF GRADEUP APP:**

### **1. Gradeup Courses:-**

Live video courses with day-wise study plan is available in gradeup app.

### **2. Gradeup Test Series:-**

Through Gradeup test series you can test your preparation and also get the exam -like environment which further helps in time management and decision taking process during the actual exam. You can practice unlimited mock tests and can get All India Rank.

### **3. Free Videos:-**

Important topics are discussed in the videos, latest news and updates are also given and exam wise exam preparation is done, and subject wise video series is also available in the free videos. You can even access these free videos in the YouTube channel known as “Gradeup”.

### **4 .Previous year paper:-**

Previous year papers are available in this app for preparation which are designed by Subject Matter Experts . his helps in boosting Speed and Accuracy and is based on Exam trends and Syllabus and will enhance time Management Skills. we can use this concept by practicing past years paper and get exam ready.

### **5. Free Quizzes:-**

We can attempt topic wise quizzes for improving our score. These quizzes are also designed by tter Experts. Over 2000 questions for every exam are available, it provides easy evaluation of progress and variety of practice questions are available.

Gradeup National Scholarship test(GNST) is the one in which gradeup offers scholarship worth 2 crore to the students who qualify both stages. Candidates must appear for GNST which will be scheduled in two stages. Through GNST you will be able to analyse your academic strength and areas of improvement. Topper from GNST will get all free access to gradeup app.

- After opening the app in mobile it will look like as given below:

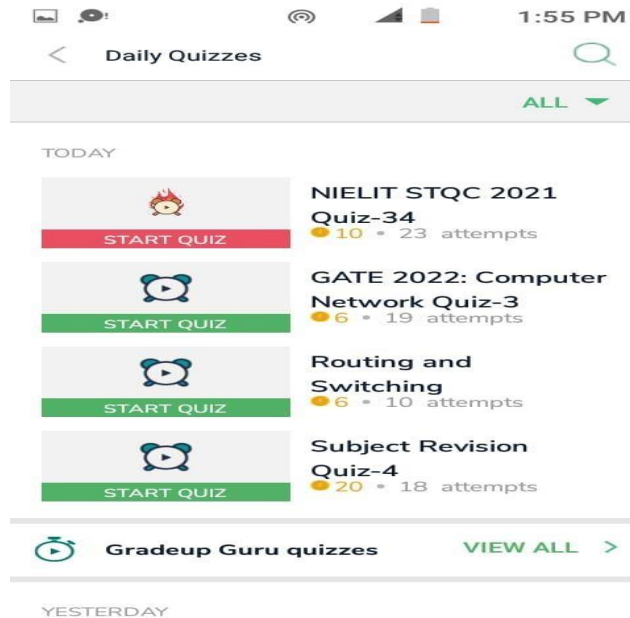
The below image is the home page of the app which give us the options to select. We can select anything from the options like daily quiz, video series, doubts, previous papers and more.



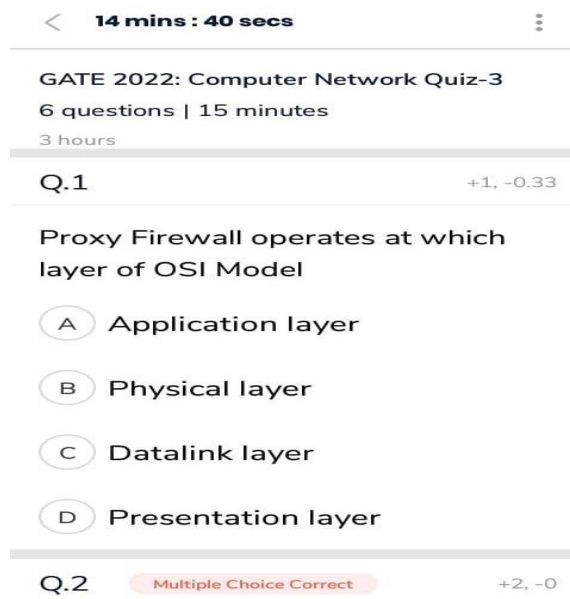
**Fig.4.1. Home Page**



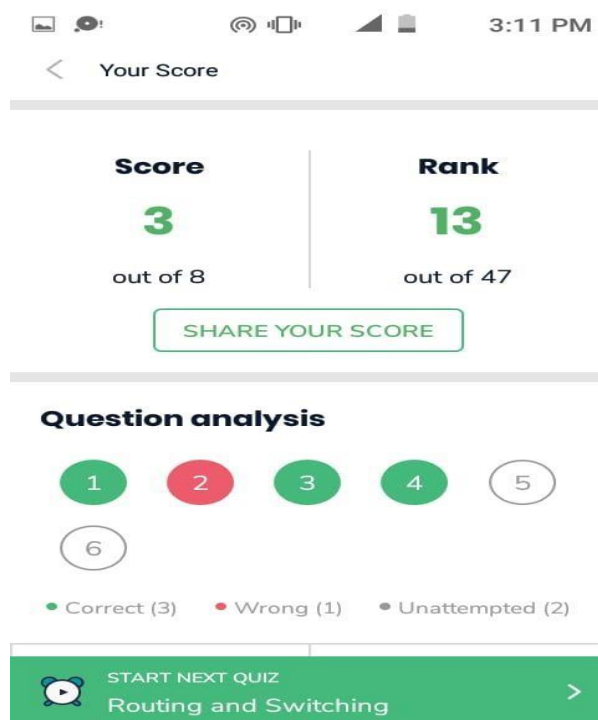
When we select daily quiz it will give more further options as shown in below fig 2. We can select any quiz to solve from the list of quizzes. After submitting the quiz the result will be displayed as shown in below fig 3b. fig 3 a shows how questions are displayed and have to select one option from MCQs. This will be useful to analyse our progress. After completing one quiz we can start next quiz on the same page. We can start any random quiz as shown in fig 3 c.



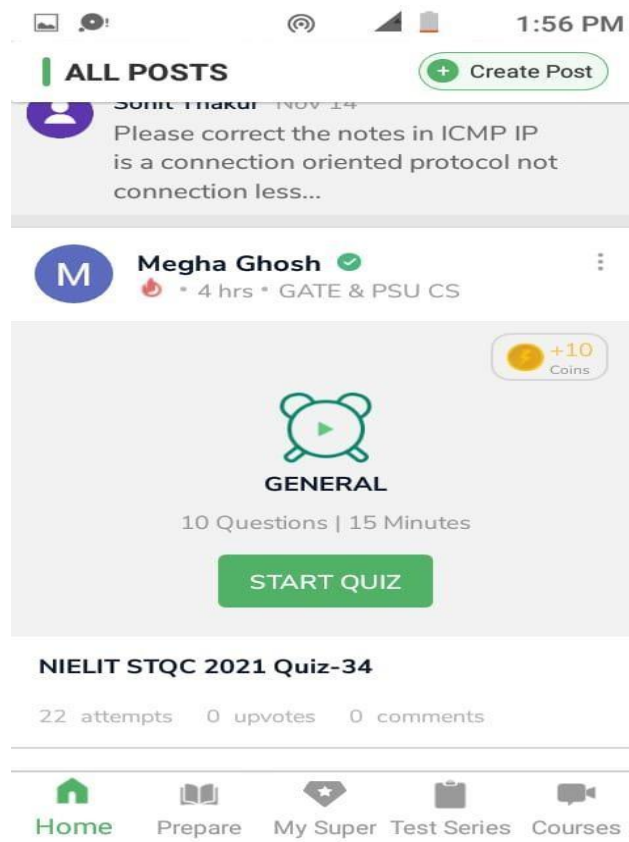
**Fig.4.2. Daily Quizzes**



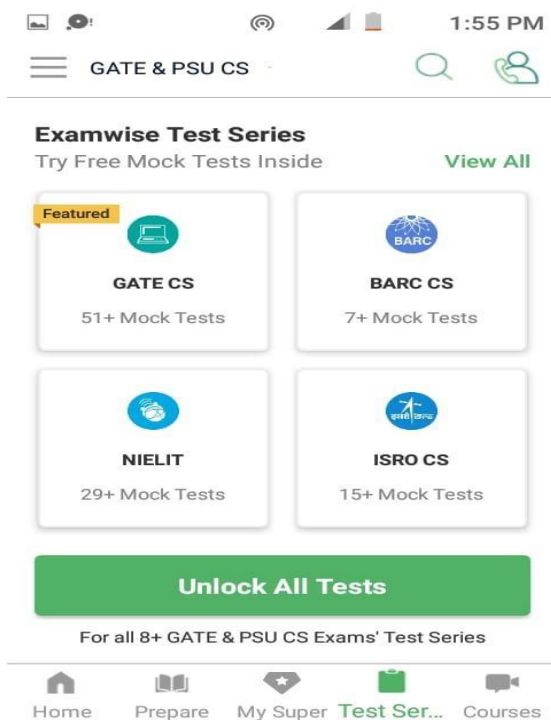
**Fig.4.3 Quiz Question**



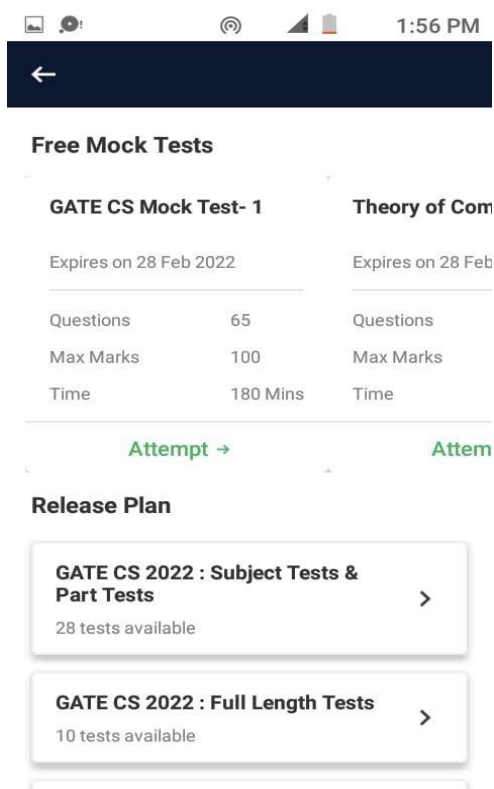
**Fig.4.4. Quiz result**



**Fig.4.5. Random Quiz**



**Fig.4.6.Test Series**



**Fig.4.7.Free Mock Tests**

When we select Test Series section we can see the free available mock tests and we can select any of the test which are of 3 hours duration as shown in above fig 4 a and fig 4 b.

## **5. PREPARATION AND TOOLS USED:**

We prepared power point presentation of "Gradeup App" in Marathi language and gave the presentation in front of students of CodeExpert Technology. For that we used the following tools,

### **1. Software Tools:-**

1. Microsoft Power Point
2. Microsoft Word

### **2. Hardware Tools:-**

1. Laptop
2. L.C.D Projector

## 6. SNAPSHOTS OF PRESENTATION SLIDES:

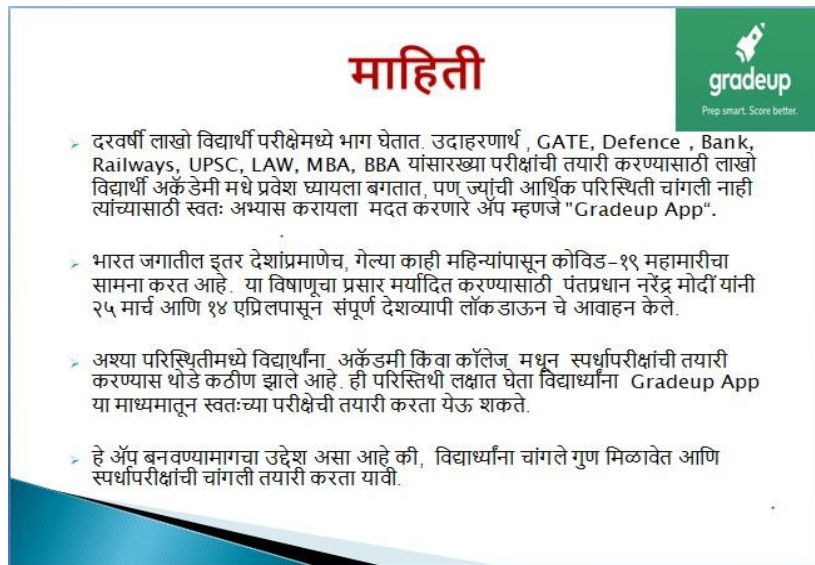



  
**संत गजानन महाराज अभियांत्रिकी**  
**महाविद्यालय, महागाव.**  
 संगणक विज्ञान विभाग

**विषय :- ग्रेडअप ॲप**  
**मार्गदर्शक :- प्रो.पी.आर. गड्यानावर**  
**गट सदस्य :-**

नाव	पी.आर.एन. नंबर
मृणाली गणपती पाटील	२०१८०८४१००
पूनम मारुती गावडे	२०१८०८३९४१
पल्लवी विरपाक्ष कोडोली	२०१७०७२१८३
रोशन कुमार कृष्णा मौझी	२०१७०७५९२०

**Fig.6.1. First Slide**



**माहिती**


- दरवर्षी लाखो विद्यार्थी परीक्षेमध्ये भाग घेतात. उदाहरणार्थ, GATE, Defence, Bank, Railways, UPSC, LAW, MBA, BBA यांसारख्या परीक्षांची तयारी करण्यासाठी लाखो विद्यार्थी अकॅडेमी मध्ये प्रवेश घ्यायला बगतात, पण ज्यांची आर्थिक परिस्थिती चांगली नाही त्यांच्यासाठी स्वतः अभ्यास करायला मदत करणारे ॲप म्हणजे "Gradeup App".
- भारत जगातील इतर देशांप्रमाणेच, गेल्या काही महिन्यांपासून कोविड-१९ महामारीचा सामना करत आहे. या विषाणूचा प्रसार मर्यादित करण्यासाठी पंतप्रधान नरेंद्र मोदी यांनी २५ मार्च आणि १४ एप्रिलपासून संपूर्ण देशव्यापी लॉकडाऊन चे आवाहन केले.
- अश्या परिस्थितीमध्ये विद्यार्थ्यांना अकॅडेमी किंवा कॉलेज मधून स्पर्धापरीक्षांची तयारी करण्यास थोडे कठीण झाले आहे. ही परिस्थिती लक्षात घेता विद्यार्थ्यांना Gradeup App या माध्यमातून स्वतःच्या परीक्षेची तयारी करता येऊ शकते.
- हे ॲप बनवण्यामागचा उद्देश असा आहे की, विद्यार्थ्यांना चांगले गुण मिळावेत आणि स्पर्धापरीक्षांची चांगली तयारी करता यावी.

**Fig.6.2. Introduction Slide**




**Fig.6.3.1. How to download app Slide**



**Fig.6.3.2. How to download app Slide**


## वैशिष्ट्ये



- Gradeup App हे self study app आहे .
- Gradeup App मध्ये आपण Daily Quize द्वारे Coins कमावू शकतो . मिळवलेले Coins वापरून आपण जे paid courses आहेत ते मोफत शिकू शकतो.
- जर आपण Daily Quize द्वारे २००० Coins मिळवले तर आपल्याला १५ दिवसांसाठी मोफत Green Card Access मिळतो. त्याचबरोबर, आपण ५००० Coins मिळवले तर आपल्याला ७ दिवसांसाठी Super Access मिळतो.
- या ॲपमध्ये आपण Video Series द्वारे सर्व प्रकारच्या घटनांचे तसेच चालू घडामोडींचे पूर्ण Video बघू शकतो.
- आपल्याला मागील वर्षातील प्रश्नसंच हवे असल्यास या ॲपमध्ये सहजरीत्या उपलब्ध होवू शकतात.

**Fig.6.4.1. Features Slide**

## वैशिष्ट्ये



- आपल्याला जर काही प्रश्नांबद्दल शंका असतील किंवा काही प्रश्नांची उत्तरे मिळत नसतील तर या ॲपद्वारे आपण ते प्रश्न इतरांसमोर मांडू शकतो. त्याचबरोबर, दुसऱ्यांनी विचारलेल्या प्रश्नांची उत्तरे देवून या ॲपमध्ये आपण अजून जास्त कमावू शकतो.
- स्पर्धापरीक्षा मध्ये काही बदल झाल्यास किंवा काही नवीन महितीतंत्रयान समाविष्ट झाल्यास या ॲपमध्ये आपल्याला समजते.

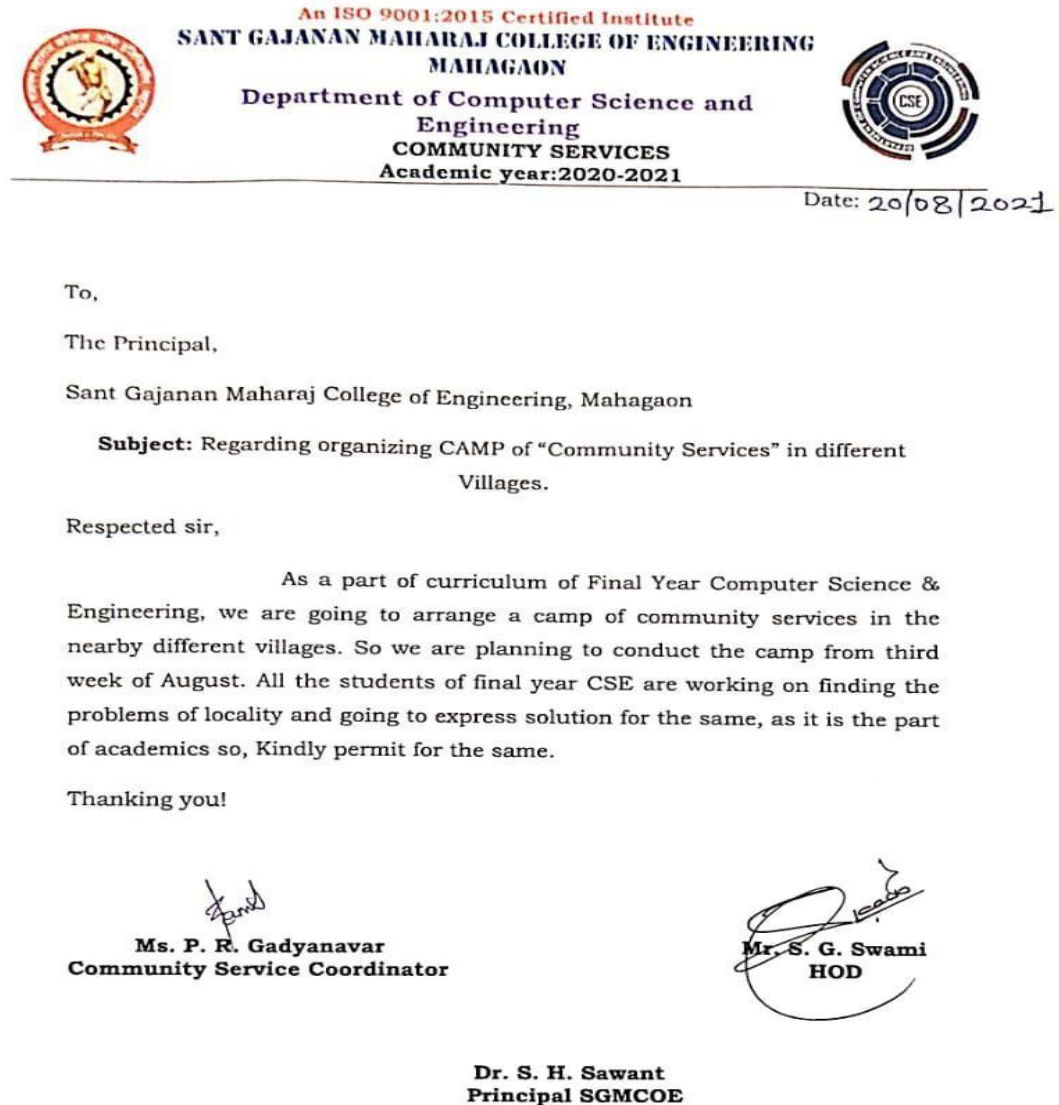
**Fig.6.4.2. Features Slide**





**Fig.6.5 Last Slide**

## 7. LETTERS:



**Fig.7.1. Permission Letter**



DTE Inst. Code EN6803

Approved by: AKTE, DTE, Govt. of Maharashtra,  
Affiliated to Shivaji University

AKTE Reg. No. (Mahagaon/2012/1) 1111/2001, Govt. No. TRAM/2012/1436/002, Part-4  
S. G. M. R. H. A. R. C. S.

**SANT GAJANAN MAHARAJ COLLEGE  
OF ENGINEERING, MAHAGAON.**

Site Chinchewadi, Tal. Gadhinglaj, Dist. Kolhapur-416503 (MH)  
(02327)-216109, 275581 Fax: (02327)-275581

**Adv. Annasaheb D. Chavan**  
Founder-Chairman

DATE: 20/8/21

SGMCE/2021-22/67

प्रति,

मा. महोदय,

Mr. Rohit Pote Sir

(Code Expert Technology)

विषय: शासकीय व निमशासकीय योजनेअंतर्गत .....Gradeup App..... संदर्भात शिविर  
आयोजित करणेबाबत.

महोदय,

आपणास कळविणेस आनंद होत आहे की आमच्या महाविद्यालयातील अंतिम वर्ष  
संगणक शास्त्र व अभियांत्रिकी विभागातील शिक्षक विद्यार्थी राष्ट्रीय सेवा योजनेअंतर्गत  
आपल्या संस्थेमध्ये शासकीय व निमशासकीय योजनेअंतर्गत .....Gradeup App.....  
संदर्भात माहिती शिविर (Camp) आयोजित करू इच्छितात. तरी कृपया आपण सहकार्य  
करून शिविर आयोजित करण्यासाठी योग्य ती मदत करावी ही विनंती.

कळावे,



आपला विश्वासू,

(डॉ. संजय सावंत)

**Principal**

Sant Gajanan Maharaj College of Engineering  
Mahagaon, Site-Chinchewadi  
Tal. Gadhinglaj, Dist. Kolhapur


**Fig.7.2. Invitation Letter**





## 8. PRESENTATION PHOTOS:














## 10.FEEDBACK FORMS:

An ISO 9001:2015 Certified Institute  
**SANT GAJANAN MAHARAJ COLLEGE OF ENGINEERING**  
**MAHAGAON**  
Department of Computer Science and Engineering  
**COMMUNITY SERVICES**  
**FEEDBACK FORM (अभिप्राय फॉर्म)**

Name: भीमर विलास देशमुख  
(नाव):  
Camp Place: ठाडहिंमज  
(ठिकाण):  
Date: 20-08-2021  
(तारीख):

\*Note: Mark the appropriate Option as (✓)  
खालील रकान्यात योग्य ठिकाणी (✓) अशी खूण करा.


1. Is this presentation useful to you? (ही माहिती तुमच्या उपयोगाची आहे का?)	Yes (होय)	<input checked="" type="checkbox"/>	No (नाही)	<input type="checkbox"/>
2. Are you understand this service? (तुम्हाला ही माहिती समजली का?)	Yes (होय)	<input checked="" type="checkbox"/>	No (नाही)	<input type="checkbox"/>
3. Are you want to get benefit of this service? (तुम्हाला या सेवेचा लाभ घ्यावासा वाटतो का?)	Yes (होय)	<input checked="" type="checkbox"/>	No (नाही)	<input type="checkbox"/>
4. Are you know this service previously? (तुम्हाला ही सेवा पूर्वी माहित होती का?)	Yes (होय)	<input type="checkbox"/>	No (नाही)	<input checked="" type="checkbox"/>
5. How was the presentation? (तुम्हाला सादरीकरण कसे वाटले?) (उत्कृष्ट)	Excellent (उत्कृष्ट)	<input checked="" type="checkbox"/>	Good (चांगले)	<input type="checkbox"/>
6. How was the information? (तुम्हाला माहिती कशी वाटली?) (उत्कृष्ट)	Excellent (उत्कृष्ट)	<input checked="" type="checkbox"/>	Good (चांगले)	<input type="checkbox"/>
7. Comment (टिप्पणी)	<u>दिलेली माहिती आम्हाला खूप उपयोगाची आहे.</u>			
 (सही) Sign				

**Fig.10.1. Feedback Form**


An ISO 9001:2015 Certified Institute  
**SANT GAJANAN MAHARAJ COLLEGE OF ENGINEERING**  
**MAHAGAON**  
 Department of Computer Science and Engineering  
**COMMUNITY SERVICES**  
**FEEDBACK FORM (अभिप्राय फॉर्म)**

Name: तेजस दिपक धुमाके  
 (नाव):  
 Camp Place: गडहिंगवज  
 (ठिकाण):  
 Date: 20-08-2021  
 (तारीख):


\*Note: Mark the appropriate Option as (✓)  
 खालील रकान्यात योग्य ठिकाणी (✓) अशी खूण करा.

1. Is this presentation useful to you? (ही माहिती तुमच्या उपयोगाची आहे का?)	Yes (होय)	<input checked="" type="checkbox"/>	No (नाही)	<input type="checkbox"/>
2. Are you understand this service? (तुम्हाला ही माहिती समजली का?)	Yes (होय)	<input checked="" type="checkbox"/>	No (नाही)	<input type="checkbox"/>
3. Are you want to get benefit of this service? (तुम्हाला या सेवेचा लाभ घ्यावासा वाटतो का?)	Yes (होय)	<input checked="" type="checkbox"/>	No (नाही)	<input type="checkbox"/>
4. Are you know this service previously? (तुम्हाला ही सेवा पूर्वी माहित होती का?)	Yes (होय)	<input type="checkbox"/>	No (नाही)	<input checked="" type="checkbox"/>
5. How was the presentation? (तुम्हाला सादरीकरण कसे वाटले?) (उत्कृष्ट)	Excellent (उत्कृष्ट)	<input checked="" type="checkbox"/>	Good (चांगले)	<input type="checkbox"/>
6. How was the information? (तुम्हाला माहिती कशी वाटली?) (उत्कृष्ट)	Excellent (उत्कृष्ट)	<input checked="" type="checkbox"/>	Good (चांगले)	<input type="checkbox"/>
7. Comment (टिप्पणी)	युप उत्कृष्ट सादरीकरण झाले			
 (सही) Sign				

**Fig.10.2. Feedback Form**



An ISO 9001:2015 Certified Institute  
**SANT GAJANAN MAHARAJ COLLEGE OF ENGINEERING**  
**MAHAGAON**  
 Department of Computer Science and Engineering  
**COMMUNITY SERVICES**  
**FEEDBACK FORM (अभिप्राय फॉर्म)**





Name: राम सुरेश देकर (नाव): Camp Place: दाहिनेल (ठिकाण): Date: 20-08-2021 (तारीख):			
*Note: Mark the appropriate Option as (✓) खालील रकान्यात योग्य ठिकाणी (✓) अशी खूण करा.			
1. Is this presentation useful to you? (ही माहिती तुमच्या उपयोगाची आहे का?)	Yes (होय)	<input checked="" type="checkbox"/>	No (नाही) <input type="checkbox"/>
2. Are you understand this service? (तुम्हाला ही माहिती समजली का?)	Yes (होय)	<input checked="" type="checkbox"/>	No (नाही) <input type="checkbox"/>
3. Are you want to get benefit of this service? (तुम्हाला या सेवेचा लाभ घ्यावासा वाटतो का?)	Yes (होय)	<input checked="" type="checkbox"/>	No (नाही) <input type="checkbox"/>
4. Are you know this service previously? (तुम्हाला ही सेवा पूर्वी माहित होती का?)	Yes (होय)	<input type="checkbox"/>	No (नाही) <input checked="" type="checkbox"/>
5. How was the presentation? (तुम्हाला सादरीकरण कसे वाटले?) (उत्कृष्ट)	Excellent <input type="checkbox"/>	Good (चांगले) <input checked="" type="checkbox"/>	Fair (बरे) <input type="checkbox"/>
6. How was the information? (तुम्हाला माहिती कशी वाटली?) (उत्कृष्ट)	Excellent <input checked="" type="checkbox"/>	Good (चांगले) <input type="checkbox"/>	Fair (बरे) <input type="checkbox"/>
7. Comment (टिप्पणी)			
(सही) Sign			

**Fig.10.3. Feedback Form**



An ISO 9001:2015 Certified Institute  
**SANT GAJANAN MAHARAJ COLLEGE OF ENGINEERING**  
**MAHAGAON**  
 Department of Computer Science and Engineering  
**COMMUNITY SERVICES**  
**FEEDBACK FORM (अभिप्राय फॉर्म)**





Name: अभय विष्णु कुडुकर  
 (नाव):  
 Camp Place: गडहिंग्लज  
 (ठिकाण):  
 Date: 20-08-2021  
 (तारीख):


\*Note: Mark the appropriate Option as (✓)  
 खालील रकान्यात योग्य ठिकाणी (✓) अशी खूण करा.


1. Is this presentation useful to you? (ही माहिती तुमच्या उपयोगाची आहे का?)	Yes (होय)	<input checked="" type="checkbox"/>	No (नाही)	<input type="checkbox"/>
2. Are you understand this service? (तुम्हाला ही माहिती समजली का?)	Yes (होय)	<input checked="" type="checkbox"/>	No (नाही)	<input type="checkbox"/>
3. Are you want to get benefit of this service? (तुम्हाला या सेवेचा लाभ घ्यावासा वाटतो का?)	Yes (होय)	<input checked="" type="checkbox"/>	No (नाही)	<input type="checkbox"/>
4. Are you know this service previously? (तुम्हाला ही सेवा पूर्वी माहित होती का?)	Yes (होय)	<input type="checkbox"/>	No (नाही)	<input checked="" type="checkbox"/>
5. How was the presentation? (तुम्हाला सादरीकरण कसे वाटले?) (उत्कृष्ट)	Excellent (उत्कृष्ट)	<input checked="" type="checkbox"/>	Good (चांगले)	<input type="checkbox"/>
6. How was the information? (तुम्हाला माहिती कशी वाटली?) (उत्कृष्ट)	Excellent (उत्कृष्ट)	<input checked="" type="checkbox"/>	Good (चांगले)	<input type="checkbox"/>
7. Comment (टिप्पणी)	आम्ही या माहितीचा चांगल्या प्रकारे वापर करीन. खुप चांगले सादरीकरण			
(सही) Sign				

**Fig.10.4. Feedback Form**





An ISO 9001:2015 Certified Institute  
**SANT GAJANAN MAHARAJ COLLEGE OF ENGINEERING**  
**MAHAGAON**  
 Department of Computer Science and Engineering  
**COMMUNITY SERVICES**  
**FEEDBACK FORM (अभिप्राय फॉर्म)**



Name: अभिमन्यु शिवाजी पाटील (नाव):	
Camp Place: गडहिंग्लज (ठिकाण):	
Date: 20-08-2021 (तारीख):	
*Note: Mark the appropriate Option as (✓) खालील रकान्यात योग्य ठिकाणी (✓) अशी खूण करा.	
1. Is this presentation useful to you? (ही माहिती तुमच्या उपयोगाची आहे का?)	Yes (होय) <input checked="" type="checkbox"/> No (नाही) <input type="checkbox"/>
2. Are you understand this service? (तुम्हाला ही माहिती समजली का?)	Yes (होय) <input checked="" type="checkbox"/> No (नाही) <input type="checkbox"/>
3. Are you want to get benefit of this service? (तुम्हाला या सेवेचा लाभ घ्यावासा वाटतो का?)	Yes (होय) <input checked="" type="checkbox"/> No (नाही) <input type="checkbox"/>
4. Are you know this service previously? (तुम्हाला ही सेवा पूर्वी माहित होती का?)	Yes (होय) <input type="checkbox"/> No (नाही) <input checked="" type="checkbox"/>
5. How was the presentation? (तुम्हाला सादरीकरण कसे वाटले?) (उत्कृष्ट)	Excellent <input checked="" type="checkbox"/> Good (चांगले) <input type="checkbox"/> Fair (बरे) <input type="checkbox"/>
6. How was the information? (तुम्हाला माहिती कशी वाटली?) (उत्कृष्ट)	Excellent <input checked="" type="checkbox"/> Good (चांगले) <input type="checkbox"/> Fair (बरे) <input type="checkbox"/>
7. Comment (टिप्पणी) उत्कृष्ट सादरीकरण	
 (सही) Sign	


**Fig.10.5. Feedback Form**

An ISO 9001:2015 Certified Institute  
**SANT GAJANAN MAHARAJ COLLEGE OF ENGINEERING  
 MAHAGAON**  
 Department of Computer Science and Engineering  
**COMMUNITY SERVICES**  
**FEEDBACK FORM (अभिप्राय फॉर्म)**





Name: नीतीन सुब्रात मंडले  
 (नाव):  
 Camp Place: अडिहिल  
 (ठिकाण):  
 Date: 20-08-2021  
 (तारीख):


\*Note: Mark the appropriate Option as (✓)  
 खालील रकान्यात योग्य ठिकाणी (✓) अशी खूण करा.

1. Is this presentation useful to you? (ही माहिती तुमच्या उपयोगाची आहे का?)	Yes (होय)	<input checked="" type="checkbox"/>	No (नाही)	<input type="checkbox"/>
2. Are you understand this service? (तुम्हाला ही माहिती समजली का?)	Yes (होय)	<input checked="" type="checkbox"/>	No (नाही)	<input type="checkbox"/>
3. Are you want to get benefit of this service? (तुम्हाला या सेवेचा लाभ घ्यावासा वाटतो का?)	Yes (होय)	<input checked="" type="checkbox"/>	No (नाही)	<input type="checkbox"/>
4. Are you know this service previously? (तुम्हाला ही सेवा पूर्वी माहित होती का?)	Yes (होय)	<input type="checkbox"/>	No (नाही)	<input checked="" type="checkbox"/>
5. How was the presentation? (तुम्हाला सादरीकरण कसे वाटले?) (उत्कृष्ट)	Excellent (उत्कृष्ट)	<input checked="" type="checkbox"/>	Good (चांगले)	<input type="checkbox"/>
6. How was the information? (तुम्हाला माहिती कशी वाटली?) (उत्कृष्ट)	Excellent (उत्कृष्ट)	<input checked="" type="checkbox"/>	Good (चांगले)	<input type="checkbox"/>
7. Comment (टिप्पणी)	<u>खूप धन सादरिका</u>			
 (सही) Sign				

**Fig.10.6. Feedback Form**




An ISO 9001:2015 Certified Institute  
**SANT GAJANAN MAHARAJ COLLEGE OF ENGINEERING**  
**MAHAGAON**  
 Department of Computer Science and Engineering  
**COMMUNITY SERVICES**  
**FEEDBACK FORM (अभिप्राय फॉर्म)**




Name: <u>खंजय विष्णू सावंत</u> (नाव):	
Camp Place: <u>महाराष्ट्र</u> (ठिकाण):	
Date: <u>20-08-2021</u> (तारीख):	
*Note: Mark the appropriate Option as (✓) खालील रकान्यात योग्य ठिकाणी (✓) अशी खूण करा.	
1. Is this presentation useful to you? (ही माहिती तुमच्या उपयोगाची आहे का?)	Yes <input checked="" type="checkbox"/> No <input type="checkbox"/> (होय) (नाही)
2. Are you understand this service? (तुम्हाला ही माहिती समजली का?)	Yes <input checked="" type="checkbox"/> No <input type="checkbox"/> (होय) (नाही)
3. Are you want to get benefit of this service? (तुम्हाला या सेवेचा लाभ घ्यावासा वाटतो का?)	Yes <input checked="" type="checkbox"/> No <input type="checkbox"/> (होय) (नाही)
4. Are you know this service previously? (तुम्हाला ही सेवा पूर्वी माहित होती का?)	Yes <input type="checkbox"/> No <input checked="" type="checkbox"/> (होय) (नाही)
5. How was the presentation? Excellent <input checked="" type="checkbox"/> Good <input type="checkbox"/> Fair <input type="checkbox"/> (तुम्हाला सादरीकरण कसे वाटले?) (उत्कृष्ट) (चांगले) (बरे)	
6. How was the information? Excellent <input checked="" type="checkbox"/> Good <input type="checkbox"/> Fair <input type="checkbox"/> (तुम्हाला माहिती कशी वाटली?) (उत्कृष्ट) (चांगले) (बरे)	
7. Comment (टिप्पणी) <u>खूप बान सादरीकरण</u>	
<u>S. Sawant</u> (सही) Sign	

**Fig.10.7. Feedback Form**





An ISO 9001:2015 Certified Institute  
**SANT GAJANAN MAHARAJ COLLEGE OF ENGINEERING**  
**MAHAGAON**  
 Department of Computer Science and Engineering  
**COMMUNITY SERVICES**  
**FEEDBACK FORM (अभिप्राय फॉर्म)**





Name: <u>शुभम नारायण केसकर</u> (नाव):	
Camp Place: <u>गडहिंगवज</u> (ठिकाण):	
Date: <u>20-08-2021</u> (तारीख):	
*Note: Mark the appropriate Option as (✓) खालील रकान्यात योग्य ठिकाणी (✓) अशी खूण करा.	
1. Is this presentation useful to you? (ही माहिती तुमच्या उपयोगाची आहे का?)	Yes <input checked="" type="checkbox"/> No <input type="checkbox"/> (होय) (नाही)
2. Are you understand this service? (तुम्हाला ही माहिती समजली का?)	Yes <input checked="" type="checkbox"/> No <input type="checkbox"/> (होय) (नाही)
3. Are you want to get benefit of this service? (तुम्हाला या सेवेचा लाभ घ्यावासा वाटतो का?)	Yes <input checked="" type="checkbox"/> No <input type="checkbox"/> (होय) (नाही)
4. Are you know this service previously? (तुम्हाला ही सेवा पूर्वी माहित होती का?)	Yes <input type="checkbox"/> No <input checked="" type="checkbox"/> (होय) (नाही)
5. How was the presentation? Excellent <input checked="" type="checkbox"/> Good <input type="checkbox"/> Fair <input type="checkbox"/> (तुम्हाला सादरीकरण कसे वाटले?) (उत्कृष्ट) (चांगले) (बरे)	
6. How was the information? Excellent <input checked="" type="checkbox"/> Good <input type="checkbox"/> Fair <input type="checkbox"/> (तुम्हाला माहिती कशी वाटली?) (उत्कृष्ट) (चांगले) (बरे)	
7. Comment (टिप्पणी) <u>उपयोगाची माहिती आहे.</u>	
<u>SNKESANKAR</u> (सही) Sign	

**Fig.10.8. Feedback Form**




An ISO 9001:2015 Certified Institute  
**SANT GAJANAN MAHARAJ COLLEGE OF ENGINEERING**  
**MAHAGAON**  
 Department of Computer Science and Engineering  
**COMMUNITY SERVICES**  
**FEEDBACK FORM (अभिप्राय फॉर्म)**



Name: खिम्म पुंडनिक पाटील  
 (नाव):  
 Camp Place: अहमदनगर  
 (ठिकाण):  
 Date: 20-08-2021  
 (तारीख):

\*Note: Mark the appropriate Option as (✓)  
 खालील रकान्यात योग्य ठिकाणी (✓) अशी खूण करा.

1. Is this presentation useful to you? (ही माहिती तुमच्या उपयोगाची आहे का?)	Yes (होय)	<input checked="" type="checkbox"/>	No (नाही)	<input type="checkbox"/>
2. Are you understand this service? (तुम्हाला ही माहिती समजली का?)	Yes (होय)	<input checked="" type="checkbox"/>	No (नाही)	<input type="checkbox"/>
3. Are you want to get benefit of this service? (तुम्हाला या सेवेचा लाभ घ्यावासा वाटतो का?)	Yes (होय)	<input checked="" type="checkbox"/>	No (नाही)	<input type="checkbox"/>
4. Are you know this service previously? (तुम्हाला ही सेवा पूर्वी माहित होती का?)	Yes (होय)	<input type="checkbox"/>	No (नाही)	<input checked="" type="checkbox"/>
5. How was the presentation? Excellent (तुम्हाला सादरीकरण कसे वाटले?) (उत्कृष्ट)	<input checked="" type="checkbox"/>	Good (चांगले)	<input type="checkbox"/>	Fair (बरे)
6. How was the information? Excellent (तुम्हाला माहिती कशी वाटली?) (उत्कृष्ट)	<input checked="" type="checkbox"/>	Good (चांगले)	<input type="checkbox"/>	Fair (बरे)
7. Comment (टिप्पणी) <u>Good Performance</u>				
 (सही) Sign				

**Fig.10.9. Feedback Form**

An ISO 9001:2015 Certified Institute  
**SANT GAJANAN MAHARAJ COLLEGE OF ENGINEERING  
MAHAGAON**  
Department of Computer Science and Engineering  
**COMMUNITY SERVICES**  
**FEEDBACK FORM (अभिप्राय फॉर्म)**



Name: आदित्य नंदकुमार शिंदे  
 (नाव):  
 Camp Place: गडहिंग्लज  
 (ठिकाण):  
 Date: 20-08-2021  
 (तारीख):

\*Note: Mark the appropriate Option as (✓)  
 खालील रकान्यात योग्य ठिकाणी (✓) अशी खूण करा.

1. Is this presentation useful to you? (ही माहिती तुमच्या उपयोगाची आहे का?)	Yes (होय)	<input checked="" type="checkbox"/>	No (नाही)	<input type="checkbox"/>
2. Are you understand this service? (तुम्हाला ही माहिती समजली का?)	Yes (होय)	<input checked="" type="checkbox"/>	No (नाही)	<input type="checkbox"/>
3. Are you want to get benefit of this service? (तुम्हाला या सेवेचा लाभ घ्यावासा वाटतो का?)	Yes (होय)	<input checked="" type="checkbox"/>	No (नाही)	<input type="checkbox"/>
4. Are you know this service previously? (तुम्हाला ही सेवा पूर्वी माहित होती का?)	Yes (होय)	<input type="checkbox"/>	No (नाही)	<input checked="" type="checkbox"/>
5. How was the presentation? (तुम्हाला सादरीकरण कसे वाटले?) (उत्कृष्ट)	Excellent (उत्कृष्ट)	<input checked="" type="checkbox"/>	Good (चांगले)	<input type="checkbox"/>
6. How was the information? (तुम्हाला माहिती कशी वाटली?) (उत्कृष्ट)	Excellent (उत्कृष्ट)	<input checked="" type="checkbox"/>	Good (चांगले)	<input type="checkbox"/>
7. Comment (टिप्पणी)	<u>अपेक्षित ज्ञान सादरिकरण</u>			
<u>Ashinde</u> (सही) Sign				

**Fig.10.10. Feedback Form**

An ISO 9001:2015 Certified Institute  
**SANT GAJANAN MAHARAJ COLLEGE OF ENGINEERING**  
**MAHAGAON**  
 Department of Computer Science and Engineering  
**COMMUNITY SERVICES**  
**FEEDBACK FORM (अभिप्राय फॉर्म)**

Name: केशव विकास पाटील  
 (नाव):  
 Camp Place: ठासहिल्लज  
 (ठिकाण):  
 Date: 20-08-2021  
 (तारीख):

\*Note: Mark the appropriate Option as (✓)  
 खालील रकान्यात योग्य ठिकाणी (✓) अशी खूण करा.

1. Is this presentation useful to you? (ही माहिती तुमच्या उपयोगाची आहे का?)	Yes (होय)	<input checked="" type="checkbox"/>	No (नाही)	<input type="checkbox"/>
2. Are you understand this service? (तुम्हाला ही माहिती समजली का?)	Yes (होय)	<input checked="" type="checkbox"/>	No (नाही)	<input type="checkbox"/>
3. Are you want to get benefit of this service? (तुम्हाला या सेवेचा लाभ घ्यावासा वाटतो का?)	Yes (होय)	<input checked="" type="checkbox"/>	No (नाही)	<input type="checkbox"/>
4. Are you know this service previously? (तुम्हाला ही सेवा पूर्वी माहित होती का?)	Yes (होय)	<input type="checkbox"/>	No (नाही)	<input checked="" type="checkbox"/>
5. How was the presentation? (तुम्हाला सादरीकरण कसे वाटले?) (उत्कृष्ट)	Excellent (उत्कृष्ट)	<input checked="" type="checkbox"/>	Good (चांगले)	<input type="checkbox"/>
6. How was the information? (तुम्हाला माहिती कशी वाटली?) (उत्कृष्ट)	Excellent (उत्कृष्ट)	<input checked="" type="checkbox"/>	Good (चांगले)	<input type="checkbox"/>
7. Comment (टिप्पणी)	<u>Very Good.</u>			
<u>KPatil</u> (सही) Sign				

**Fig.10.11. Feedback Form**

## **12. REFERENCES:**

- I. Gradeup App– Apps on Google Play.
- II. What is Gradeup App ? – Quora.
- III. What is Gradeup Exam Preparation App– youtube.

### CONCLUSION:

The objective of community service is to aware the students about “Gradeup Exam Preparation App”. We done this with the topic “Gradeup App” and successfully conveyed the information and benefits about our topic to the community

