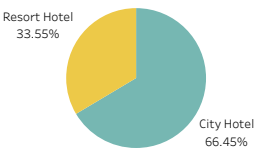
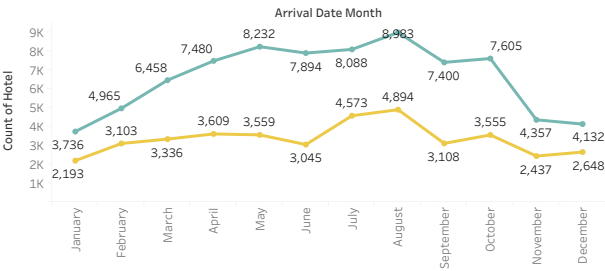


# HOTEL BOOKING ANALYSIS

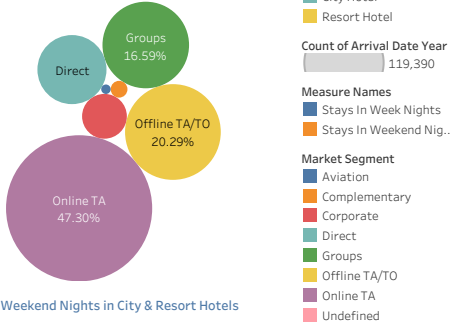
Total Bookings in Resort and City Hotel



Bookings of City & Resort Hotel According to Month



Bookings According to Market Segments



**Hotel**

- City Hotel
- Resort Hotel

**Count of Arrival Date Year**

119,390

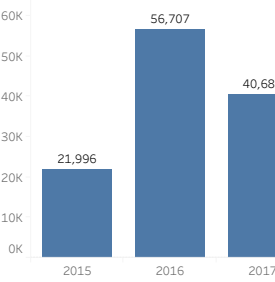
**Measure Names**

- Stays In Week Nights
- Stays In Weekend Nig..

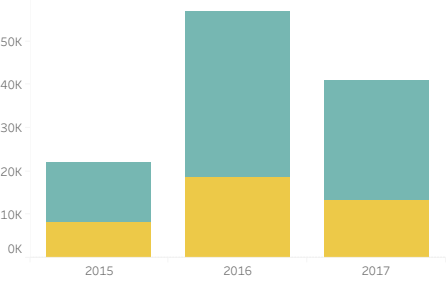
**Market Segment**

- Aviation
- Complementary
- Corporate
- Direct
- Groups
- Offline TA/TO
- Online TA
- Undefined

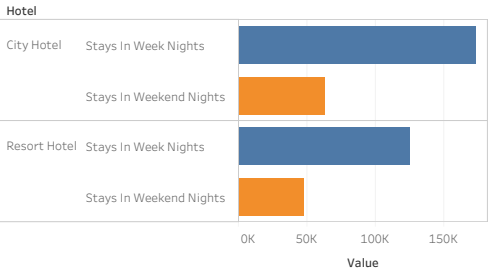
Total Bookings in consecutive Years




Total Bookings of Resort & City Hotel in consecutive Years



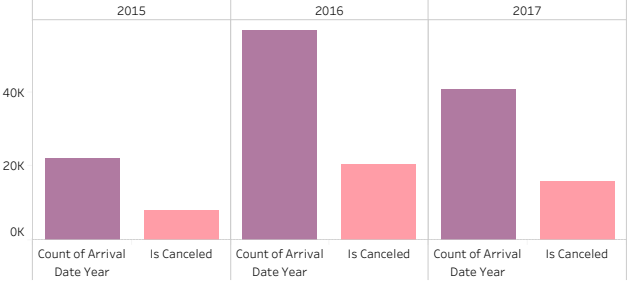
Stays in Week Nights & Weekend Nights in City & Resort Hotels



Repeated Guest in City & Resort Hotels



Cancellations of Hotels per Year With Number Of Bookings



Guests Visiting From Different Countries

