











## FILTERS

Region	All
Division	All
Customer	All

## Top 10 Products

### By Net Sales 2021

All Values are in USD

Products	Net Sales 2020	Net Sales 2021	21 vs 20
AQ Electron 4 3600 DP	3.0M	19.4M	 541.3%
AQ Smash 2	0.4M	11.2M	 2489.5%
AQ Home Allin1	0.7M	5.2M	 669.0%
AQ GT 21	0.8M	4.4M	 461.1%
AQ Pen Drive DRC	0.6M	3.8M	 487.7%
AQ Zion Saga	0.7M	3.6M	 428.5%
AQ Mx NB	0.0M	1.4M	 5623.5%
AQ LION x3	0.1M	1.2M	 1692.3%
AQ LION x2	0.1M	0.9M	 1668.9%
AQ LION x1	0.0M	0.8M	 1619.5%
<b>Grand Total</b>	<b>6.4M</b>	<b>52.0M</b>	<b>708.0%</b>

