

Search *h5p.org*



PHP Requisições GET via Formulário - Parte I


Submitted by [Antônio José de...](#) on Sat, 04/05/2025 - 21:29


Thank you for trying out H5P. To get started with H5P read our [getting started guide](#)





Complete o código escrevendo as palavras ausentes.

```
<! DOCTYPE ✓ html>
<html>
  <head> ✓
    < meta ✓ charset="UTF- 8 ✓ ">
    <title>Cálculo de Círculo</title>
  </head>
  < body ✓ >
    < h1 ✓ >Calculadora de Círculo</h1>
    <form method ✓ ="get" action ✓ ="circulo. php ✓ ">
      <label for="diametro">Diâmetro do círculo (cm):</ label ✓ >
      < input ✓ type="number" name=" diam ✓ ">
      <input type ✓ ="submit">
    </ form ✓ >
    < ?php ✓
      // Verifica se o formulário foi submetido
      if ( isset ✓ ( $_GET ✓ ['diam'])) {
        // Valor do diâmetro informado
        $diametro = $_GET[' diam ✓ '];
        $raio = $diametro ✓ 2 ✓ ;
        $area = 3.14 x pow($raio, 2);
        $perimetro ✓ = 3.14 x $diametro;
        echo " <ul> ✓ ";
        echo ✓ "<li>Perímetro = ". $perimetro ✓ ." cm</li>";
        echo "<li>Área = ". $area. ✓ " cm²</li>";
        echo "</ul>";
      } ✓
    ?>
  </body>
  < ✓ >
```

You got 27 of 27 blanks correct

 You get 27 of 27 items correct

 27/27

 Reuse  Rights of use  Embed 

New to H5P? Read the [installation guide](#) to get H5P on your own site.

Navigation

[Home](#)

[Examples & Downloads](#)

[Documentation](#)

[Goals & Roadmap](#)

[Forum](#)

Connect with H5P

[Facebook](#)

[Twitter](#)

[GitHub](#)

[Contact Form](#)

About

H5P is an open source community driven project. Join the Community and help us create richer online experiences!

[Project Licensing Information](#)

[About the Project](#)

H5P is a registered trademark of H5P Group

[Privacy policy](#) | Copyright © 2025

