

Credit Card Transaction Report

Week_Start_Date

All

Revenue

55M

Total Interest

7.8M

Trans Amount


44.5M

Trans Count

655.7K

F

M



Q4

Q3

Q2

Q1

Silver

Blue

Gold

Platinum

High

low

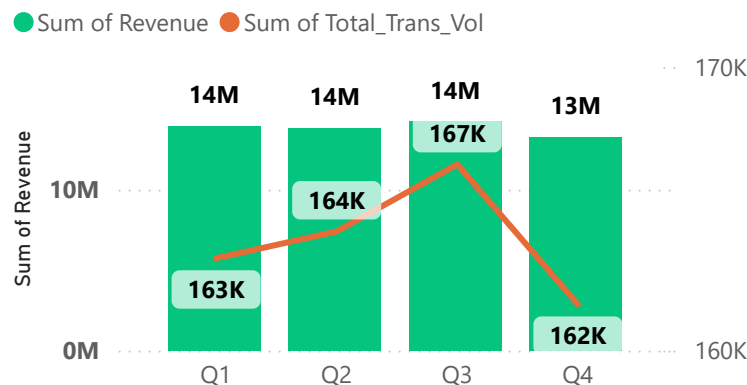
Med

938.65M

938.65M

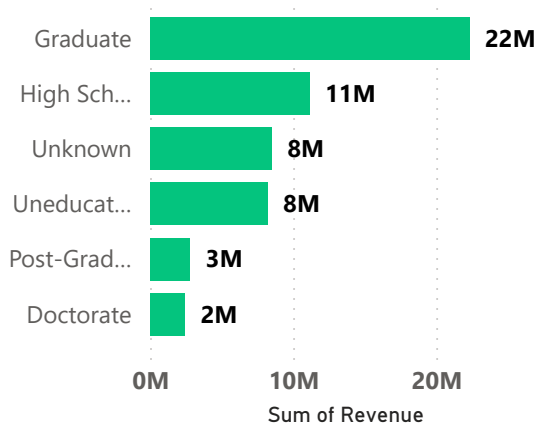
938.65M

QTR Revenue and Total_Trans_count

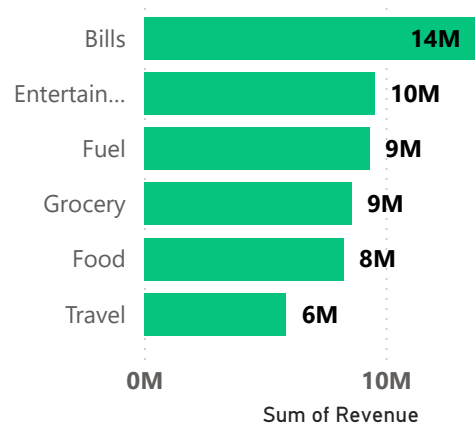


Card_Category	Sum of Revenue	Sum of Total_Trans_Amt	Sum of Interest_Earned
Blue	46139398	36957875	6495888
Silver	5586332	4586746	812081
Gold	2454072	2024078	373784
Platinum	1135608	953314	161629
Total	55315410	44522013	7843382

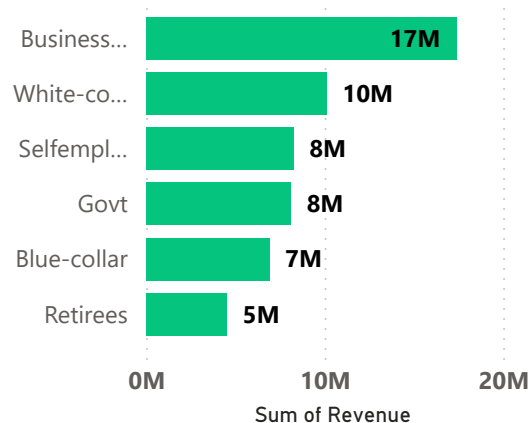
Revenue by Education_Level



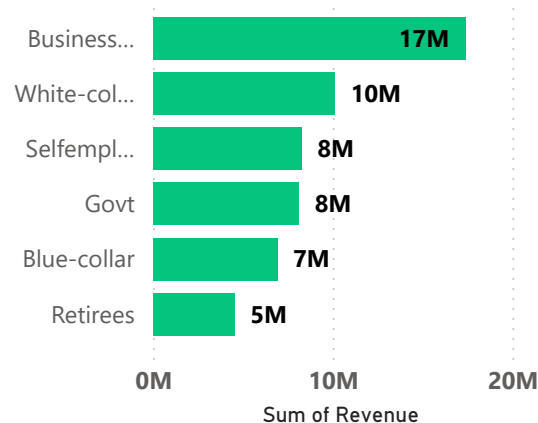
Revenue by Expenditure Type



Revenue by Customer_Job



Revenue by Customer_Job



Credit Card Customer Report

Revenue

55M

Total Interest

8M

Income

576M

CSS


3.19

Week_Start_Date

All

M

F



Q4

Q3

Q2

Q1

Silver

Blue

Gold

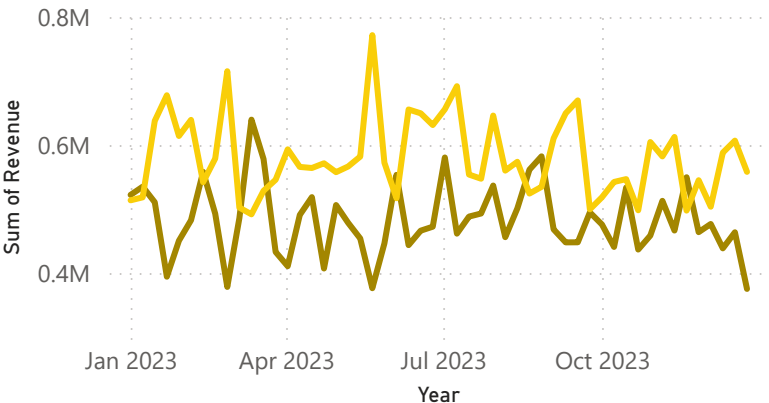
Platinum

Swipe

Online

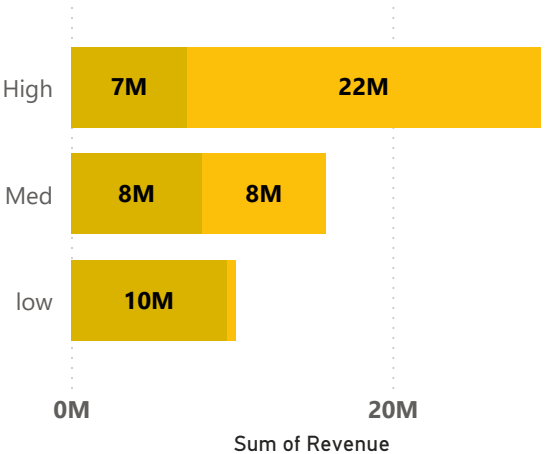
Chip

Revenue by Week

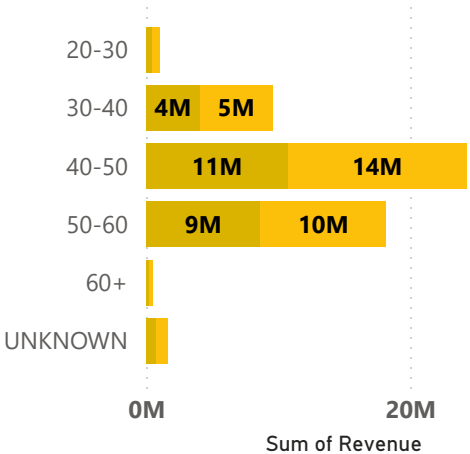


Customer_Job	Sum of Revenue	Sum of Income	Sum of Interest_Earned
Blue-collar	6904279	72262158	952801
Businessman	17387832	186959919	2539390
Govt	8111701	88773989	1160016
Retirees	4535184	48675030	630359
Selfemployeed	8261758	75313288	1119742
White-collar	10114656	103930055	1441074
Total	55315410	575914439	7843382

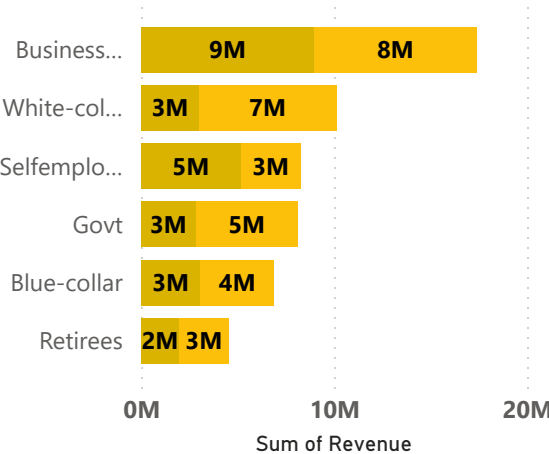
Revenue by Income



Revenue by Age Group



Revenue by Customer Job



Revenue by Education Level

