

Name : Prachi Sharma

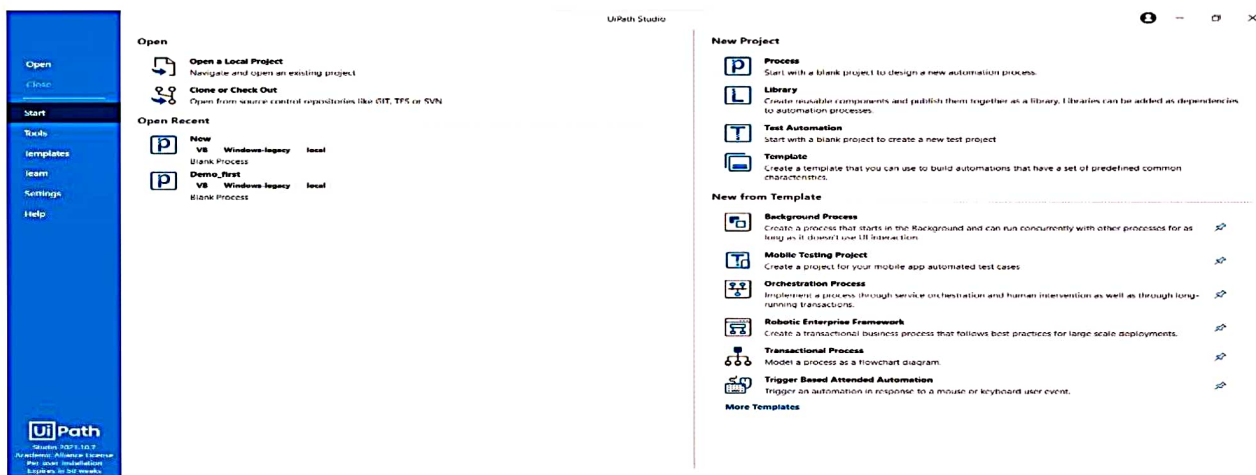
Branch : CSE

Roll no. : 2022a1r179

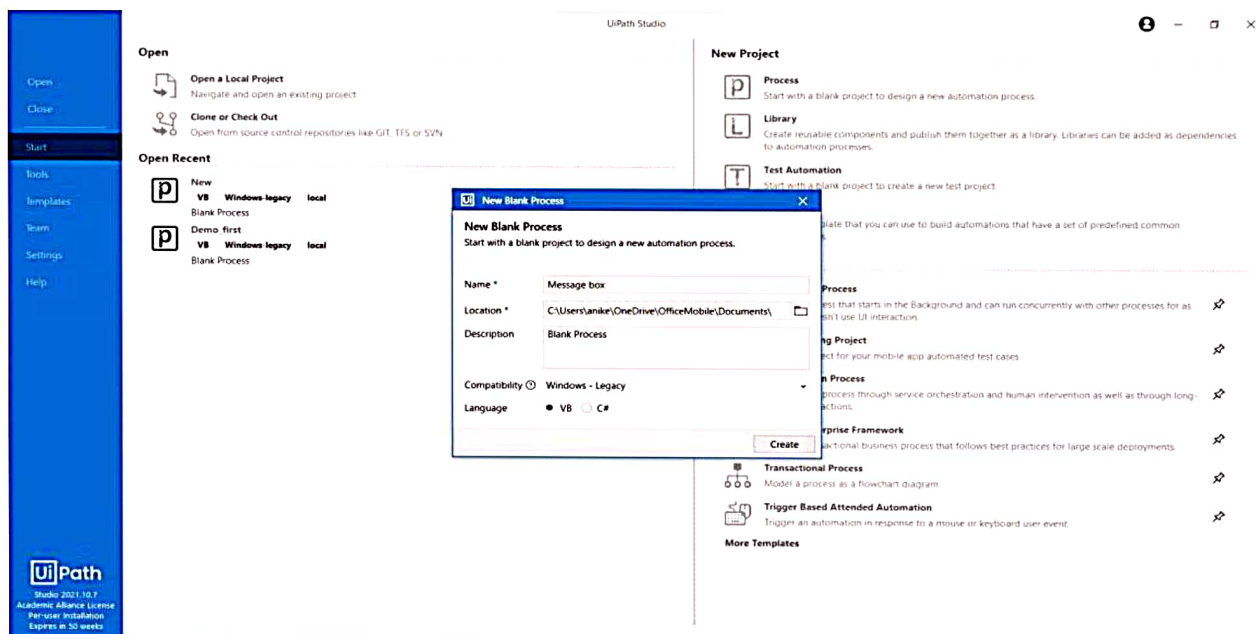
Write Line → Prints a string or the value of a string variable to the **Output** panel. By default, this activity is also included in the **Favorites** group.

Message box → Displays a message box with the specified text and button options.


Firstly click on the process button



create a process



After creating a process go to new and create a sequence and name that sequence .



New Sequence

New Sequence

Create a new sequence workflow

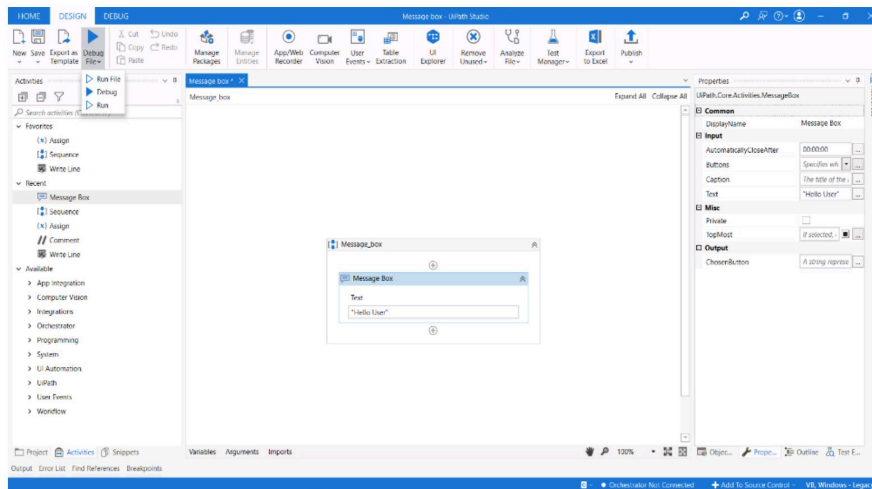
Name *

Location *

Create

1) Message box :

Go to activities and search for message box and drag it to the sequence and then write a message in “ ” and go to ribbon and click on the the arrow under debug file and click run file and a message will be displayed with the specified text and button options.



2) Write line :

Go to activities and search for write line and drag it to the sequence tab and then write a string or the value of a string variable and go to ribbon and click on the the arrow under debug file and click run file and then a string or the value of a string variable will be displayed to the output panel.

