












**Filters**

region	All
division	All
customer	All

**Assignment**

Customer	2020	2021	21 Vs 20	
AQ Electron 4 3600 Desktop Processor	3.0M	19.4M		641.3%
AQ GT 21	0.8M	4.4M		561.1%
AQ Home Allin1	0.7M	5.2M		769.0%
AQ LION x1	0.0M	0.8M		1719.5%
AQ LION x2	0.1M	0.9M		1768.9%
AQ LION x3	0.1M	1.2M		1792.3%
AQ Mx NB	0.0M	1.4M		5723.5%
AQ Pen Drive DRC	0.6M	3.8M		587.7%
AQ Smash 2	0.4M	11.2M		2589.5%
AQ Zion Saga	0.7M	3.6M		528.5%
Grand Total	6.4M	52.0M		808.0%