



Total Claim Cost
101.50M

Base Encounter Cost
116.2

Payer Coverage
₹ 31.10M

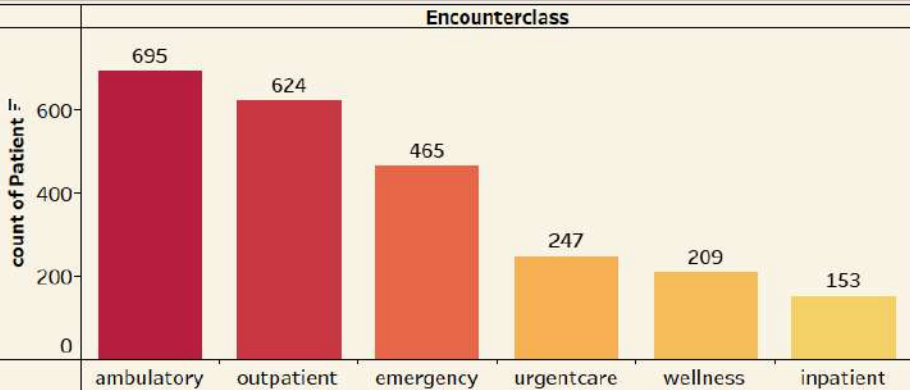
Total encounters
27,891

Encounterclass

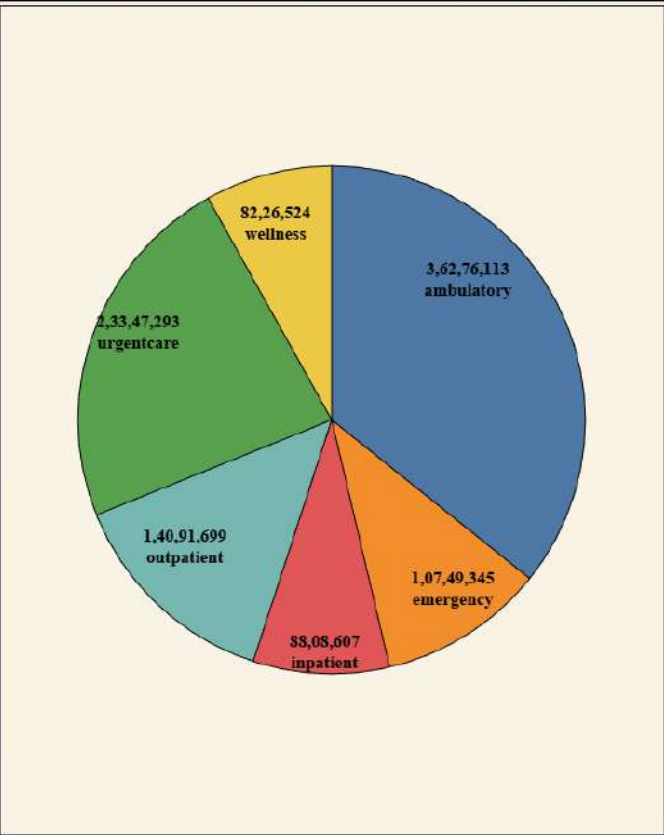
- ☒ (All)
- ☒ ambulatory
- ☒ emergency
- ☒ inpatient
- ☒ outpatient
- ☒ urgentcare

Move to Next Page

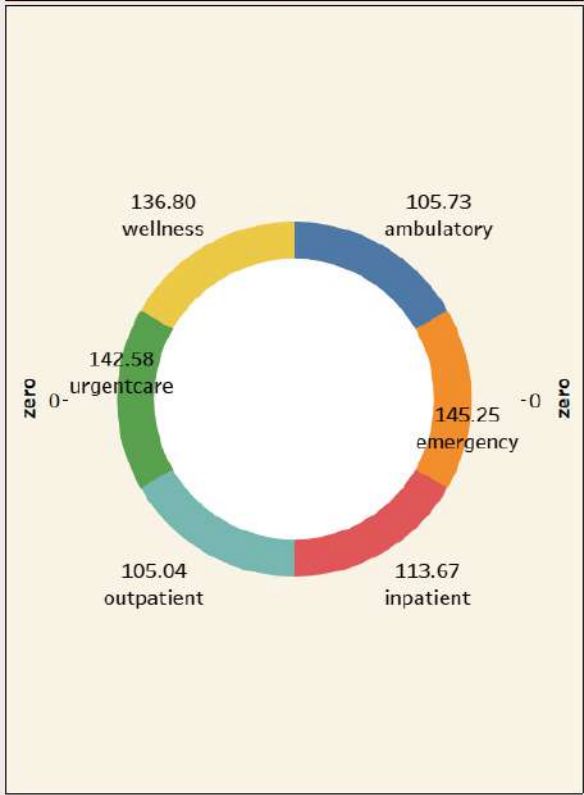
Patients by encounter



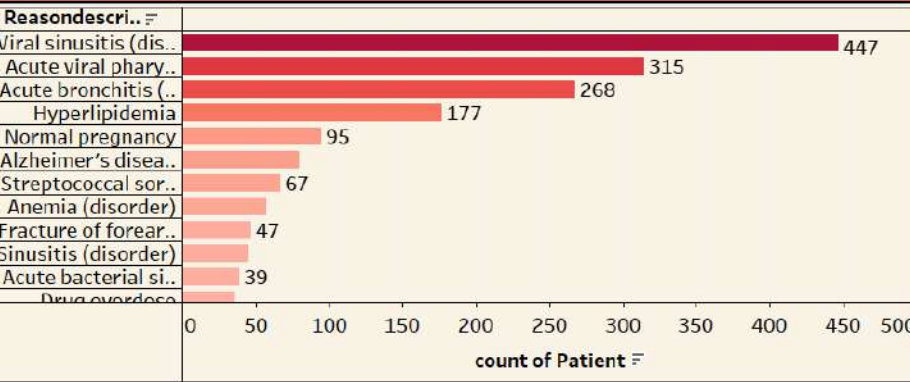
Cost Claim by encounter types



Avg Base Encounter cost by encounter class wise



Patients count by diseases





Total Claim Cost
101.50M

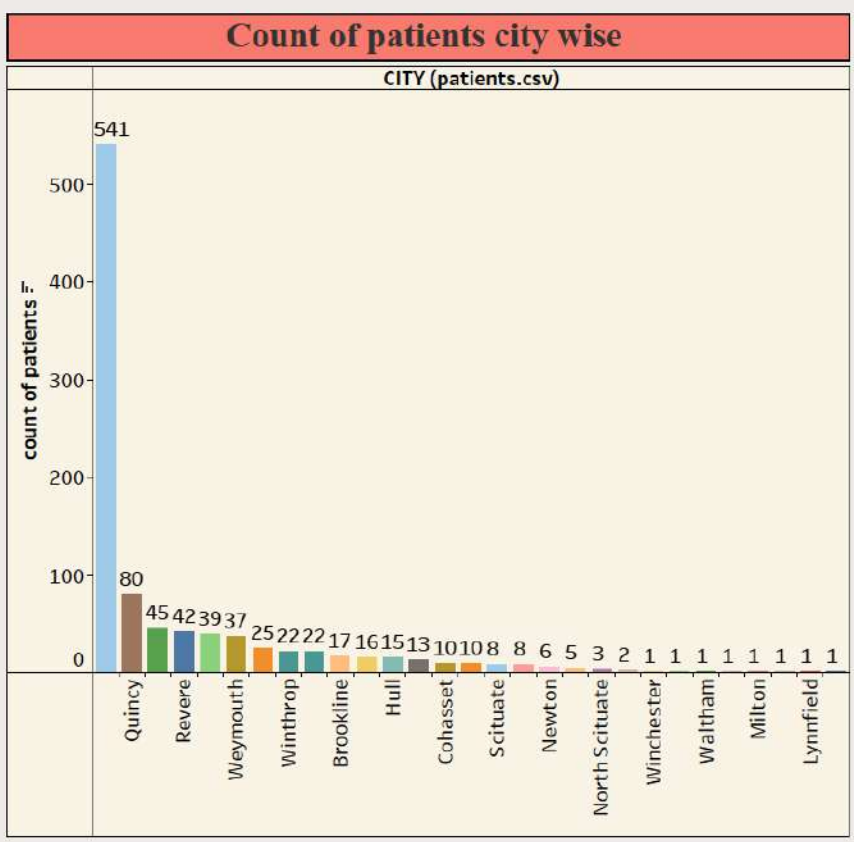
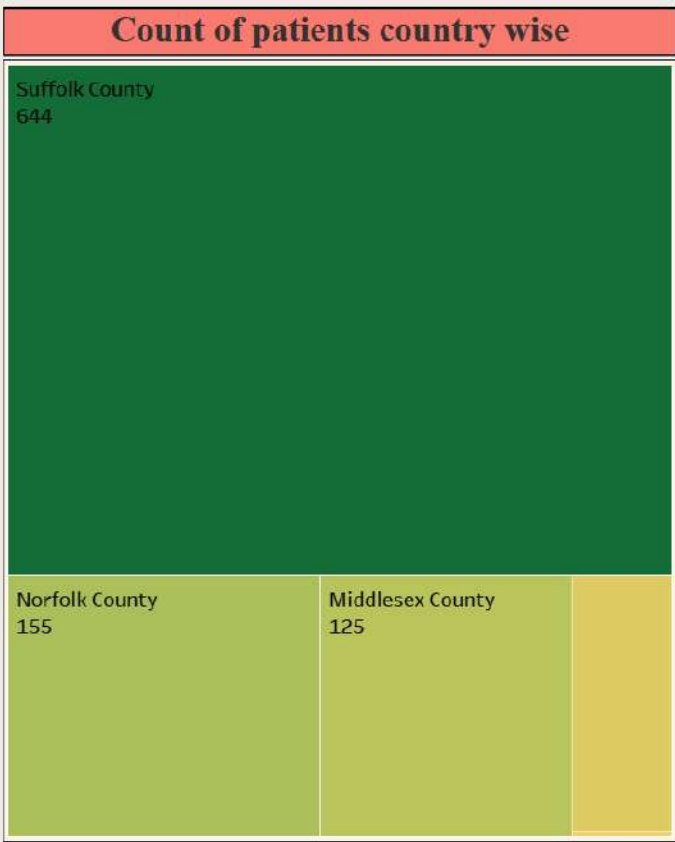
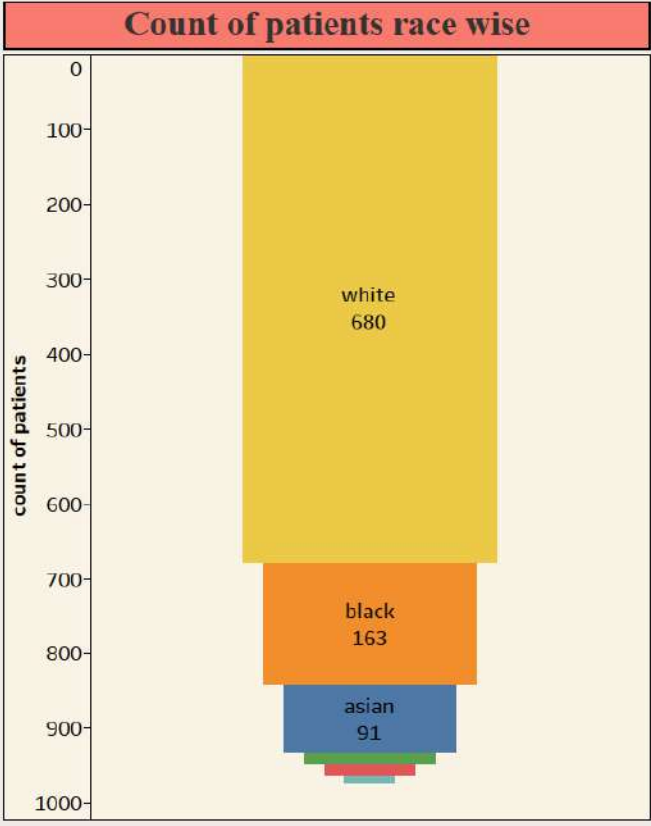
Base Encounter Cost
116.2


Payer Coverage
₹ 31.10M

Total encounters
27,891

- County
- ☒ (All)
 - ☒ Essex County
 - ☒ Middlesex County
 - ☒ Norfolk County
 - ☒ Plymouth County
 - ☒ Suffolk County

[Back Page](#)
[Next Page](#)





MASSACHUSETTS
GENERAL HOSPITAL

Total Claim Cost

101.50M

Total Patients

974

Total Female patients

480

Total Male patients

494

Age category

☒ (All)

☒ 31-40

☒ 41-50

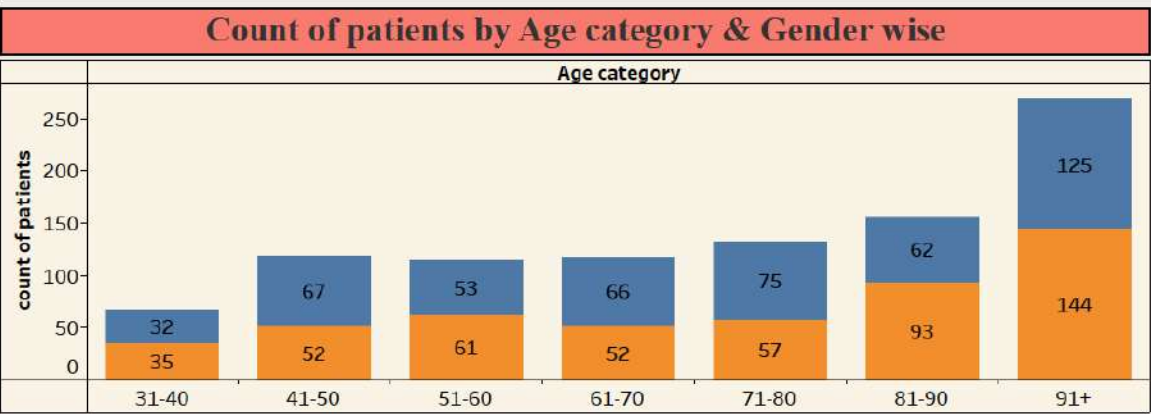
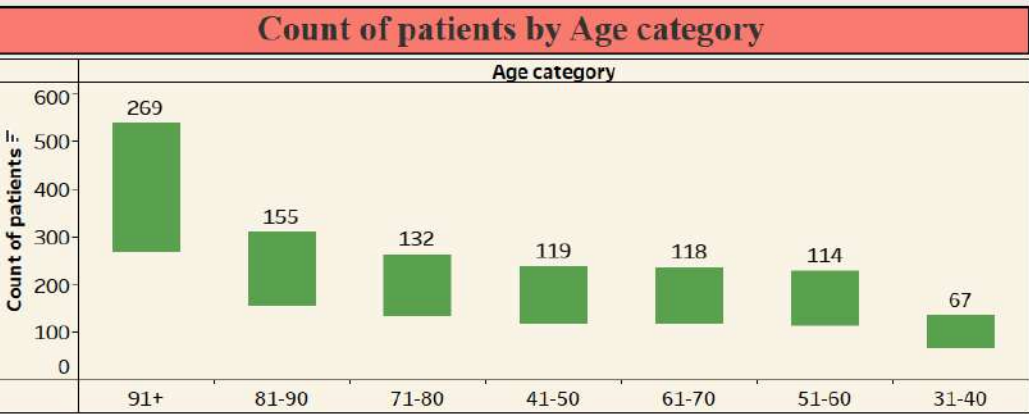
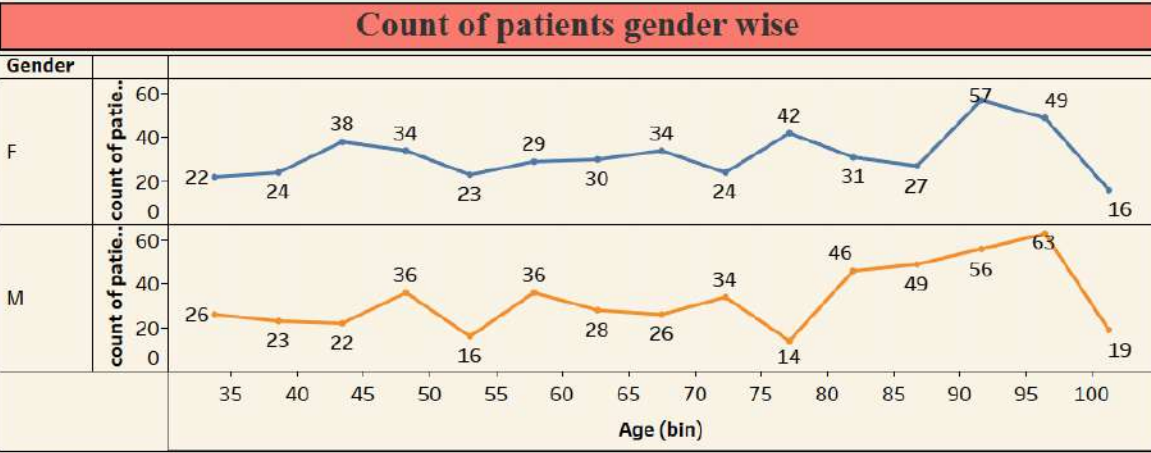
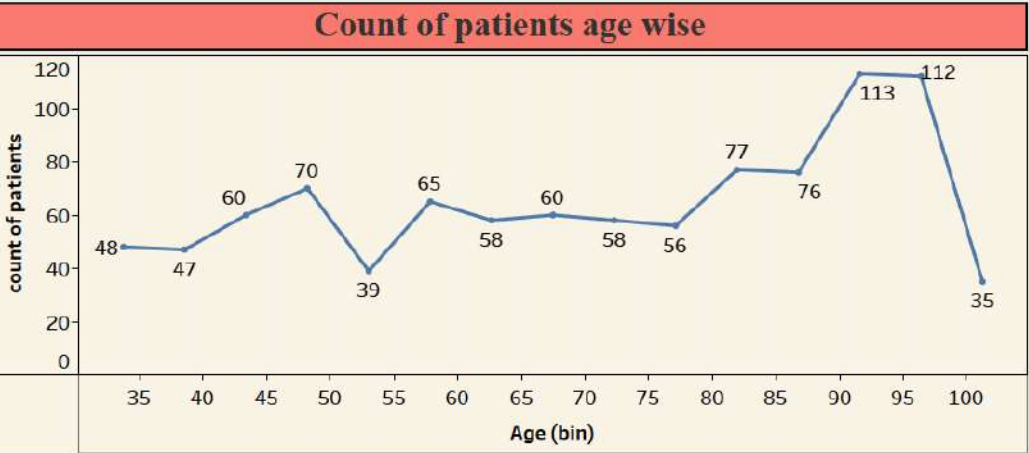
☒ 51-60

☒ 61-70

☒ 71-80

Back Page

Next page





Total Claim Cost
101.50M

Total Patients
974

Total Female patients
480

Total Male patients
494

Gender
<input checked="" type="checkbox"/> (All)
<input checked="" type="checkbox"/> F
<input checked="" type="checkbox"/> M

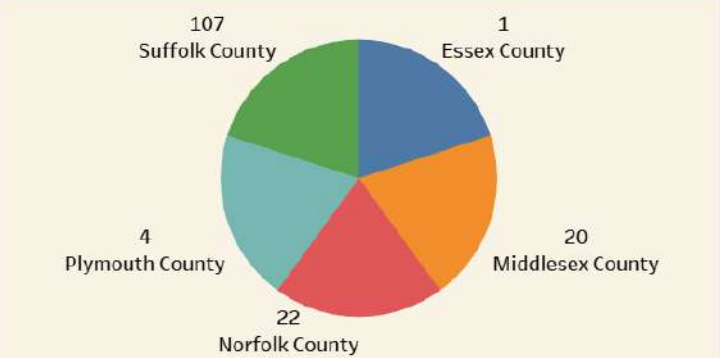
Back Page

Next Page

No. of deceased patients & death ratio

Count of Is Deceased	974.0 154
Death ratio	15.8 154

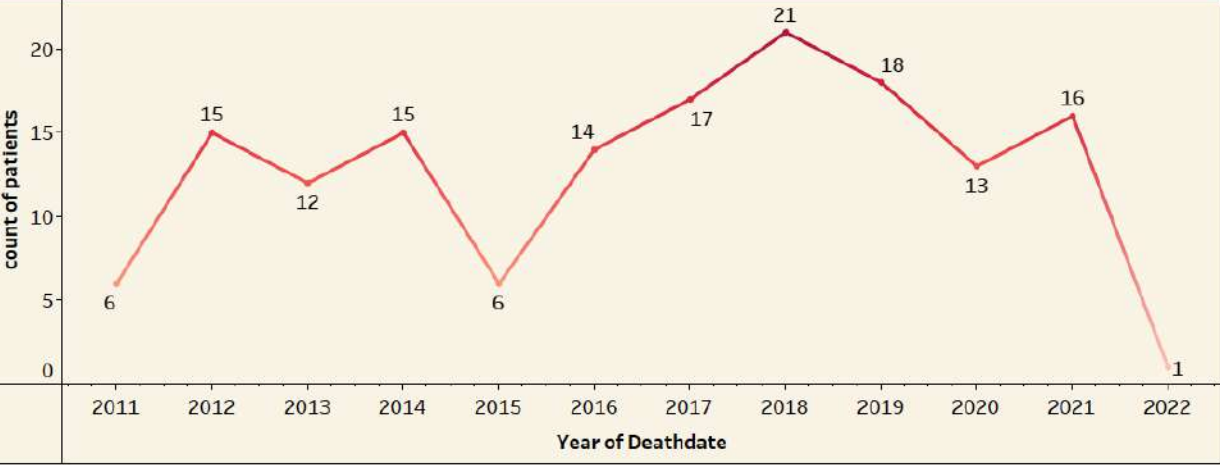
Deceased patients country wise



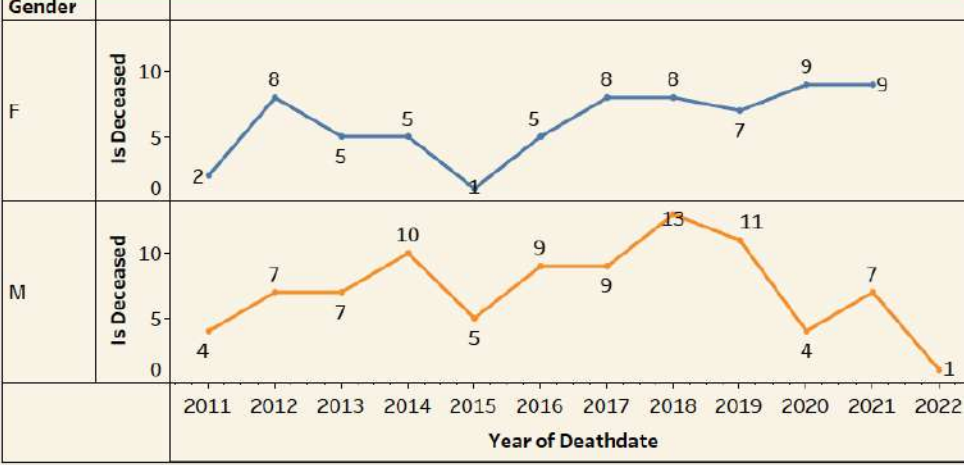
Age category wise death ratio

Gender	Age category						
	41-50	31-40	51-60	61-70	71-80	81-90	91+
F	5.97	0.00	5.66	3.03	10.67	12.90	33.60
M	1.92	2.86	3.28	7.69	12.28	20.43	36.81

Count of deceased patients year wise



Deceased patients gender wise





Total Claim Cost
101.50M

Base Encounter Cost
116.2

Payer Coverage
₹ 31.10M

Total encounters
27,891

DESCRIPTION (procedure..
<input checked="" type="checkbox"/> (All)
<input checked="" type="checkbox"/> Admission to burn ...
<input checked="" type="checkbox"/> Admission to long ...
<input checked="" type="checkbox"/> Admission to ortho...
<input checked="" type="checkbox"/> Admission to trau...
<input checked="" type="checkbox"/> Admit to ICU (proc...

Back Page

Home Page

Procedure Names & Cost	
DESCRIPTION (procedures.csv)	
Electrical cardioversion	3,58,24,002
Auscultation of the fetal heart	56,57,822
Evaluation of uterine fundal height	56,31,281
Combined chemotherapy and radiation therap..	52,37,596
Colonoscopy	50,21,003
Catheter ablation of tissue of heart	34,05,999
Renal dialysis (procedure)	27,57,221
Assessment of health and social care needs (p..	19,80,876
Bone density scan (procedure)	19,01,367
Hospice care (regime/therapy)	17,66,238
Ultrasound scan for fetal viability	16,93,824
Spirometry (procedure)	16,28,688
Depression screening using Patient Health Qu..	15,57,634
Depression screening (procedure)	15,57,634
Cognitive and behavioral therapy (regime/the..	14,12,779
Intramuscular injection	13,25,634
Assessment of substance use (procedure)	12,52,486
Medication Reconciliation (procedure)	11,62,840
Percutaneous mechanical thrombectomy of p..	11,52,998
Assessment using Morse Fall Scale (procedure)	10,43,882
Admit to ICU (procedure)	10,31,302
Assessment of anxiety (procedure)	9,86,128
Suture open wound	9,56,599
Standard pregnancy test	9,55,125
Hemodialysis (procedure)	7,91,088
Screening for drug abuse (procedure)	6,39,604
Subcutaneous immunotherapy	6,39,117
Rectal polypectomy	6,24,125

