

HR Analytics Dashboard

Department

Human Resources

Research &
Development

Sales

1470

Total Employee Count

237

Attrition Count

16.12%

AttritionRate

37

Average of Age

7K

Average Income

7.01

Average Years

Gender Attrition

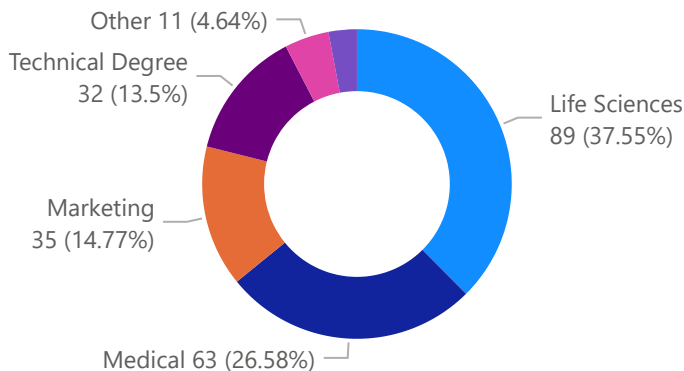
Male

Female

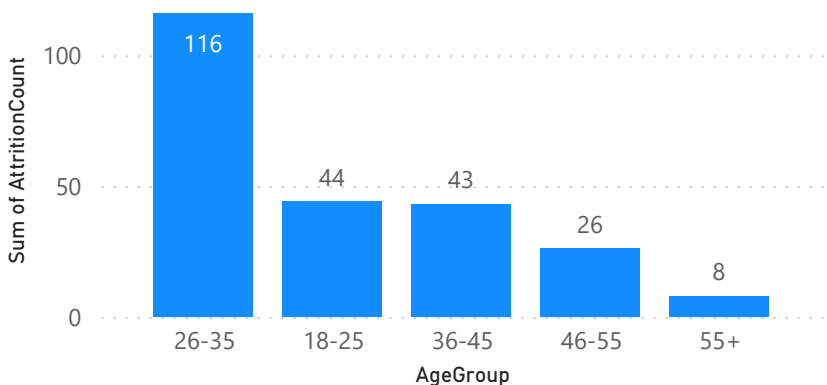
150

87

Attrition by Education Filed

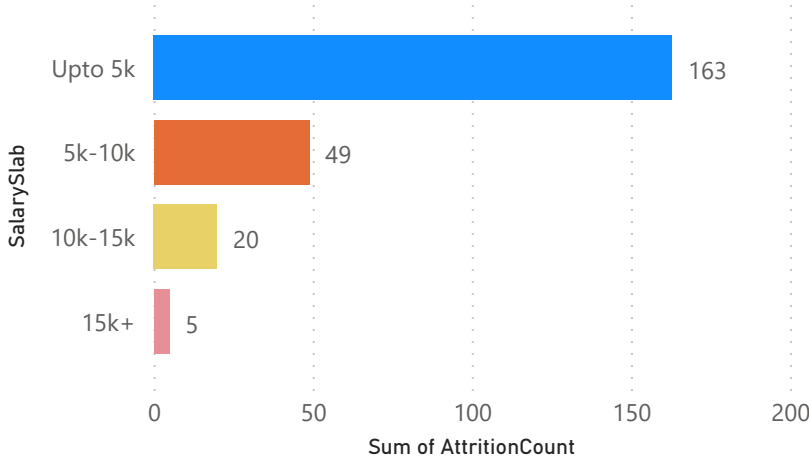


Attrition by Age Group

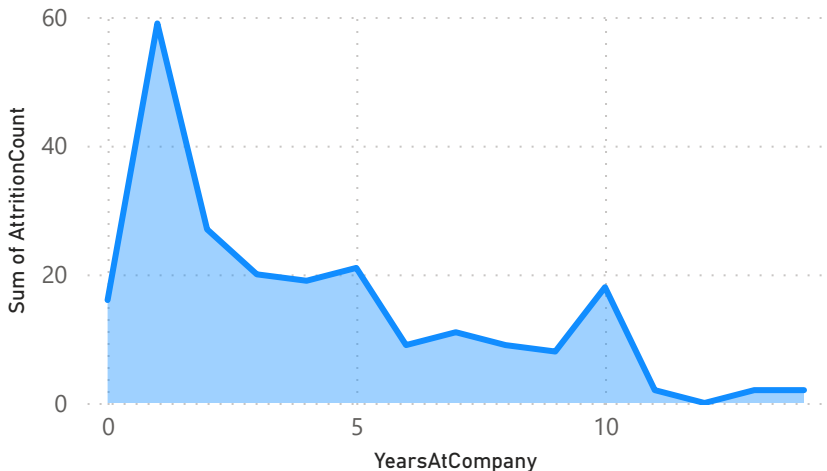


JobRole	1	2	3	4	Total
Healthcare Representative	2	2	1	4	9
Human Resources	5	2	3	2	12
Laboratory Technician	20	8	21	13	62
Manager	1	2	1	1	5
Manufacturing Director	2	2	4	2	10
Research Director	0	1	1	0	2
Research Scientist	13	10	15	9	47
Sales Executive	16	9	18	14	57
Sales Representative	7	10	9	7	33
Total	66	46	73	52	237

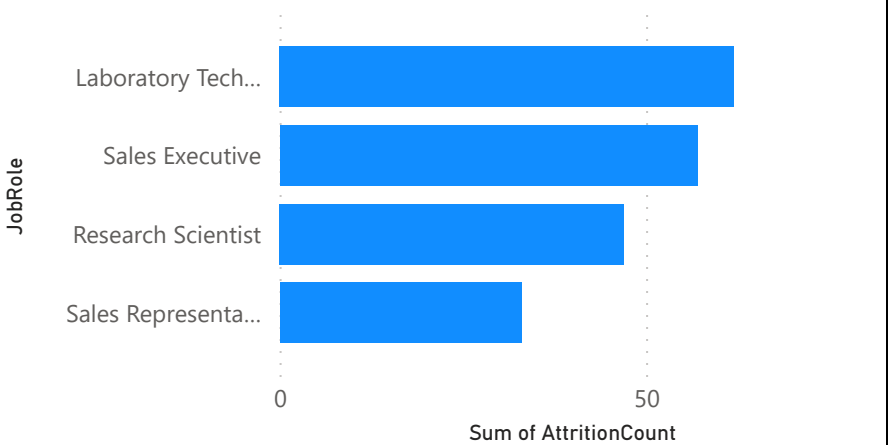
Attrition by Salary Slab



Sum of AttritionCount by YearsAtCompany



Attrition by Job role



Decomposition Chart

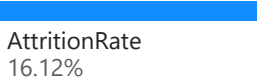
💡 Department ×

Sales

💡 JobRole ×

💡 EducationField ×

💡 SalarySlab ×



Q&A

education field, SalarySlab, Attrition rate Tree map



AttritionRate

16.12%