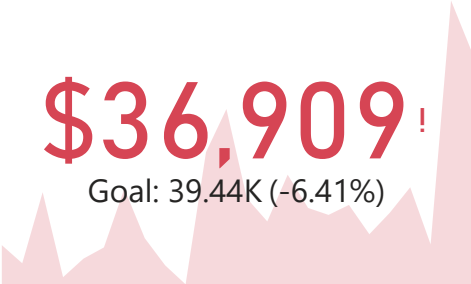




Current Month Transactions



Current Month Profit

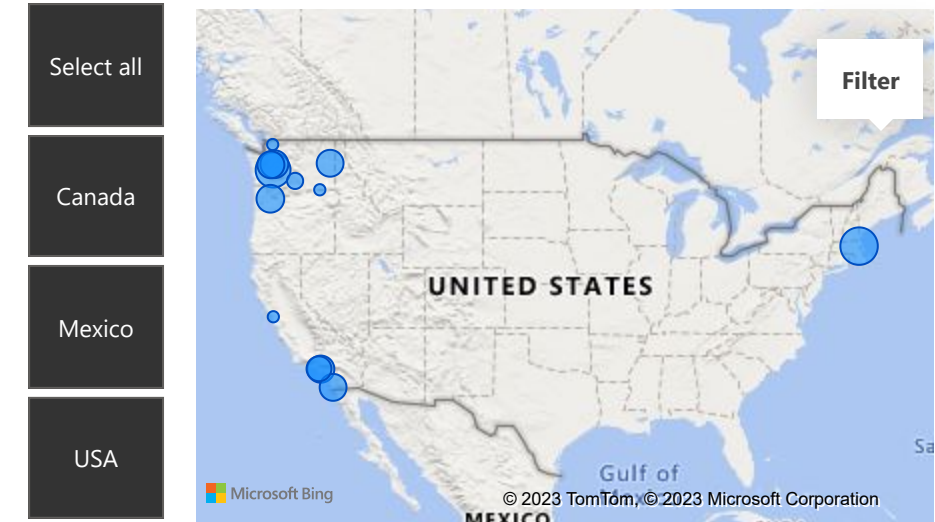


Current Month Returns




product_brand	Total Transactions	Total Profit	Profit margin	Return Rate
Hermanos	5525	\$22,647	58.52%	1.19%
Tell Tale	5224	\$20,111	58.01%	0.99%
Ebony	5104	\$19,620	59.85%	0.85%
Tri-State	4936	\$19,215	58.75%	0.96%
High Top	4750	\$18,699	60.39%	0.90%
Nationeel	4410	\$18,472	60.49%	1.05%
Fast	4185	\$16,600	61.17%	1.04%
Fort West	4163	\$16,025	59.82%	0.88%
Horatio	4050	\$16,763	58.42%	1.34%
Best Choice	3988	\$17,057	60.72%	0.85%
Red Wing	3963	\$16,131	59.35%	1.08%
Big Time	3961	\$16,207	60.32%	0.92%
Sunset	3895	\$13,857	60.49%	1.03%
Carrington	3770	\$14,364	59.65%	0.87%
High Quality	3639	\$16,285	60.01%	1.02%
BBB Best	3567	\$13,030	62.14%	0.90%
Cormorant	3546	\$14,872	61.48%	0.96%
PigTail	3521	\$11,737	60.79%	0.94%
Golden	3461	\$12,918	58.64%	0.82%
Total	112405	\$4,40,116	59.94%	0.98%

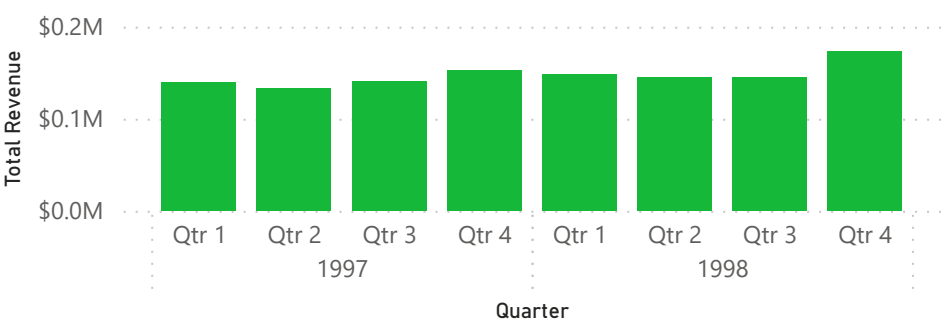
store_count... Total Transactions by store_city



Total Transactions by Country



Total Revenue by Quarter



Revenue vs. Target

